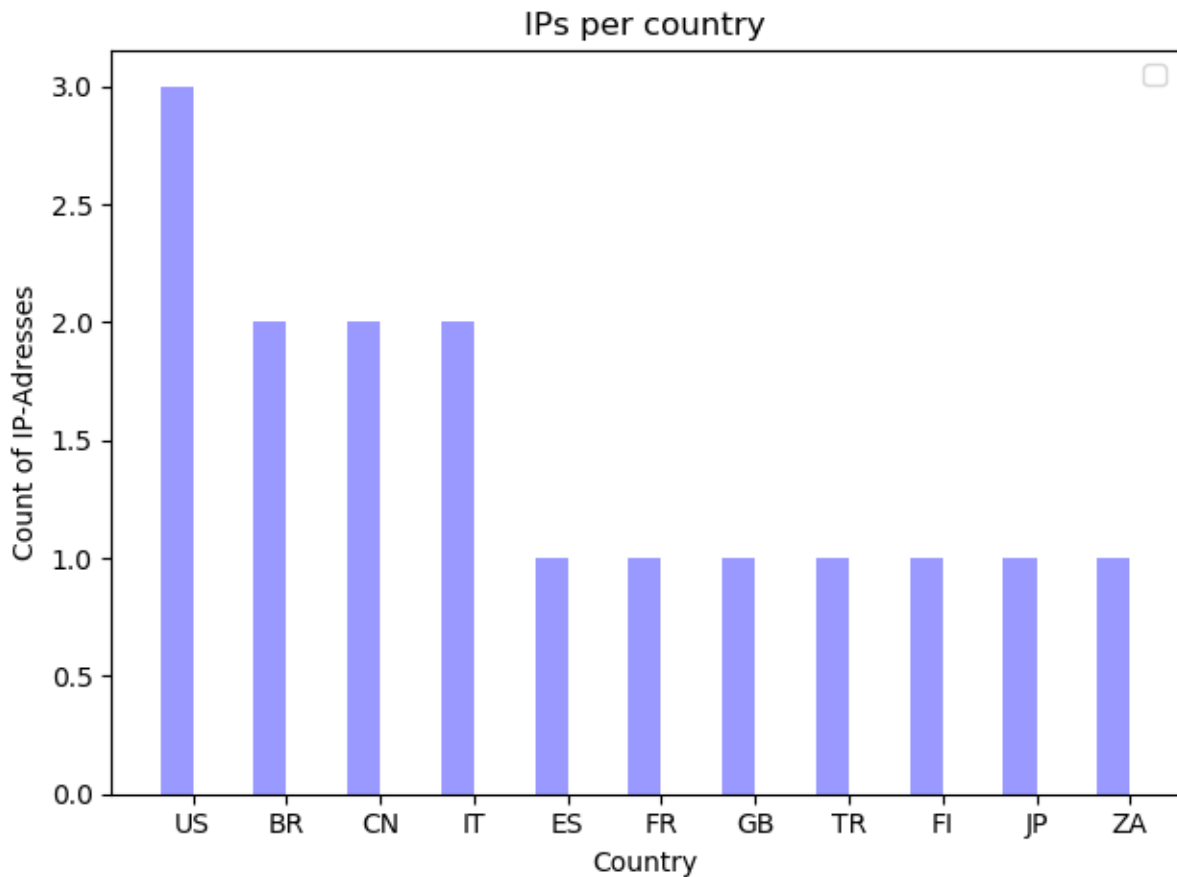


Tue Feb 20 19:01:43 2018

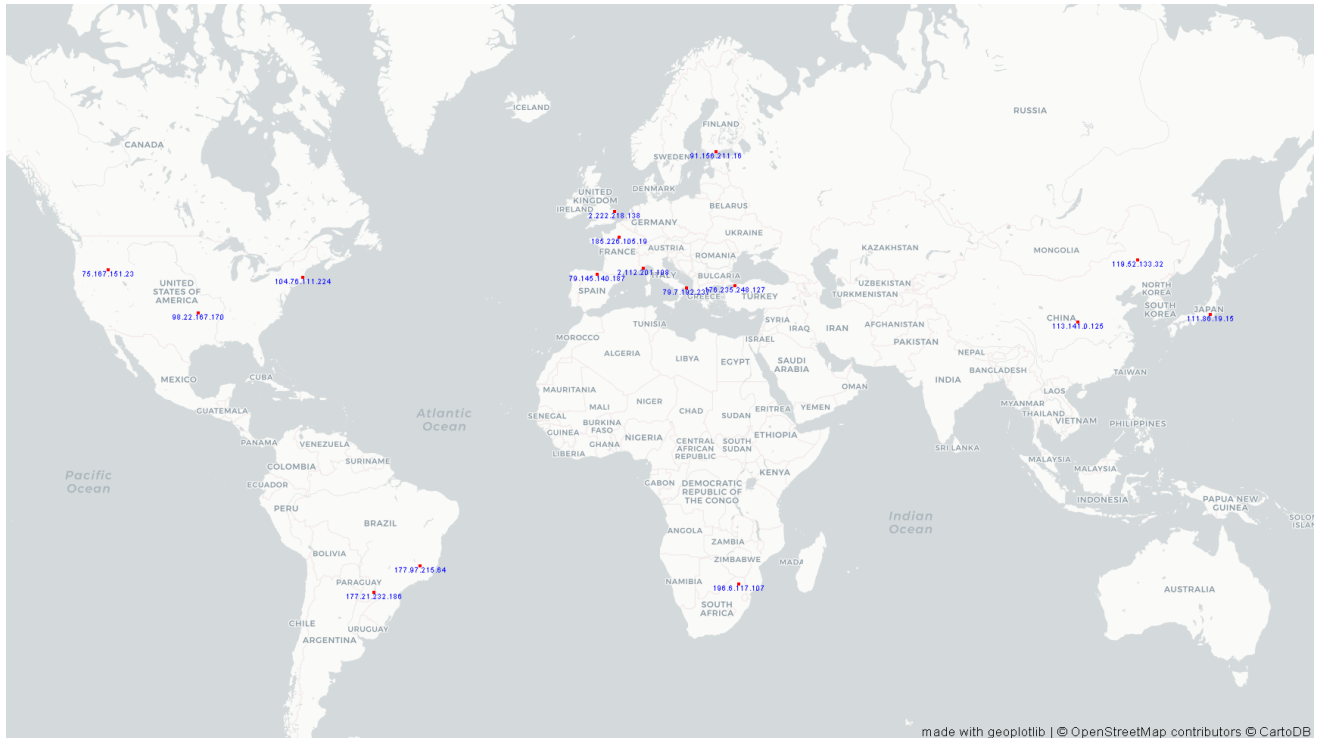
Totally pinged IP-Adresses: 484 Responding
IP-Adresses: 16 Percentage:
3.3057851239669422

The average response time was 131.0

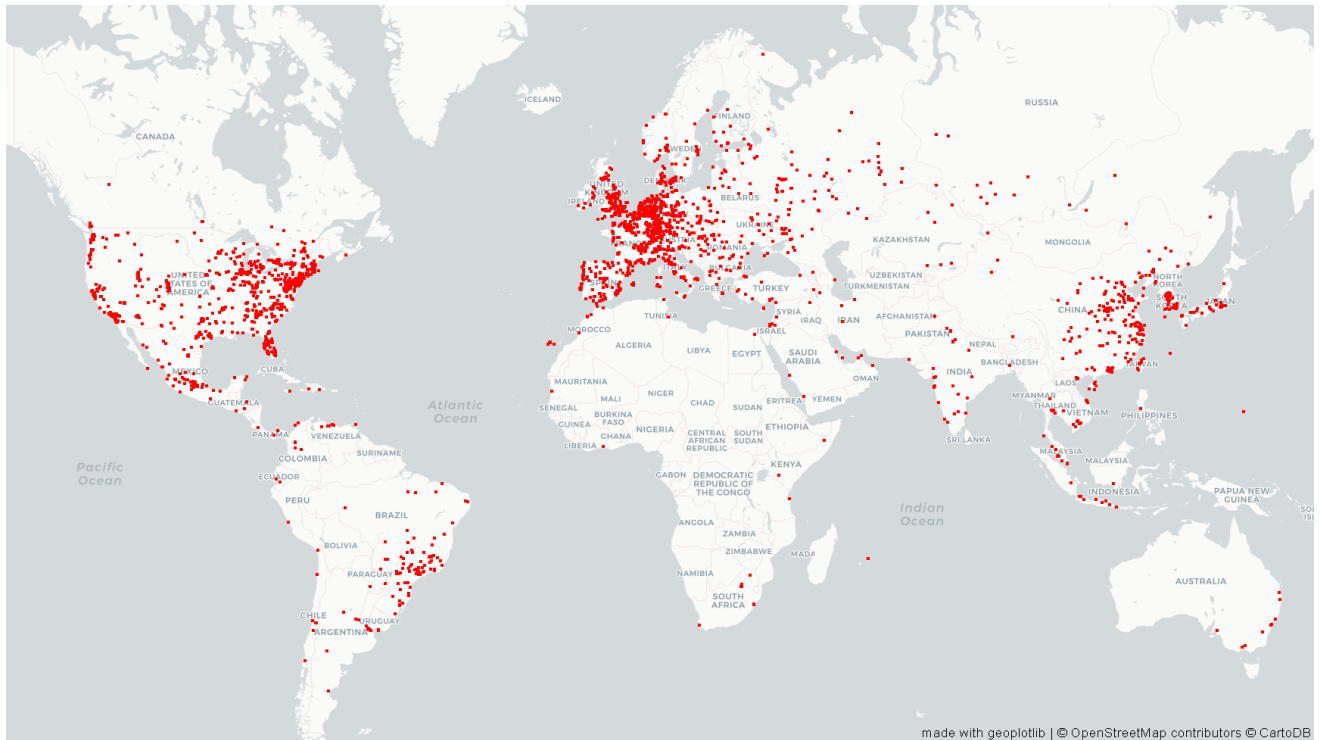
**The dispersal of the responding IPs to the
countries:**



The locations of every IP founded in this result:



The locations of every IP ever founded:



Name	City	Country	IP	Region	ZIP-Code
AS7029 Windstream Communications LLC	Wagoner	United States	98.22.167.170	Oklahoma	74467
AS719 Elisa Oyj	Helsinki	Finland	91.156.211.16	Uusimaa	00410
AS3269 Telecom Italia	San Pietro Vernotico	Italy	79.7.192.237	Apulia	72027
AS3352 Telefonica De Espana	Vitoria-Gasteiz	Spain	79.145.140.187	Basque Country	01005
AS209 Qwest Communications Company, LLC	Boise	United States	75.167.151.23	Idaho	83706
AS5607 Sky UK Limited	Norwich	United Kingdom	2.222.218.138	England	NR3
AS3269 Telecom Italia	Imperia	Italy	2.112.201.108	Liguria	18100
AS36874 Cybersmart	Tzaneen	South Africa	196.6.117.107	Limpopo	0850
AS207046 Grupo Redservicio CA	Paris	France	185.226.105.19	Île-de-France	
AS18881 TELEFÔNICA BRASIL S.A	Belo Horizonte	Brazil	177.97.215.64	Minas Gerais	
AS11835 IPE INFORMATICA LTDA	Foz do Iguaçu	Brazil	177.21.232.186	Parana	
AS34984 Tellcom İletişim Hizmetleri A.Ş.	Kartal	Turkey	176.235.248.127	Istanbul	
AS4837 CHINA UNICOM China169 Backbone	Guangming	China	119.52.133.32	Jilin	
AS4134 No.31,Jin-rong Street	Xi'an	China	113.141.0.125	Shaanxi	
AS2516 KDDI CORPORATION	Shinjuku	Japan	111.86.19.15	Kanagawa	
AS2914 NTT America, Inc.	Cambridge	United States	104.76.111.224	Massachusetts	02142