

# Online Edtech Class Analysis

Quick measure

Country

All

Region

All

City

All

Class\_time

- ☐ Afternoon
- ☐ Evening
- ☐ Morning

Day

- ☐ Friday
- ☐ Monday
- ☐ Saturday

Attended?

All

Teacher Name

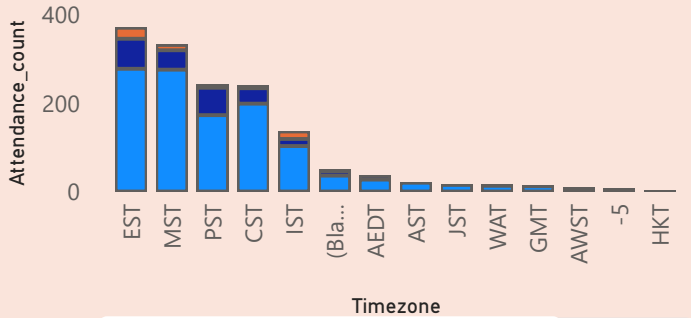
All

Class name

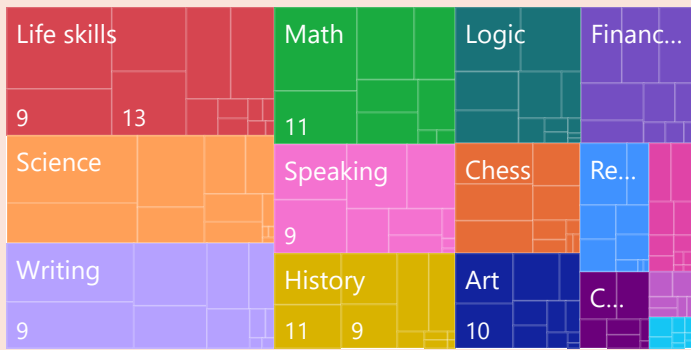
All

Attendance\_count by Timezone and Class\_time

Class\_time ● Afternoon ● Evening ● Morning



Total\_Enrollment by Topics and Age



Teacher and Class performance

Teacher Name	Class name	%_Attendance_rate	Avg Final Score (Attended)
Aaron Potsick	Algebra with Aaron	30.77	8.67
Aaron Potsick	Logic Detective: How to Spot Bad Arguments and Errors in	32.31	5.90
Total		41.28	5.57

Total\_Enrollment

4K

Attendance\_count

1K

%\_Attendance\_rate

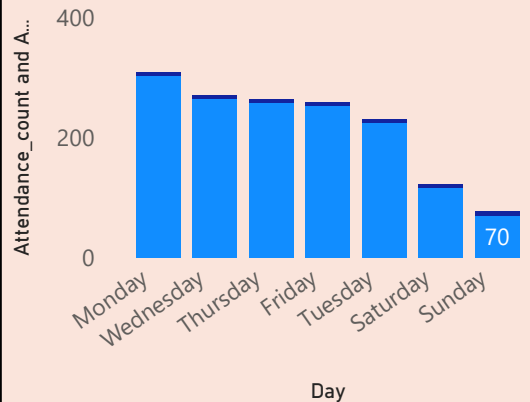
41.28

Avg Final Score...

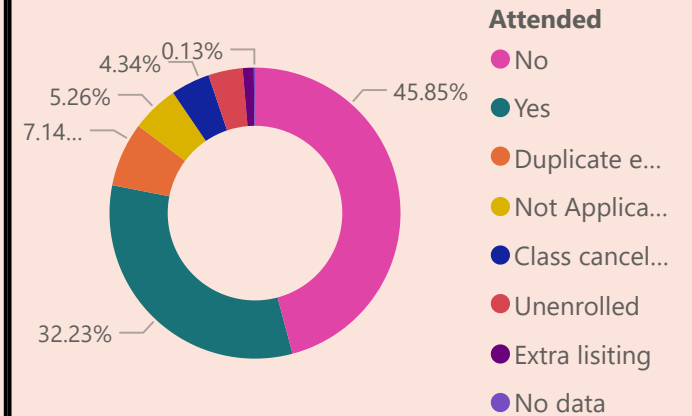
5.57

Attendance\_count and Avg Final Score (Attended) by Day

● Attendance\_count ● Avg Final Score (Attended)



Distribution of Attended? by Attended?



Attendance by Day and time

Start time (in PST)	Friday	Monday	Saturday	Sunday	Thursday	Tuesd
10:00:00			22.73	4.00		
11:00:00	80.77		64.29	30.77	46.15	
11:30:00			47.06			
12:00:00	29.03	35.43	42.86	58.33		
12:30:00	50.00		44.21			
13:00:00	43.88	46.30	37.50	37.33		19.
13:35:00						74.
14:00:00	39.02	38.33	34.00		41.57	42.
14:30:00			47.37		48.84	