

Pizza Sales for Year 2015

21.35K

Total Orders

59

Avg Orders Per Day

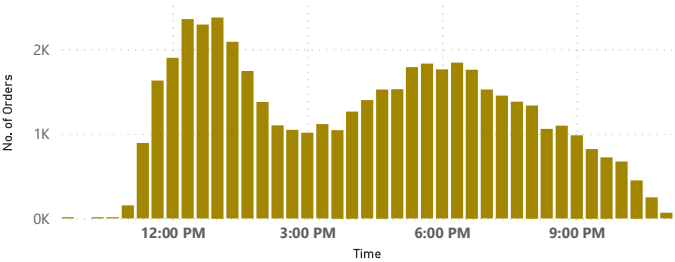
\$38.31

Avg Order Value

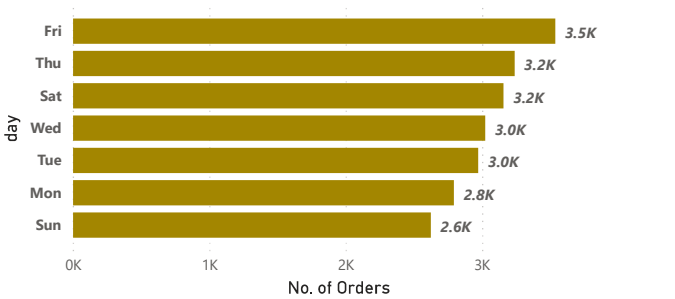
32

Types of Pizzas

Time - # of Orders

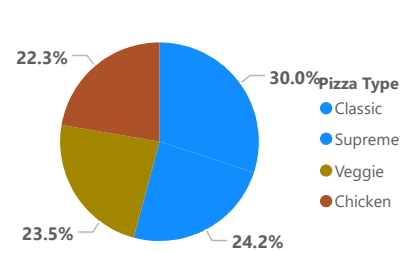


Day vs No. of Orders



Pizza Name	# of Pizza	% in Total Pizza	Amount
The Barbecue Chicken Pizza	2432	4.91%	\$42,700
The Big Meat Pizza	1914	3.86%	\$22,700
The Brie Carre Pizza	490	0.99%	\$11,700
The Calabrese Pizza	937	1.89%	\$15,700
The California Chicken Pizza	2370	4.78%	\$41,700
The Chicken Alfredo Pizza	987	1.99%	\$16,700
The Chicken Pesto Pizza	973	1.96%	\$16,700
The Classic Deluxe Pizza	2453	4.95%	\$38,700
The Five Cheese Pizza	1409	2.84%	\$26,700
The Four Cheese Pizza	1902	3.84%	\$32,700
Total	49574	100.00%	\$817,800

Pizza Type Distribution



Pizza Size Distribution

