

HR Dashboard

Month

Apr 22

May 22

Jun 22

94.05%

9.08%

0.46%

Presence %

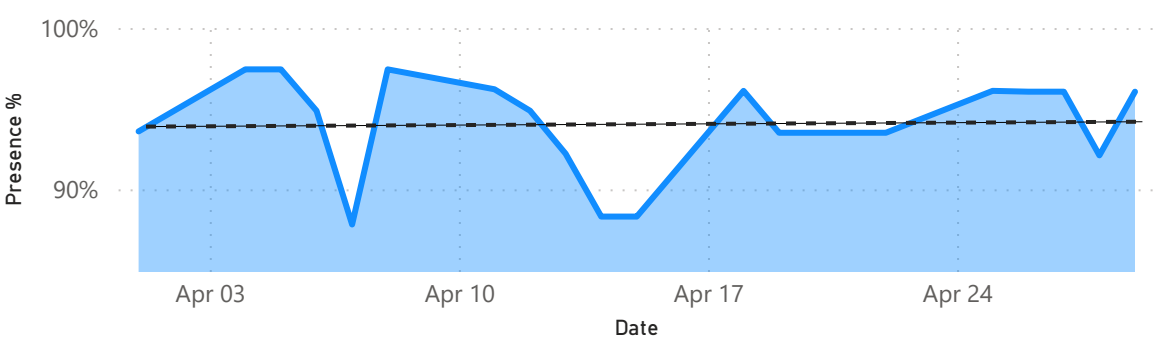
WFH %

SL %

Name	Presence %	WFH %	SL %
Gregory Carr	52.38%	100.00%	0.00%
Bo Cordova	66.67%	21.43%	0.00%
Ana Little	71.43%	0.00%	6.67%
Madelynn Gray	71.43%	6.67%	0.00%
Roman Colon	71.43%	20.00%	0.00%
Jonah Hamilton	80.95%	11.76%	5.88%
Trystan Ortega	80.95%	0.00%	0.00%
Phoenix Brady	85.71%	0.00%	0.00%
Total	94.05%	9.08%	0.46%

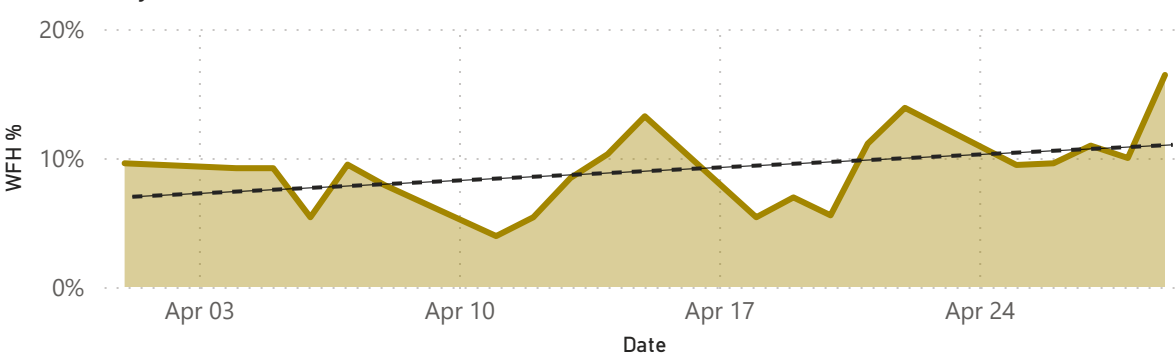
Name	01 Apr 22	02 Apr 22	03 Apr 22	04 Apr 22
Adriel Pace	P	WO	WO	P
Adyson Moyer	P	WO	WO	P
Ana Little	P	WO	WO	P
Andrew Cummings	P	WO	WO	P
Total	HML	WO	WO	HPL

Presence % by Date



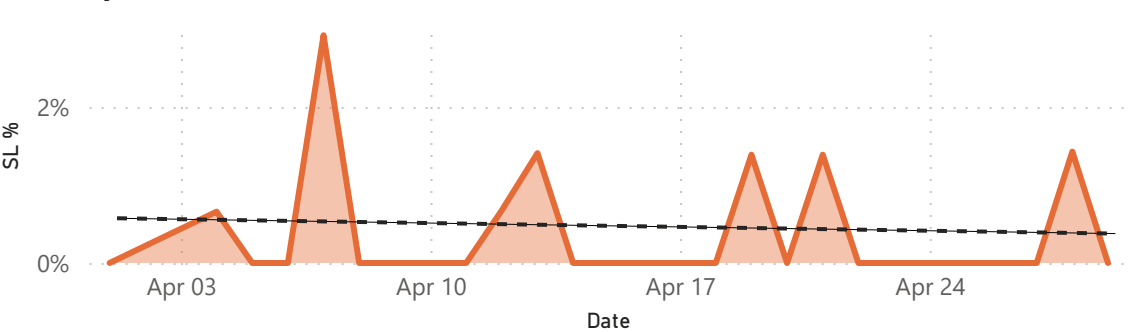
Day of Week	Presence %
Mon	96.46%
Tue	95.47%
Wed	94.16%
Fri	93.78%
Thu	90.42%
Total	94.05%

WFH % by Date



Day of Week	WFH %
Fri	12.15%
Thu	10.23%
Tue	7.80%
Wed	7.59%
Mon	7.00%
Total	9.08%

SL % by Date



Day of Week	SL %
Thu	1.44%
Tue	0.51%
Wed	0.34%
Mon	0.17%
Fri	0.00%
Total	0.46%