


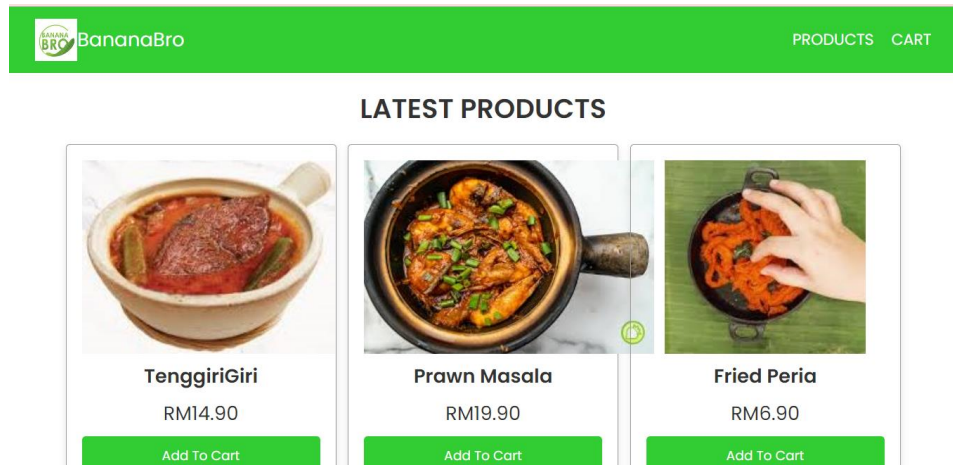
USER MANUAL



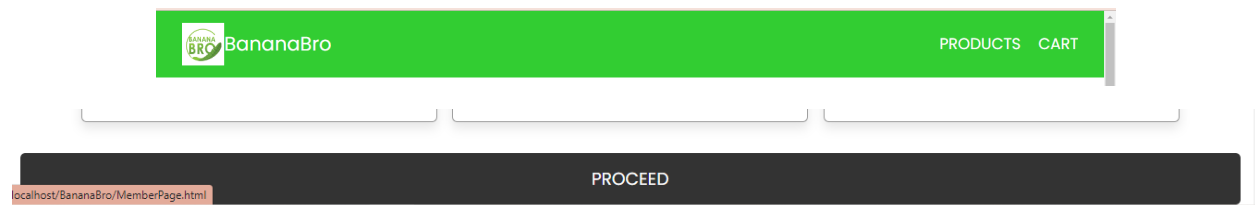
1) When you open the website, you can choose either you are an admin or a user. Please click USER if you are a user.




2) Next, it will appear the website page. You can select the options you want in the navigation bar such as contact, description, menu and order. You can click the GRAB YOURS NOW button to make an order.



3) When you click the GRAB YOURS NOW button, it will go to the product page. Users can place an order by clicking the Add to cart button.



4) Users can click the CART or PROCEED button to go to the next page.



5) Before going to the cart page, users can choose whether they want to become a member or not.



Are You A Member?
If Yes Please Fill In


Member Name:

Password:

[Login](#) [Reset](#)

SIGN UP NOW TO GET DISCOUNT! [Sign Up](#)

6) If the user clicks the Yes button, the user must fill in the details and then click the login button.

 **BananaBro**

PRODUCTS CART

COMPLETE YOUR ORDER

Prawn Masala(3)

Total : RM60

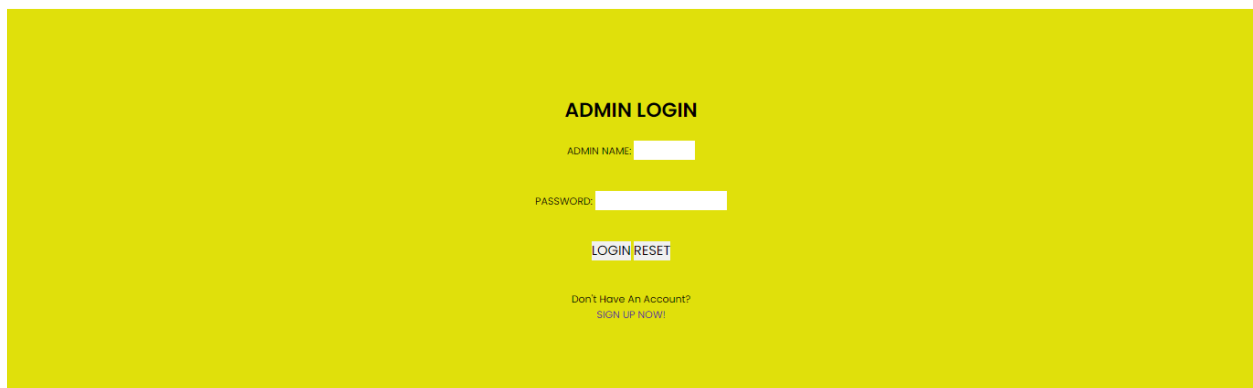
Your Name	Your Number
<input type="text" value="enter your name"/>	<input type="text" value="enter your number"/>
Your Address	Your Email
<input type="text" value="enter your address"/>	<input type="text" value="enter your email."/>

7) Users can proceed by filling out the form.

ADMIN MANUAL



1) When you open the website, you can choose either you are an admin or a user. Please click ADMIN if you are an admin.



2) Next, Admin must login first to go to the next page.



3)Admin can choose what they want to see.

LIST OF ADMIN

ID	NAME	PHONE NO.	EMAIL
1	kalisha	016-4210655	kalisha5@gmail.com
2	kalisha	016-4210655	kalisha5@gmail.com
3	Aisyah	016-4210655	aisyah@gmail.com
4	suhaila	016-4210655	suhaila1@gmail.com
5	aminah	016-4210655	iss hafnuhai@gmail.com

DONE

4)If admin click button list admin, admin can see the list of admin and click button done if admin want to go back at the admin page.



List of Buyer

ID	NAME	PHONE NO.	ADDRESS	EMAIL	TOTAL PRODUCTS	TOTAL PRICE
----	------	-----------	---------	-------	----------------	-------------

5) If admin clicks button list member, admin can see the list of buyer and click button done if admin wants to go back to the admin page.

ADD A NEW PRODUCT

 No file chosen

6) If admin clicks button update product, admin can add a new or update the products.

List of Member

ID	NAME	PHONE NO.	UPDATE	DELETE
2	aina yasm	016-4210659	Update	Delete
3	Skylar cukcam	016-4210650	Update	Delete
4	alang	016-6317716	Update	Delete
6	haidar	016-4210650	Update	Delete
7	aiman	016-4210650	Update	Delete
8	Syazana	016-4210650	Update	Delete
9	Skylar	016-5217399	Update	Delete
10	Aisyah	016-4210655	Update	Delete

DONE

7) If admin click button list member, admin can see the list of member,update and delete the details.Admin can click button done if admin want to go back at the admin page.

Search Member Record

Member Name:

search

8) If admin click button search member, admin can see the list of admin and click button done if admin want to go back at the admin page.