



Revenue Trends & Growth

Month Name

All

Category

All

Product Name

All

\$2,926,280

Revenue

▲ 16.5% vs. previous month

\$3,829

Orders

▲ 13.8% vs. previous month

14,684

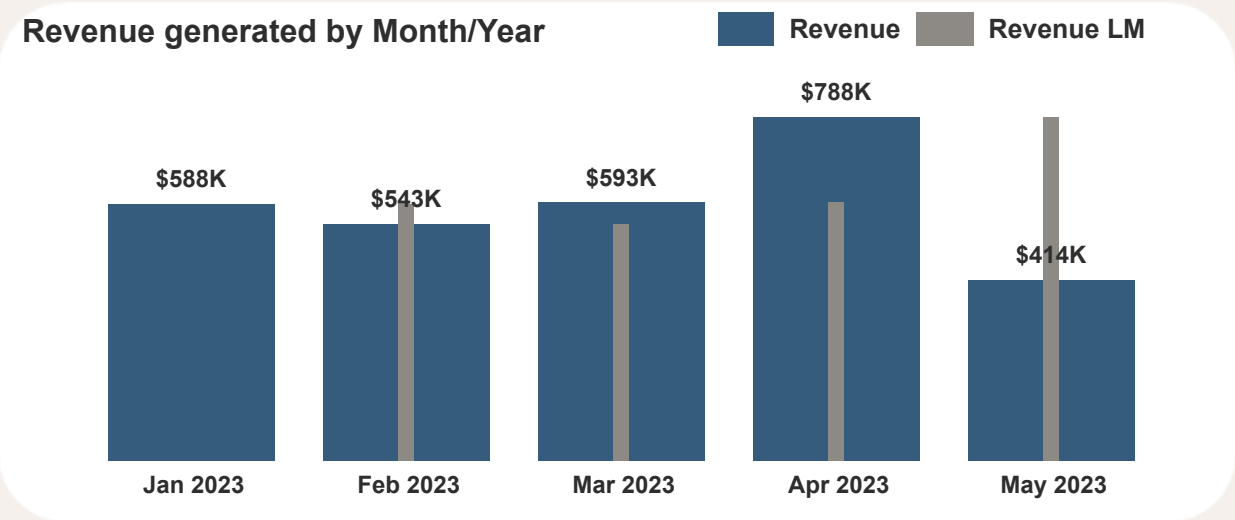
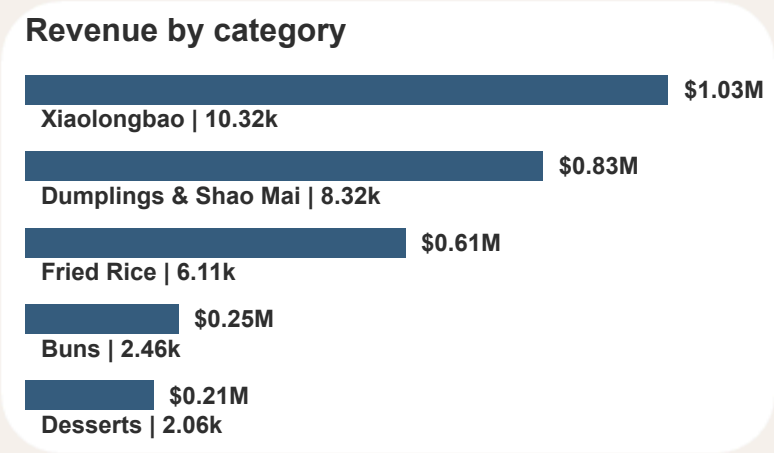
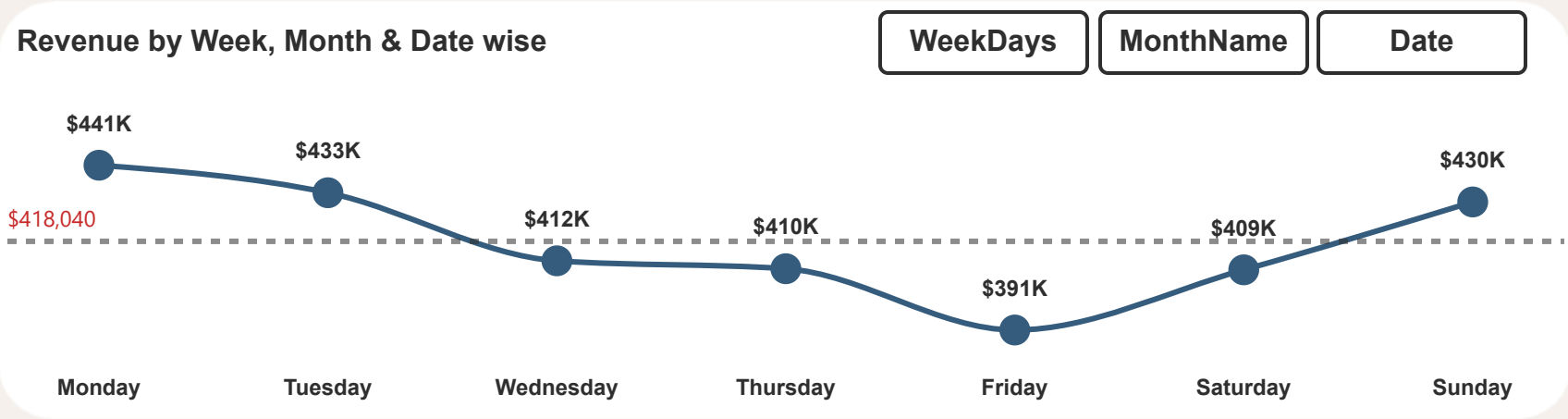
Items Sold

▲ 16.2% vs. previous month

764.24

AOV

▲ 2.4% vs. previous month



Products Analysis by Revenue

Products	Revenue	Revenue MoM %
Steamed Shrimp and Pork Dumplings	\$226,530	15.2%
Steamed Fish Dumplings	\$207,500	13.2%
Steamed Vegetarian Mushroom Dumplings	\$207,500	17.4%
Shrimp Fried Rice	\$199,920	17.7%
Steamed Vegetable and Ground Pork Dumplings	\$190,080	16.6%
Vegetarian Mushroom Buns	\$88,000	15.9%
Steamed Red Bean Rice Cake with Walnuts	\$84,500	15.6%
Vegetable and Ground Pork Buns	\$80,910	14.2%
Steamed Red Bean Rice Cake	\$68,700	15.8%



Menu & Order Insights

Month Name

All

Category

All

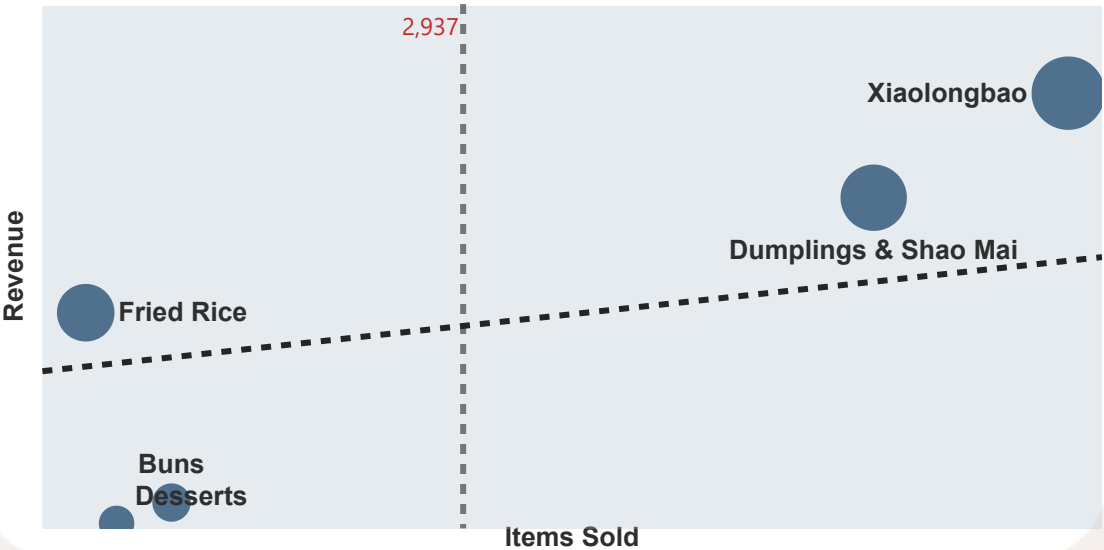
Product Name

All

↺

↻

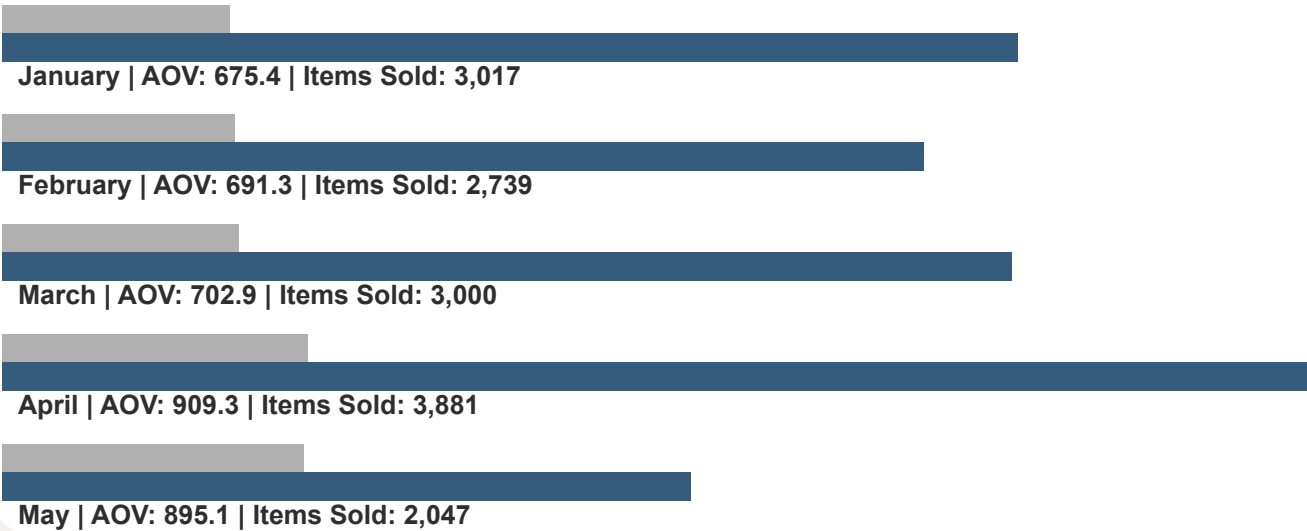
Product Popularity vs Revenue by Category



Bottom Products by Items Sold

Product	Buns	Desserts	Dumplings & Shao Mai	Fried Rice	Xiaolongbao
Chicken Xiaolongbao					865
Crab Roe and Pork Xiaolongbao					896
Green Squash and Shrimp Xiaolongbao					876
Pork Buns	855				
Pork Xiaolongbao					928
Shredded Pork Fried Rice				858	
Shrimp and Shredded Pork Fried Rice				854	
Shrimp Fried Rice				833	
Steamed Chinese Style Layer Cake		836			
Steamed Fish Dumplings			830		
Steamed Red Bean Rice Cake with Walnuts		845			

AOV & Items Sold by Month



Orders Qty by Buckets

