

This report summarizes the heart attack risk analysis across various demographics and factors.

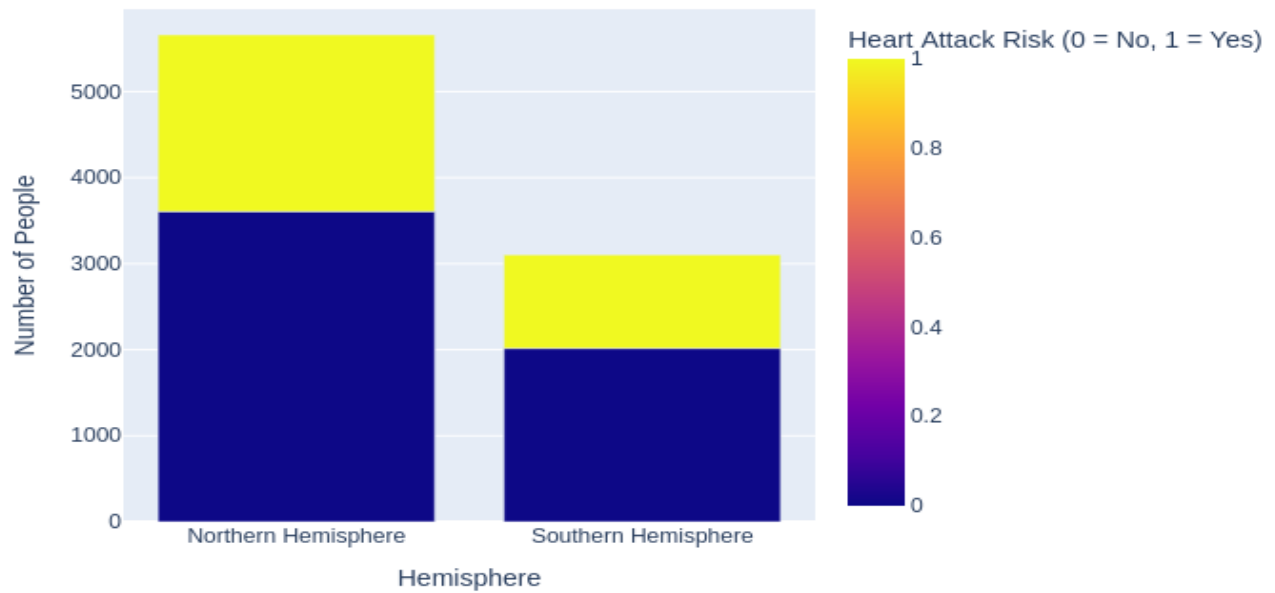
The following are the detailed insights drawn after the analysis:

1. Cholesterol, Systolic Blood Pressure, and BMI are all higher in individuals with heart attack risk, particularly in females.
2. Variables like cholesterol, systolic, and diastolic blood pressure clearly correlate with heart attack risk. Heart attack risk is spread across ages, with slight peaks in younger (<30) and older (60+) age groups. This suggests that heart attack risk is not exclusively linked to middle or old age but also significantly present in younger populations, which might indicate genetic predispositions, lifestyle factors, or early onset of chronic conditions.

There's a noticeable difference in heart attack risk distribution between hemispheres, with the Northern Hemisphere showing a higher incidence. Continents like North America and Africa were at the highest risk. Countries like South Korea, Nigeria and United States had the most cases of heart attack. This could be indicative of varying health policies, lifestyle differences, or environmental factors between the hemispheres affecting heart health.
3. Income differences are negligible in males but slightly higher in females with heart attack risk, suggesting other socioeconomic factors might play a role in females.
4. Physical Activity, Sedentary Hours, and Sleep Hours show very minor differences between those with and without heart attack risk, indicating these lifestyle factors alone may not be significant determinants of heart attack risk.
5. Higher-income does not appear to be strongly associated with heart attack risk in males. However, females with higher incomes seem to have a slightly higher risk.
6. There is a slight reduction in sedentary behavior among those with heart attack risk, but the difference is very minimal, suggesting that sedentary hours alone may not be a significant differentiator for heart attack risk.
7. There is a minimal difference in physical activity levels between those with and without heart attack risk. While physical activity is important, the small difference suggests other factors may be playing a larger role.
8. A slight decrease in sleep hours is associated with heart attack risk, but the difference is very small, indicating that other lifestyle factors might be more influential.
9. Cholesterol levels are slightly higher in both males and females with heart attack risk, suggesting that cholesterol is a relevant factor in heart attack risk.
10. Variables like cholesterol, systolic, and diastolic blood pressure show clear associations with heart attack risk. The presence of skewness and kurtosis in these variables (close to zero and negative values, respectively) suggests that while the distribution is mostly symmetric, there are fewer extreme values than expected in a normal distribution. This implies that even individuals who do not fall into the extremely high categories of these risk factors could still be at significant risk.

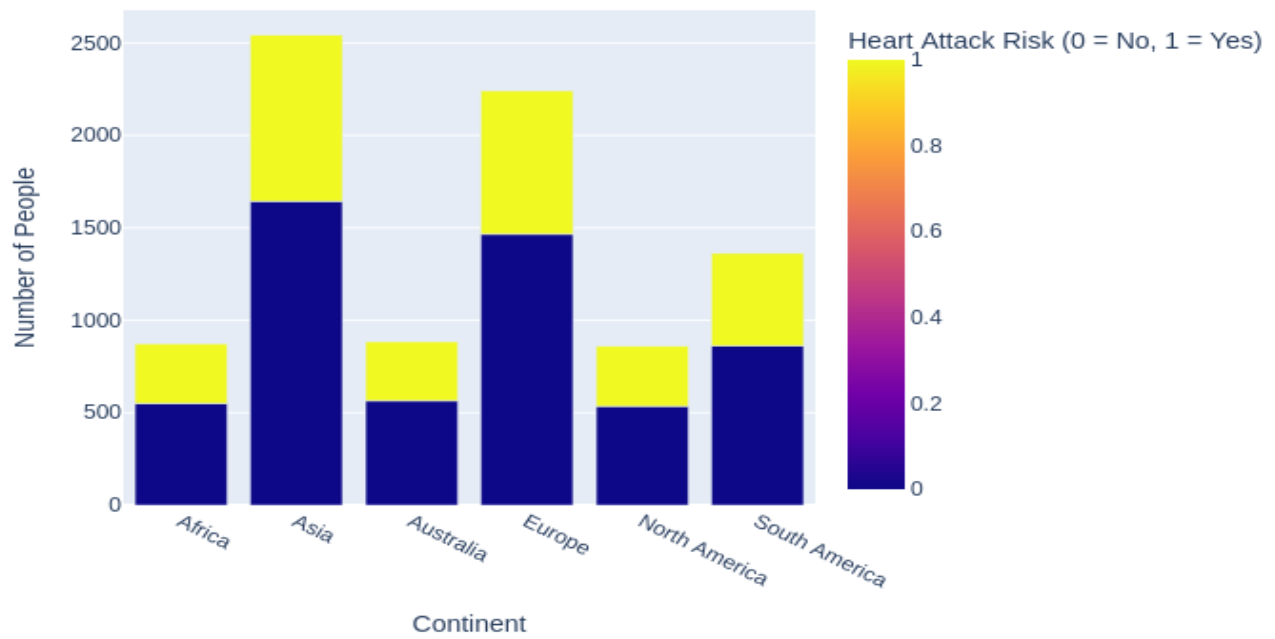
The chart below shows the heart attack risk distribution by hemisphere.

Heart Attack Risk by Hemisphere



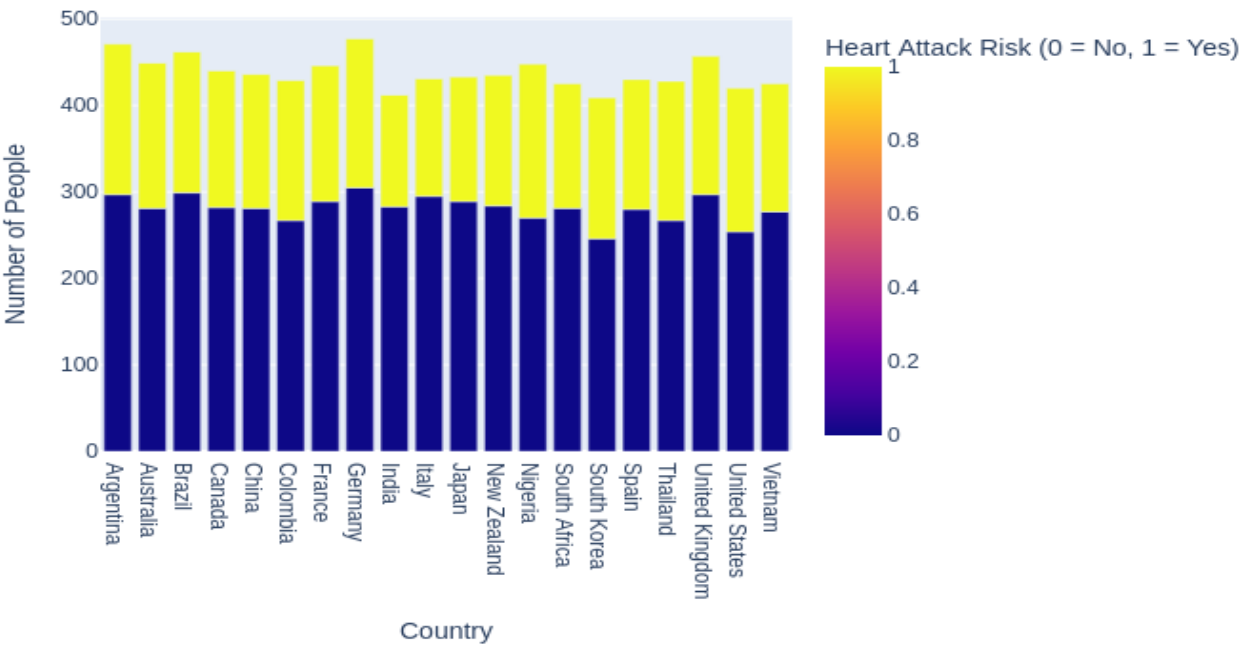
The chart below shows the heart attack risk distribution by continent.

Heart Attack Risk by Continent



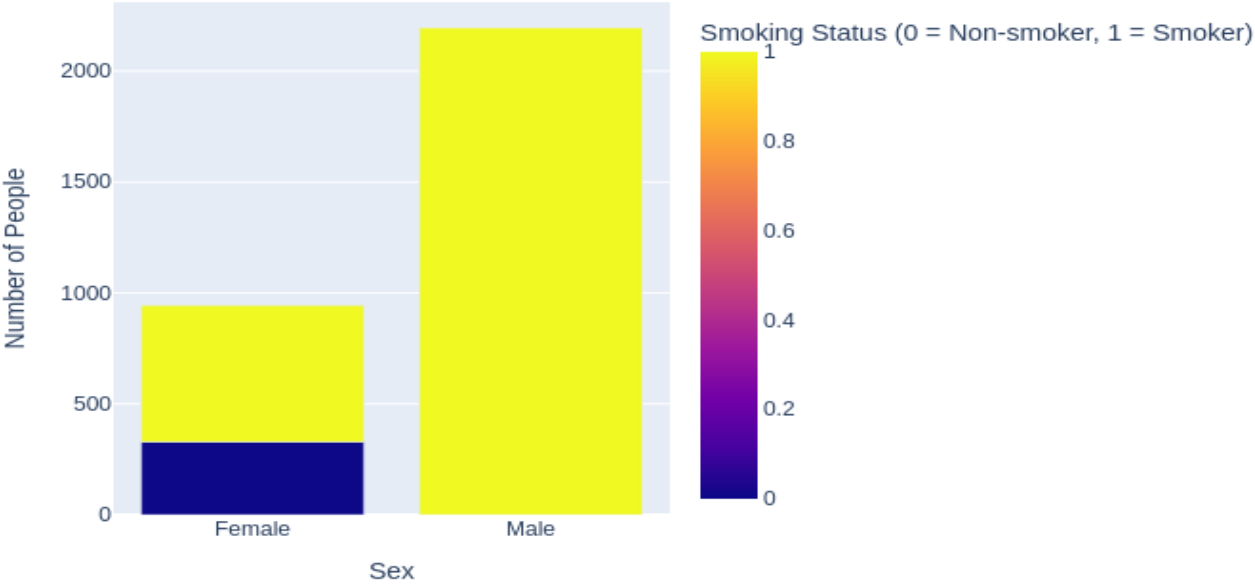
The chart below shows the heart attack risk distribution by country.

Heart Attack Risk by Country



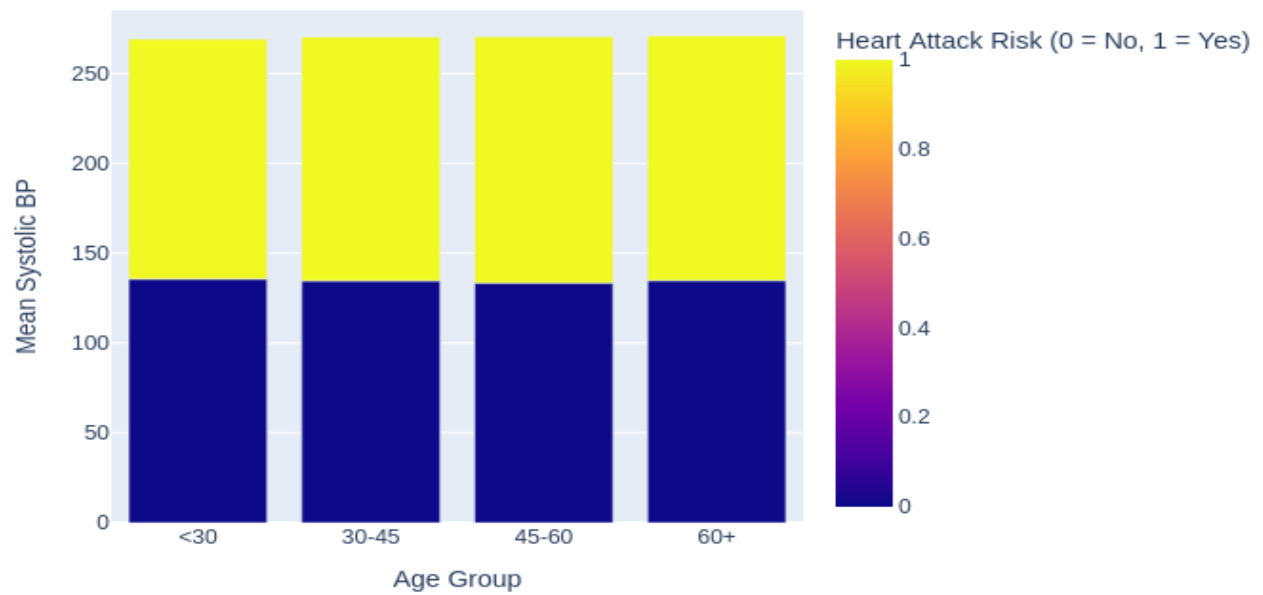
This chart shows heart attack risk distribution by smoking status and gender.

Heart Attack Risk by Smoking Status and Gender



The next charts show average systolic and diastolic blood pressure by age group and heart attack risk.

Systolic Blood Pressure by Age Group and Heart Attack Risk



The table below provides a statistical summary of the dataset with additional metrics like skewness and kurtosis.

Columns	count	mean	std	min	25%	50%	75%	max	skew	kurtosis	missing	unique
Age	8763	53	21	18	35	54	72	90	0.0	-1.2	0	73
Cholesterol	8763	259	80	120	192	259	330	400	-0.0	-1.2	0	281
Heart Rate	8763	75	20	40	57	75	93	110	-0.0	-1.2	0	71
Diabetes	8763	0	0	0	0	1	1	1	-0.6	-1.6	0	2
Family History	8763	0	0	0	0	0	1	1	0.0	-2.0	0	2
Smoking	8763	0	0	0	1	1	1	1	-2.6	4.8	0	2
Obesity	8763	0	0	0	0	1	1	1	-0.0	-2.0	0	2
Alcohol Consumption	8763	0	0	0	0	1	1	1	-0.4	-1.8	0	2
Exercise Hours/Week	8763	10	5	0	4	10	15	19	-0.0	-1.2	0	8763
Previous Heart Problems	8763	0	0	0	0	0	1	1	0.0	-2.0	0	2
Medication Use	8763	0	0	0	0	0	1	1	0.0	-2.0	0	2
Stress Level	8763	5	2	1	3	5	8	10	0.0	-1.2	0	10
Sedentary Hours/Day	8763	5	3	0	2	5	9	11	0.0	-1.2	0	8763
Income	8763	158263	80575	20062	88310	157866	227749	299954	0.0	-1.2	0	8615
BMI	8763	28	6	18	23	28	34	39	0.0	-1.2	0	8763
Triglycerides	8763	417	223	30	225	417	612	800	-0.0	-1.2	0	771
Excercise- Days/Week	8763	3	2	0	2	3	5	7	0.0	-1.2	0	8
Sleep Hours/Day	8763	7	1	4	5	7	9	10	0.0	-1.2	0	7
Heart Attack Risk	8763	0	0	0	0	0	1	1	0.6	-1.7	0	2