

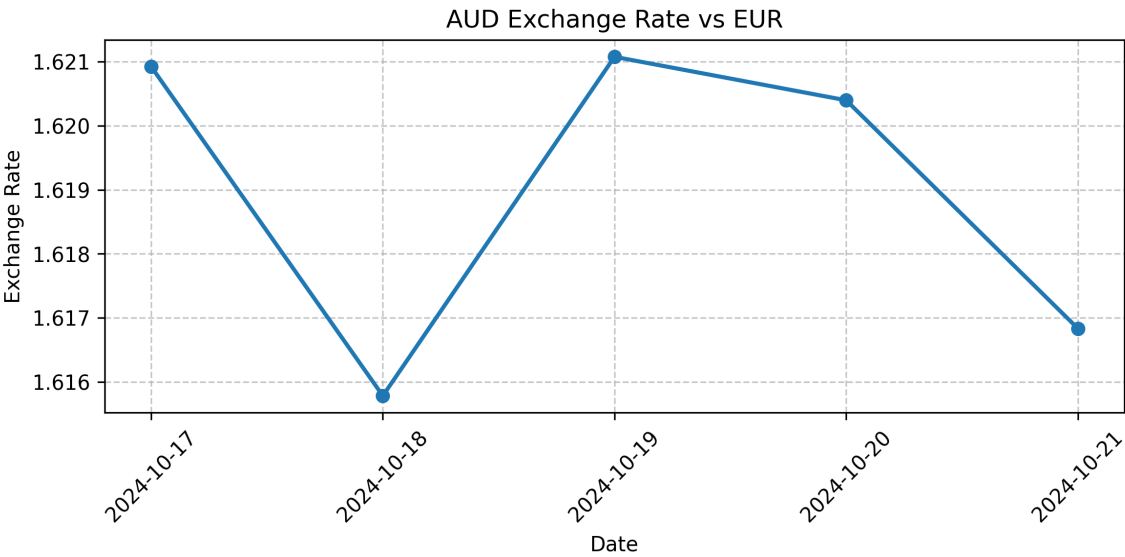
Currency Data Report

AUD Currency Analysis

Recent Exchange Rates

Date	Exchange Rate
2024-10-17	1.6209
2024-10-18	1.6158
2024-10-19	1.6211
2024-10-20	1.6204
2024-10-21	1.6168

Exchange Rate Trend



Currency Metrics

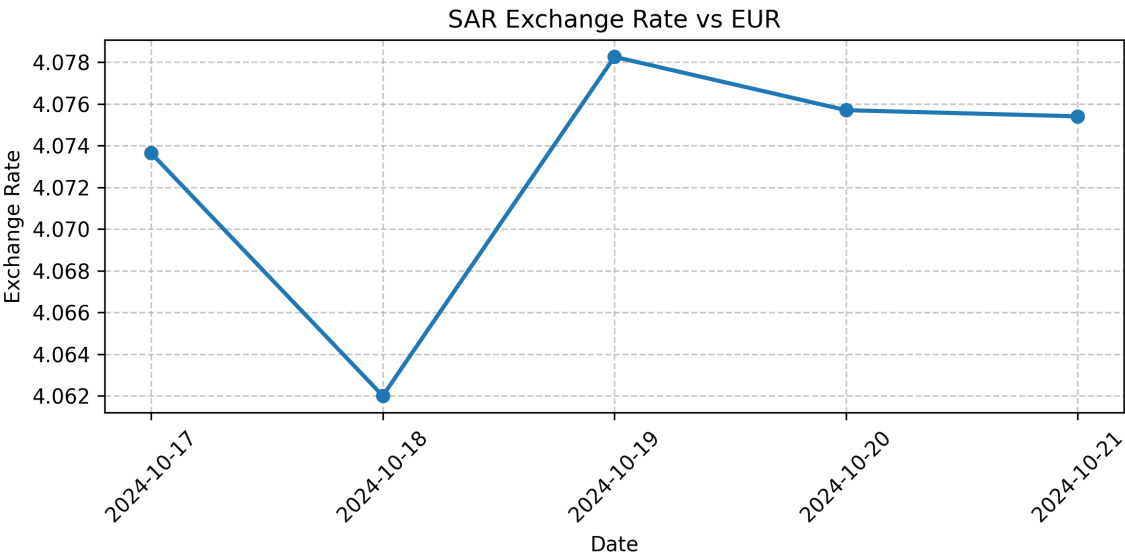
Volatility: 0.003651236974135523
Rate of Change: -0.29775146777426575
Moving Averages: 1.6190, 1.6216, 1.6217, 1.6218, 1.6228, 1.6229

SAR Currency Analysis

Recent Exchange Rates

Date	Exchange Rate
2024-10-17	4.0736
2024-10-18	4.0620
2024-10-19	4.0783
2024-10-20	4.0757
2024-10-21	4.0754

Exchange Rate Trend



Currency Metrics

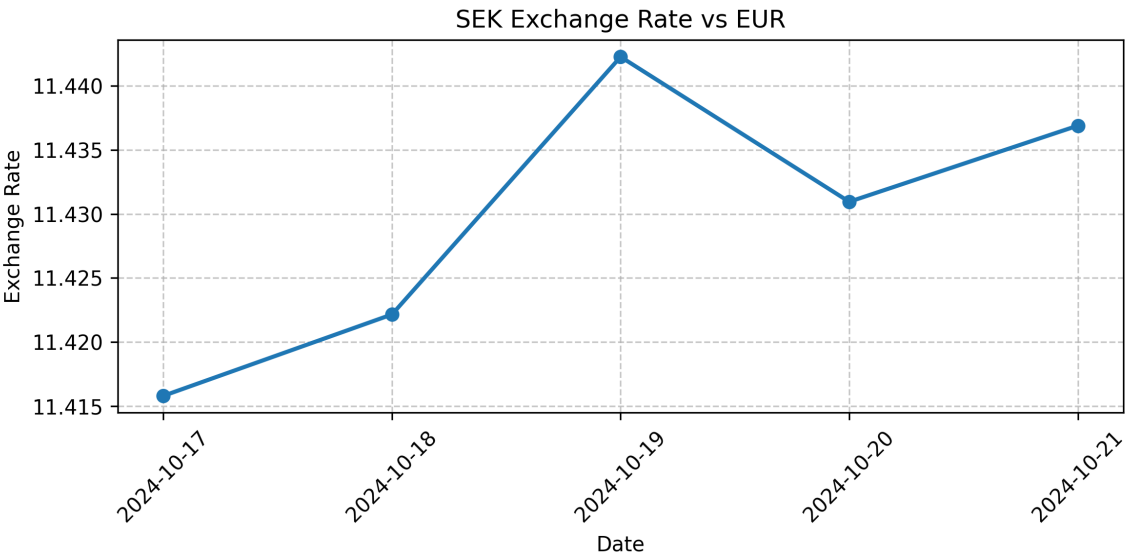
Volatility: 0.014067050369695818
Rate of Change: -0.7454250330454883
Moving Averages: 4.0730, 4.0746, 4.0776, 4.0812, 4.0893, 4.0957

SEK Currency Analysis

Recent Exchange Rates

Date	Exchange Rate
2024-10-17	11.4158
2024-10-18	11.4221
2024-10-19	11.4423
2024-10-20	11.4309
2024-10-21	11.4369

Exchange Rate Trend



Currency Metrics

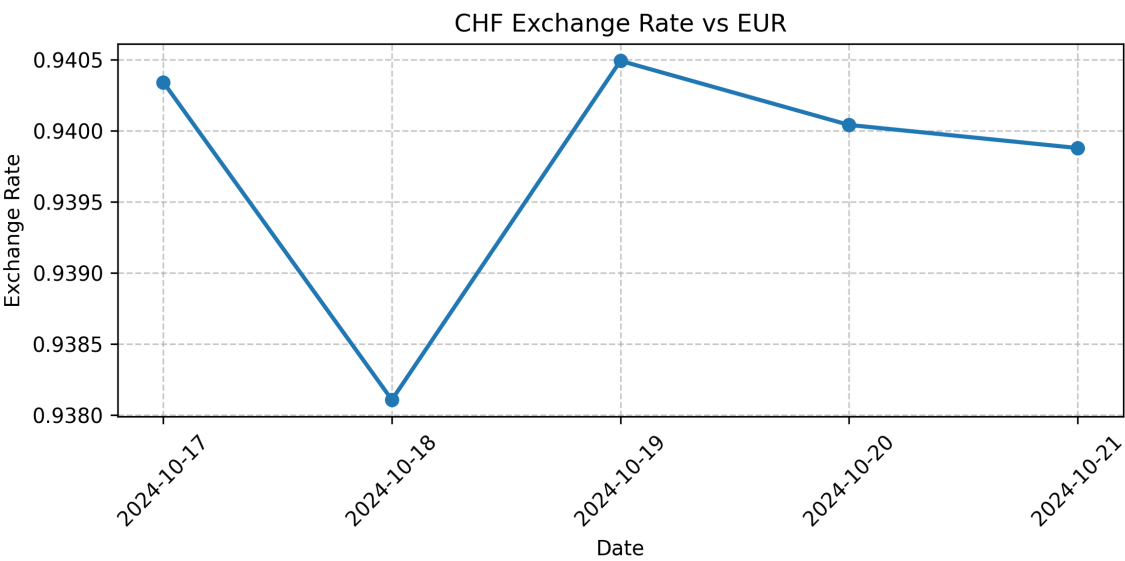
Volatility: 0.041065145195702486
Rate of Change: 0.6680759459021525
Moving Averages: 11.4296, 11.4105, 11.3995, 11.3805, 11.3659, 11.3549

CHF Currency Analysis

Recent Exchange Rates

Date	Exchange Rate
2024-10-17	0.9403
2024-10-18	0.9381
2024-10-19	0.9405
2024-10-20	0.9400
2024-10-21	0.9399

Exchange Rate Trend



Currency Metrics

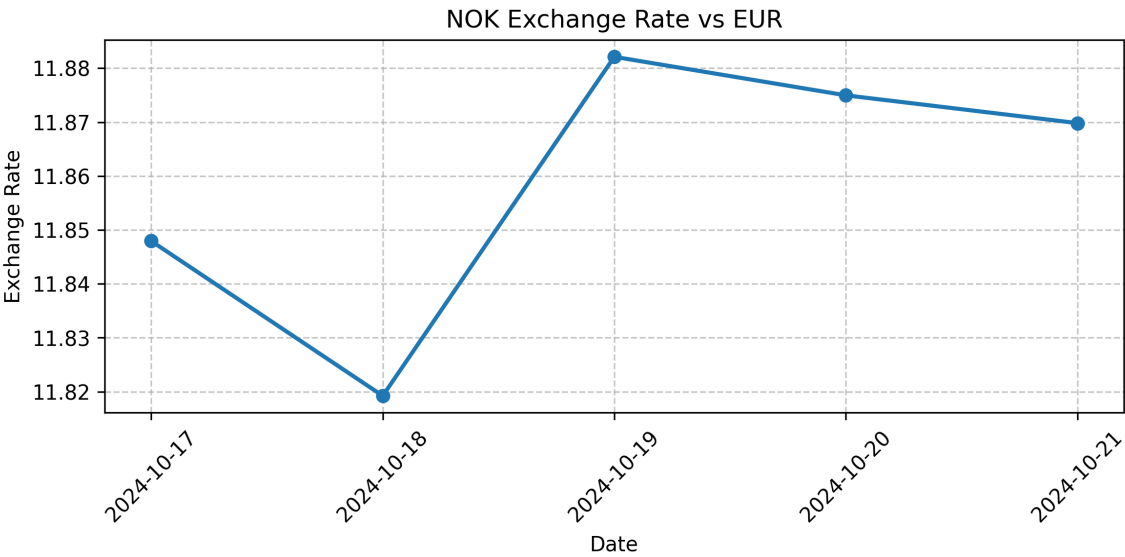
Volatility: 0.0011031164186894537
Rate of Change: 0.12490717664920675
Moving Averages: 0.9398, 0.9395, 0.9395, 0.9390, 0.9389, 0.9386

NOK Currency Analysis

Recent Exchange Rates

Date	Exchange Rate
2024-10-17	11.8479
2024-10-18	11.8192
2024-10-19	11.8821
2024-10-20	11.8750
2024-10-21	11.8698

Exchange Rate Trend



Currency Metrics

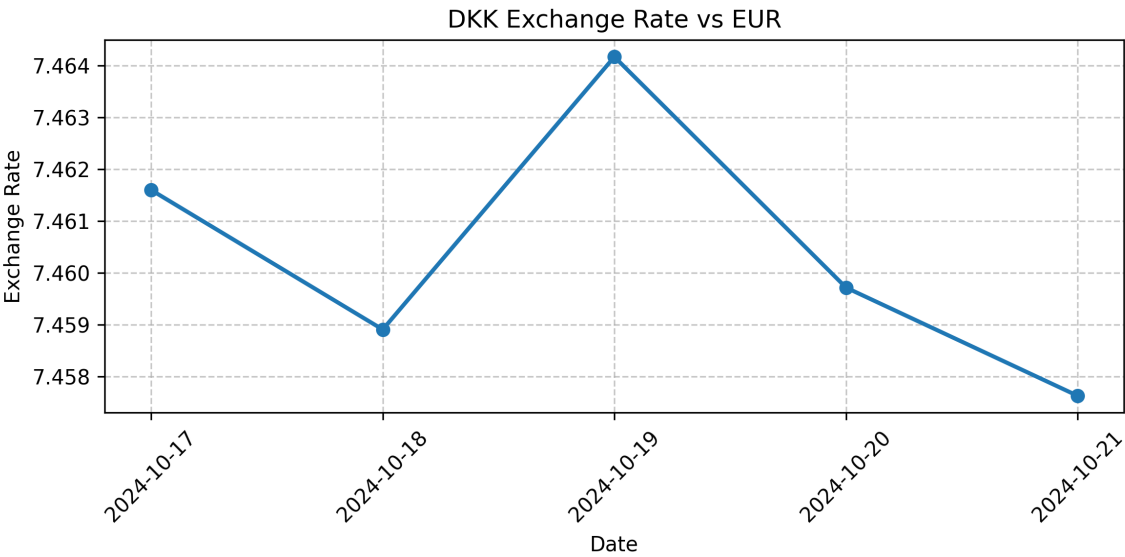
Volatility: 0.06833985731424272
Rate of Change: 1.304436246661719
Moving Averages: 11.8588, 11.8439, 11.8251, 11.7944, 11.7708, 11.7446

DKK Currency Analysis

Recent Exchange Rates

Date	Exchange Rate
2024-10-17	7.4616
2024-10-18	7.4589
2024-10-19	7.4642
2024-10-20	7.4597
2024-10-21	7.4576

Exchange Rate Trend



Currency Metrics

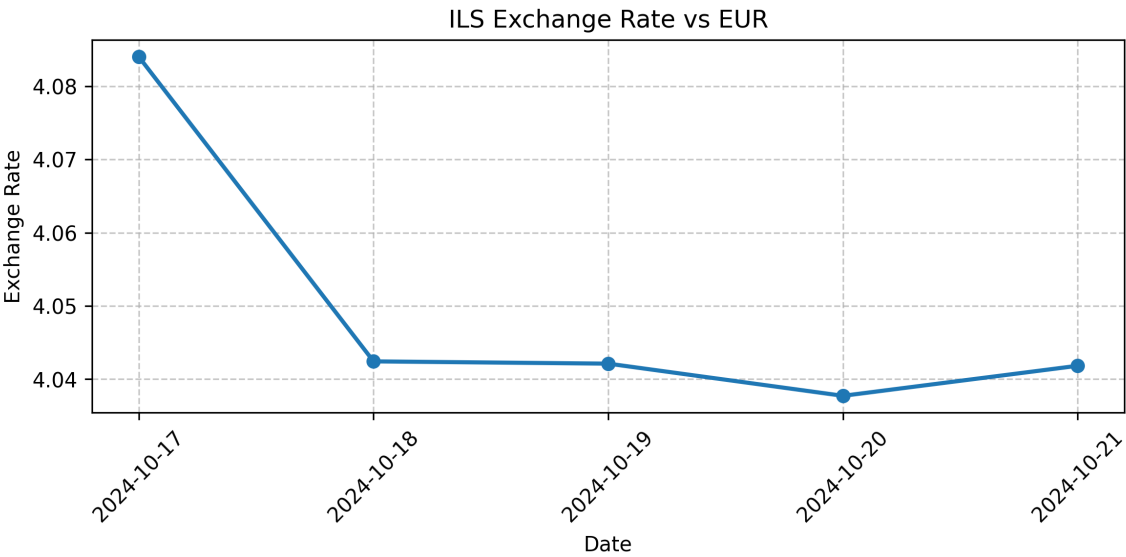
Volatility: 0.003129123205964764
Rate of Change: -0.15003535177407845
Moving Averages: 7.4604, 7.4611, 7.4614, 7.4609, 7.4618, 7.4632

ILS Currency Analysis

Recent Exchange Rates

Date	Exchange Rate
2024-10-17	4.0840
2024-10-18	4.0424
2024-10-19	4.0421
2024-10-20	4.0377
2024-10-21	4.0418

Exchange Rate Trend



Currency Metrics

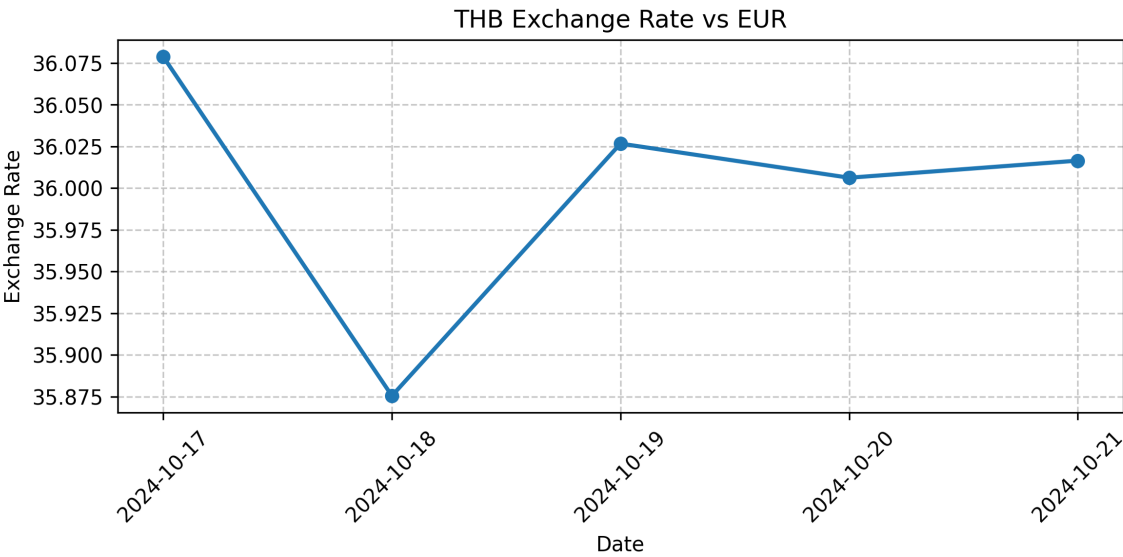
Volatility: 0.03285191588537789
Rate of Change: -1.8116352844930954
Moving Averages: 4.0496, 4.0598, 4.0726, 4.0832, 4.0984, 4.1049

THB Currency Analysis

Recent Exchange Rates

Date	Exchange Rate
2024-10-17	36.0788
2024-10-18	35.8755
2024-10-19	36.0267
2024-10-20	36.0063
2024-10-21	36.0165

Exchange Rate Trend



Currency Metrics

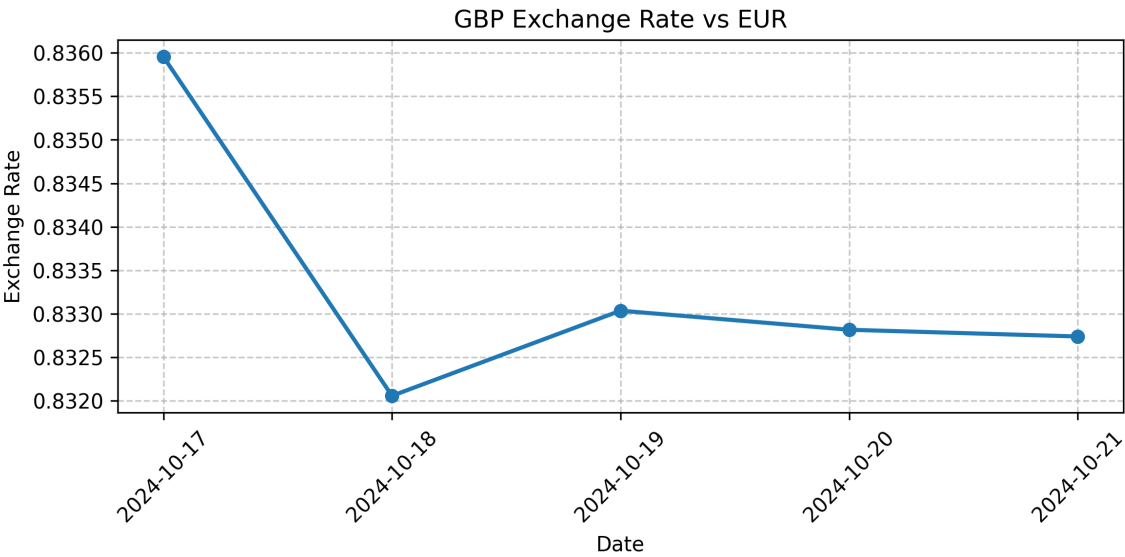
Volatility: 0.16769902830841815
Rate of Change: -0.7153860776112454
Moving Averages: 36.0007, 36.0435, 36.0988, 36.1558, 36.2567, 36.2962

GBP Currency Analysis

Recent Exchange Rates

Date	Exchange Rate
2024-10-17	0.8360
2024-10-18	0.8321
2024-10-19	0.8330
2024-10-20	0.8328
2024-10-21	0.8327

Exchange Rate Trend



Currency Metrics

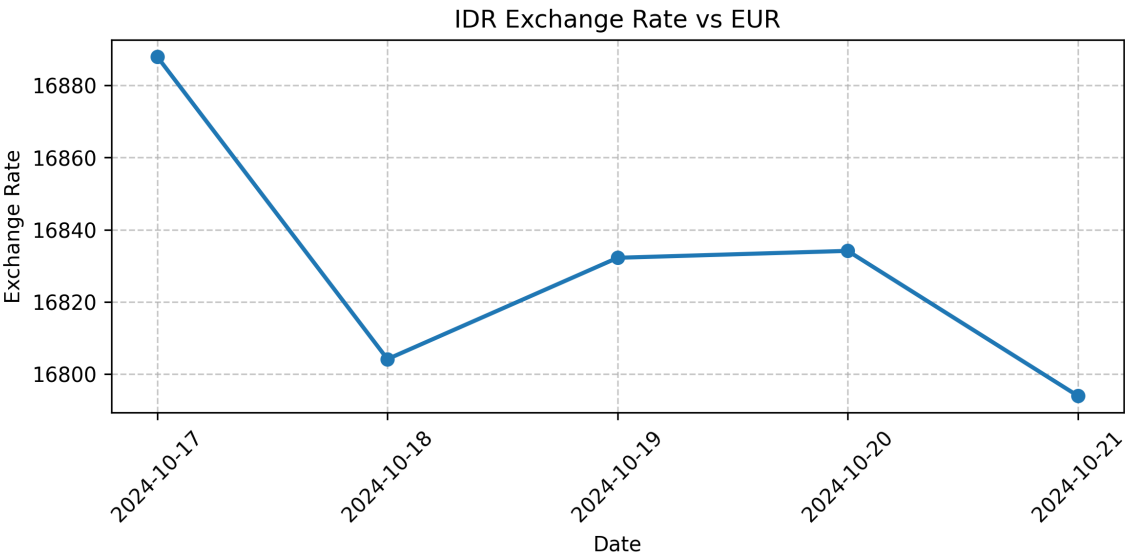
Volatility: 0.0021879502886057475
Rate of Change: -0.6238504914514474
Moving Averages: 0.8333, 0.8334, 0.8338, 0.8346, 0.8356, 0.8360

IDR Currency Analysis

Recent Exchange Rates

Date	Exchange Rate
2024-10-17	16887.9135
2024-10-18	16804.1769
2024-10-19	16832.2450
2024-10-20	16834.1643
2024-10-21	16794.0145

Exchange Rate Trend



Currency Metrics

Volatility: 102.28600647080093
Rate of Change: -1.4566900943926382
Moving Averages: 16830.5028, 16855.0134, 16883.9682, 16925.0569, 16973.9474, 17004.8182