

LIFE EXPECTANCY

Select
all

2000

2001

2002

2003

2004

2005

2006

2007

2008

2009

2010

2011



193

Count of Country

68.99

Average of Life expectancy

0.00

Min of Life expectancy

89.00

Max of Life expectancy

1.00

Min of BMI

87.30

Max of BMI

38.32

Average of BMI

0.10

Min of thinness 1-19 years

27.70

Max of thinness 1-19 ...

4.84

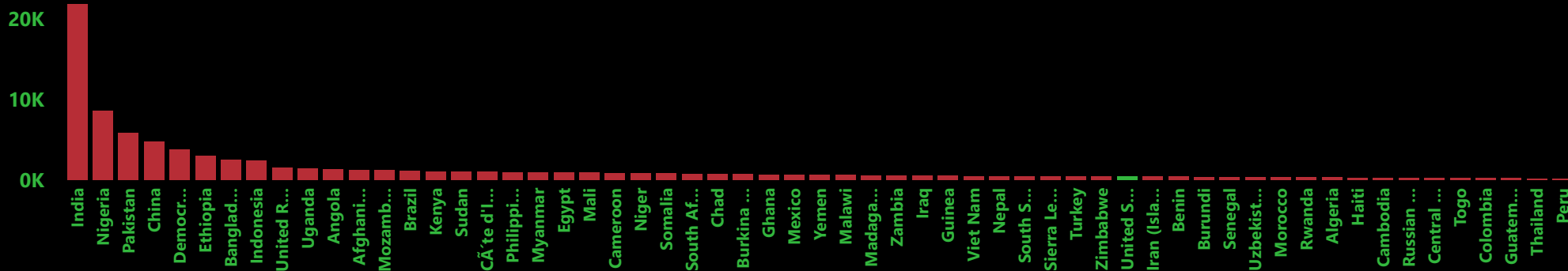
Average of thinness ...

Count of Life expectancy by Country

Brazil, Ireland, Burundi, Guatemala, Grenada, Jordan, Congo, Gambia, Jamaica, China, Ethiopia, Peru, Cyprus, Benin, Cameroon, Botswana, Barbados, Fiji, Antigua and Barbuda, Italy, CÃ'te d'Ivoire, Eritrea, Niger, Cambodia, Algeria, Iraq, Malta, Bangladesh, Finland, Mali, Bhutan, Albania, Oman, Djibouti, Angola, Greece, India, Czechia, Ghana, Israel, Nepal, Equatorial Guinea, Nicaragua, Philippines

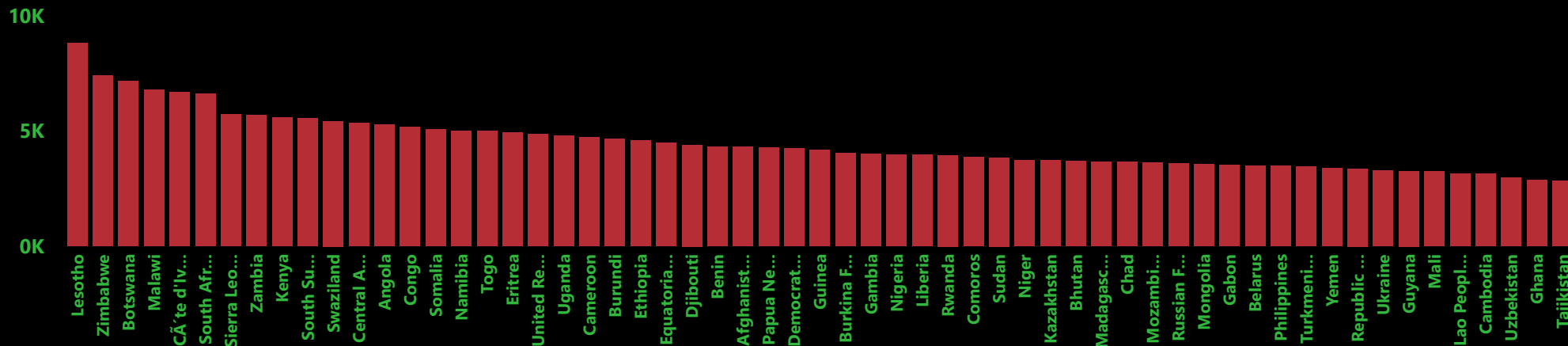
infant deaths by Country and Status

Status ● Developed ● Developing



Adult Mortality by Country and Status

Status ● Developed ● Developing



Country	Hepatitis B	Measles	Polio	under-five deaths	infant deaths	Diphtheria	HIV/AIDS	Alcohol ▼
Belarus	1423	397	1438	14	9	1475	1.60	
Czechia	1362	367	1568	0	0	1570	1.60	
Ireland	521	2792	1378	0	0	1378	1.60	
Lithuania	1516	239	1421	0	0	1508	1.60	
Croatia	866	379	1528	0	0	1526	1.60	
France	820	42586	1572	55	47	1569	1.60	
Austria	1297	1236	1376	0	0	1388	1.60	
Portugal	1402	116	1544	6	3	1552	1.60	
Luxembourg	1478	18	1569	0	0	1583	1.60	
United Kingdom of Great Britain and Northern Ireland	0	11452	1486	65	58	1486	1.60	
Germany	1239	23955	1517	52	40	1438	1.60	
Saint Lucia	1250	0	1358	0	0	1341	2.40	
Hungary	0	33	1583	14	9	1584	1.60	
Russian Federation	1385	25863	1561	309	267	1554	4.20	
Belgium	1192	1305	1564	16	4	1557	1.60	
Bulgaria	1512	24485	1508	16	15	1504	1.60	
Slovenia	0	97	1523	0	0	1520	1.60	
Denmark	0	252	1408	0	0	1408	1.60	
Slovakia	1577	4	1575	2	0	1578	1.60	
Switzerland	0	6360	1526	0	0	1513	1.60	
Bahamas	1254	0	1520	0	0	1532	1.90	
Cyprus	1482	31	1568	0	0	1568	1.60	

- Select all

▼

Afghanistan

▼

Albania

▼

Algeria

▼

Angola

▼

Antigua and Barbuda

▼

Argentina

▼

Armenia

▼

Australia

▼

Austria

▼

Azerbaijan

▼

Bahamas

▼

Bahrain

▼

Bangladesh

▼

Barbados

▼

Belarus

▼

Belgium

▼

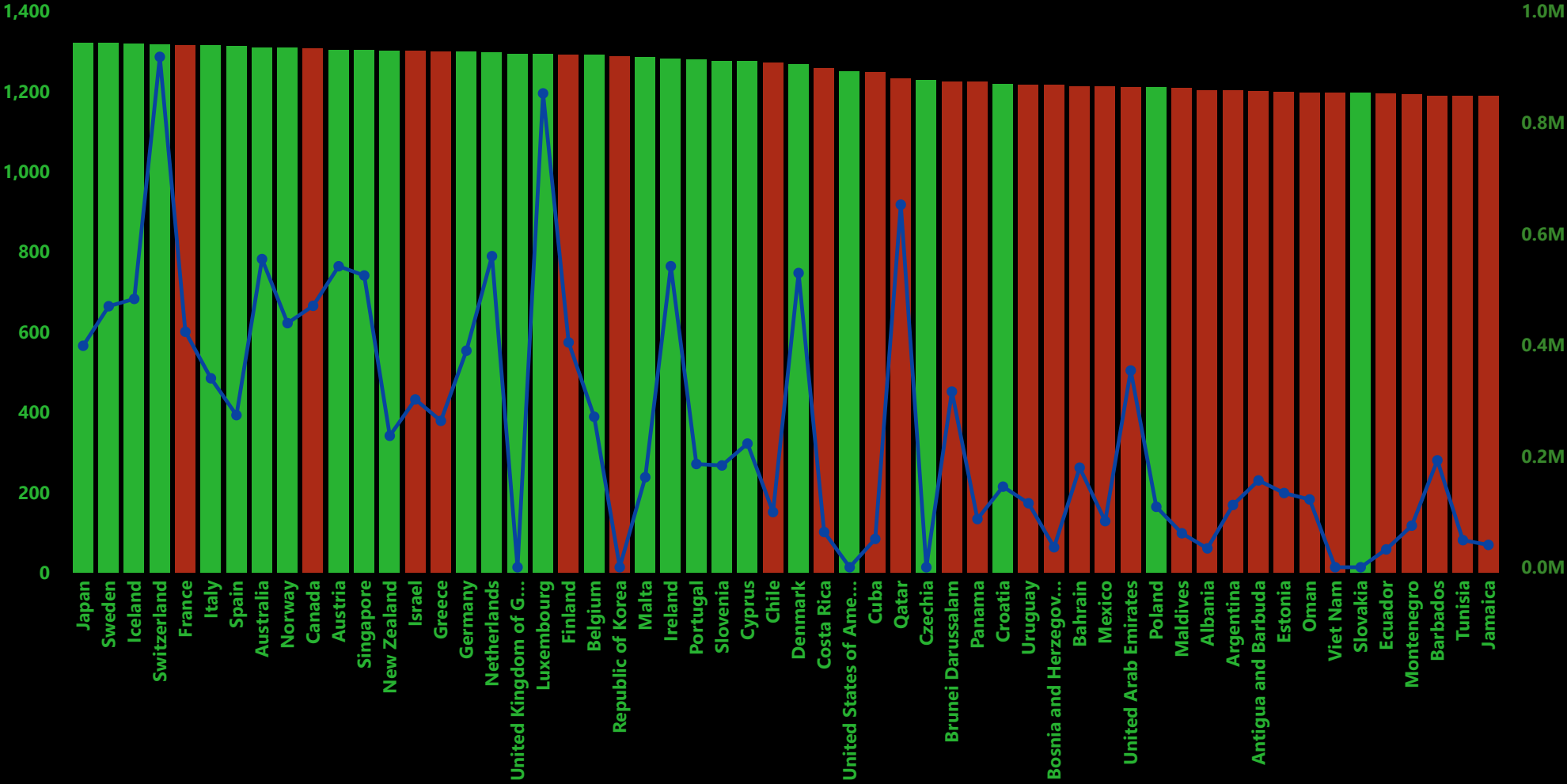
Belize

▼

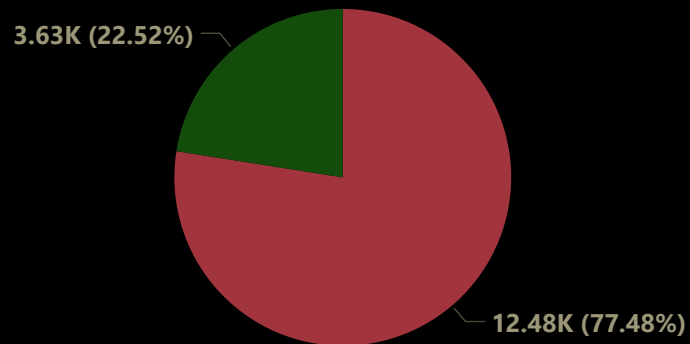
Benin

Life expectancy and GDP by Country and Status

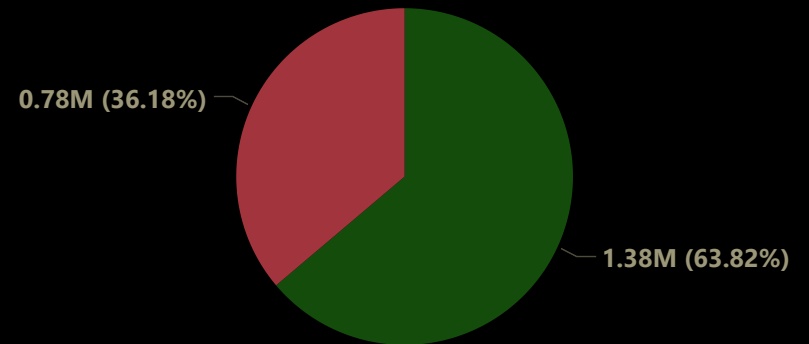
Status ● Developed ● Developing ● Sum of GDP



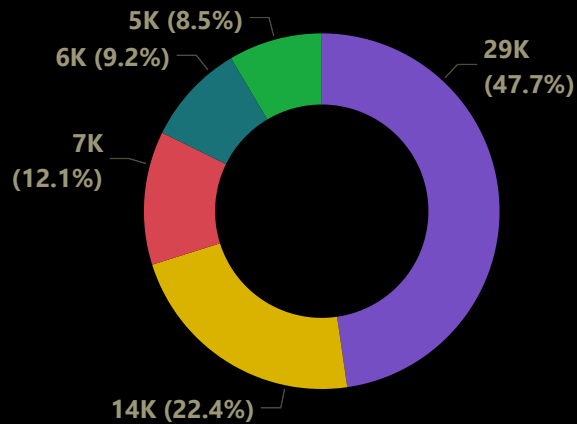
Total expenditure by Status



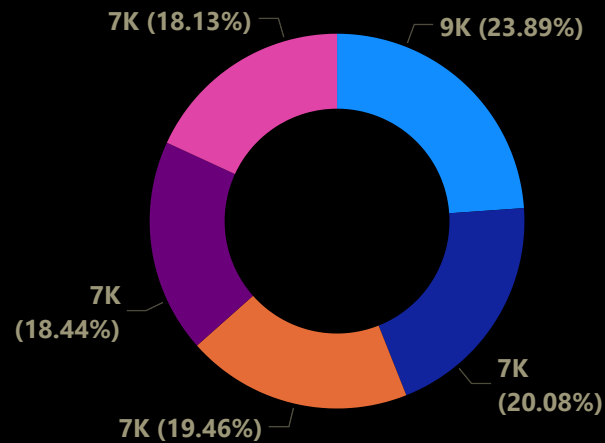
percentage expenditure by Status



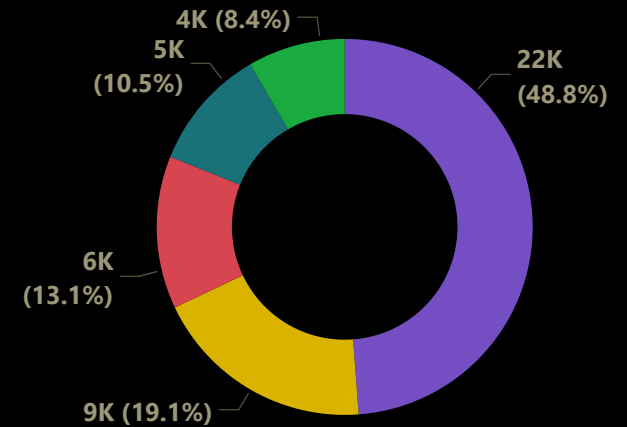
under-five deaths by Country and Status



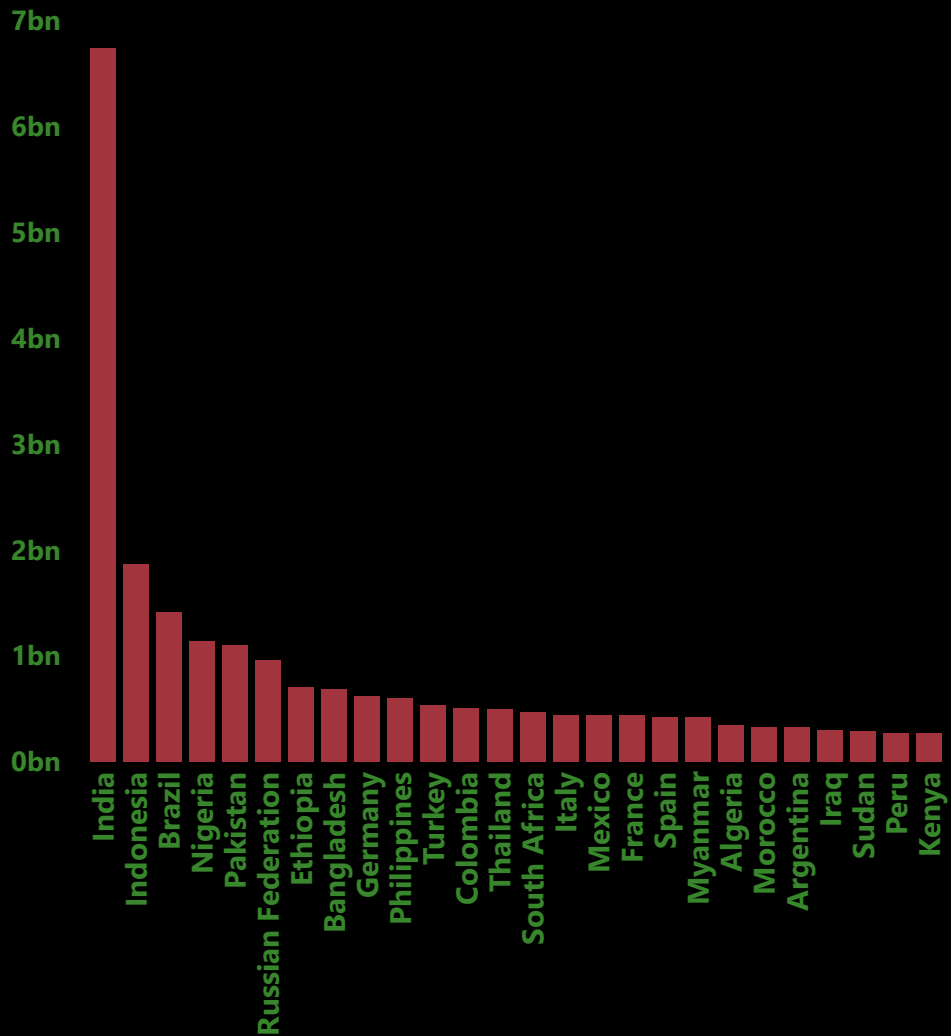
Adult Mortality by Country and Status



infant deaths by Country and Status



Population by Country



Schooling by Country and Status

