

Cucumber Report

Feb 26, 2025, 7:40:26 PM

Start : Feb 26, 7:40:19.773 PM

End : Feb 26, 7:40:25.888 PM

Duration : 6.115 s

Features

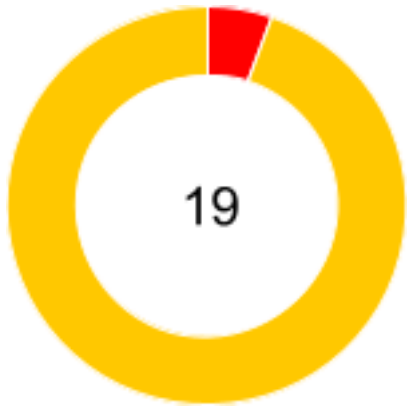
Scenarios

Steps

PASSED - 0
FAILED - 1
SKIPPED - 0

PASSED - 0
FAILED - 1
SKIPPED - 0

PASSED - 0
FAILED - 1
SKIPPED - 18



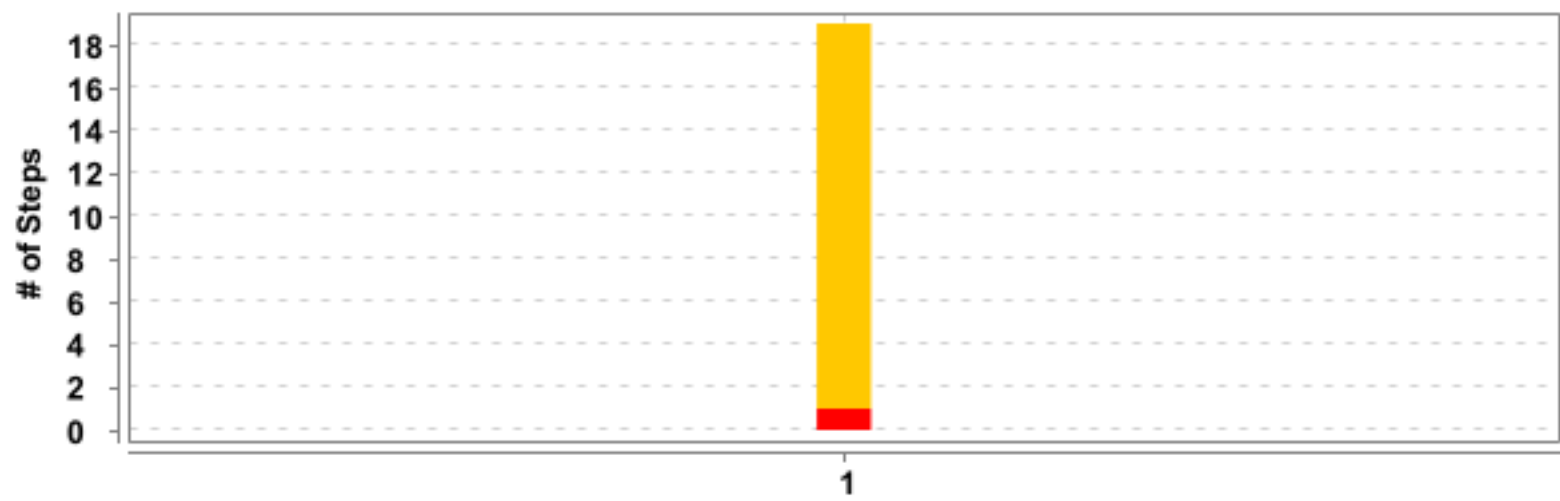
Feature		Scenario				Step			
Name	Duration	T	P	F	S	T	P	F	S
<u>Registration Mandatory Field01</u>	6.115 s	1	0	1	0	19	0	1	18

#	Feature Name	Scenario Name
1	<u>Registration Mandatory Field01</u>	<u>03_Validate User registers for an account</u>

TAG	Scenario				Feature			
Name	T	P	F	S	T	P	F	S
@Validate_Userregisters_for_an_account	1	0	1	0	1	0	1	0
@Tc_03	1	0	1	0	1	0	1	0
@Regestration	1	0	1	0	1	0	1	0


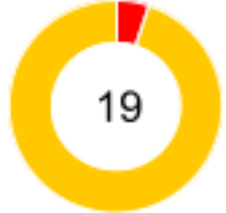


#	Feature Name	T	P	F	S	Duration
1	<u>Registration Mandatory Field01</u>	1	0	1	0	6.115 s

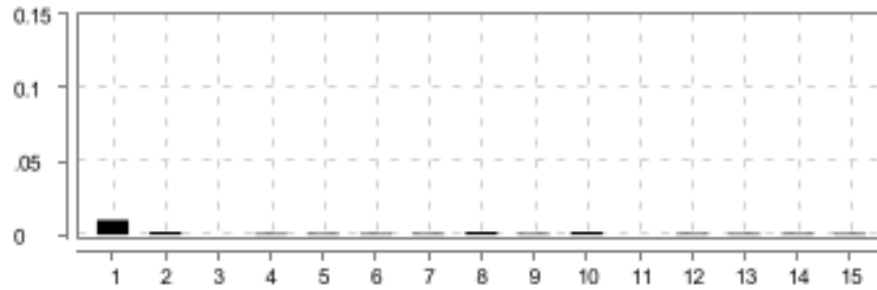



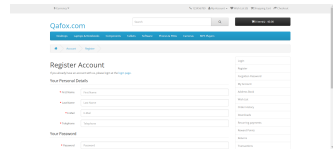
#	Feature Name	Scenario Name	T	P	F	S	Duration
1	<u>Registration Mandatory Field01</u>	<u>03_Validate User registers for an account</u>	19	0	1	18	6.109 s

Registration Mandatory Field01

FAILED	DURATION - 6.115 s	Scenarios		Steps	
/ 7:40:19.773 PM // 7:40:25.888 PM /		Total - 1		Total - 19	
		Pass - 0		Pass - 0	
		Fail - 1		Fail - 1	
		Skip - 0		Skip - 18	

03_Validate User registers for an account

FAILED	DURATION - 6.109 s		Steps Total - 19 Pass - 0 Fail - 1 Skip - 18	
/ 7:40:19.779 PM // 7:40:25.888 PM /				
Registration Mandatory Field01				
@Validate_Userregisters_for_an_account @Tc_03 @Regestration				

#	Step / Hook Details	Status	Duration
1	Given Navigate to the registration page URL	FAILED	0.010 s
	Step undefined		
	AFTER_STEP - com.pdl.hooks.Hooks.takeScreenshot(io.cucumber.java.Scenario) image	PASSED	0.320 s
			
2	Then all required fields are present (First Name, Last Name, Email, Phone, Password)	SKIPPED	0.002 s
3	And The "Create Account" button is visible and blue.	SKIPPED	0.000 s
4	And The "Create Account" button is positioned at the bottom right of the form.	SKIPPED	0.001 s
5	And all frequired field labels are correct and clear.	SKIPPED	0.001 s
6	And The form layout is responsive on different devices (mobile, tablet, desktop).	SKIPPED	0.001 s
7	Then click on email address and insert 'teamaqC35@gmail.com'	SKIPPED	0.001 s

#	Step / Hook Details	Status	Duration
8	Then click on password and insert "teamC1234@"	SKIPPED	0.002 s
9	And Click the "Create Account" button.	SKIPPED	0.001 s
10	Then After clicking on create account button OTP is sent after form submission.	SKIPPED	0.002 s
11	Then OTP is sent to the correct email/phone number.	SKIPPED	0.000 s
12	And Receiving correct OTP allows registration.	SKIPPED	0.001 s
13	And Inserting incorrect OTP shows an error.	SKIPPED	0.001 s
14	Then OTP expires after a set time.	SKIPPED	0.001 s
15	Then click on resend OTP	SKIPPED	0.001 s
16	And Verified users are redirected to the homepage after successful registration.	SKIPPED	0.002 s
17	And Upon successful registration welcome message appears with the user's name.	SKIPPED	0.001 s
18	And Upon successful registration the user can log in immediately after .	SKIPPED	0.001 s
19	And Upon unsuccessful registration the user not able access restricted pages without logging in	SKIPPED	0.001 s