





Go to your RosKassa account

<https://my.roskassa.net/shop-settings/>

 **Ключи**

| | | |
|------------|----------------------------------|---|
| Shop ID | 510E5A04D8B8C4BF4F84B1AD158BA81F | |
| Secret KEY | |  |
| API KEY | |  |

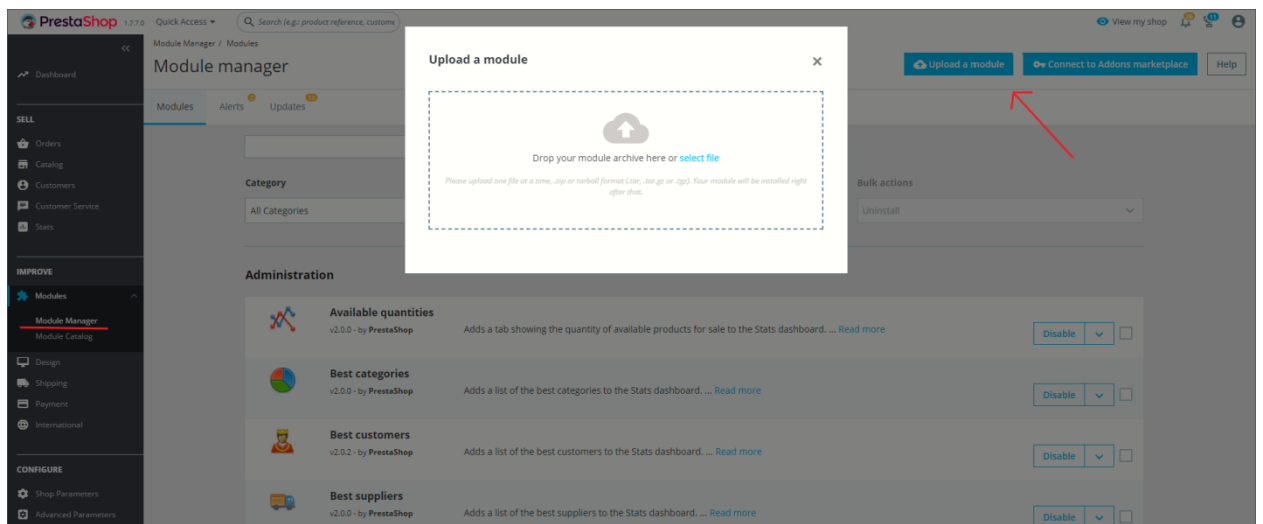
 **URL уведомлений**

| | |
|-----|---|
| URL | https://shop.oo/modules/roskassa/callback.php |
|-----|---|

По этому адресу мы уведомляем вашу платформу о любом изменении в статусе платежа.

The CALLBACK link will look like this <https://shop.oo/modules/roskassa/callback.php> - you need to change the domain name to yours.

Next, you need to make settings in the PrestaShop panel



Modules / roskassa / Configure

Configure
RosKassa

Back Translate Check update Manage hooks

RosKassa
ROSKASSA Подробную информацию можете получить на сайте.

Settings

Payment URL
pay.roskassa.net

Account number
510*****81F

Data integrity code

Mode
☐ Production ☒ Test

Update settings

Module manager




Upload a module Connect to Addons marketplace

Modules Alerts Updates

Product Page

You do not have module in « Product Page ».
Discover the best-selling modules of this category in the [Product Page](#) page.

Payment

| | | | |
|---|--|-----------|--------------------------|
|  | RosKassa v1.0 - by RosKassa Receive payment with RosKassa | Configure | <input type="checkbox"/> |
|  | Bank transfer v2.1.0 - by PrestaShop Accept wire payments by displaying your account details during the checkout and make it easy for your customers to purchase on your store. Read more | Configure | <input type="checkbox"/> |
|  | Payments by check v2.0.5 - by PrestaShop This module allows you to accept payments by check. ... Read more | Configure | <input type="checkbox"/> |

Three easy steps and you can accept payment.

For information

<https://roskassa.net/join.php?p=1000205>