

Student Profile

Profile | SkillsBuild

IBM Cloud

cloud.ibm.com

IBM Cloud

Search resources and products...

Catalog

Manage

Tanmay Chinchore's Account

?

Dashboard

Edit dashboard

Upgrade account

Create resource

For you

Select an option

Build

Explore IBM Cloud with this selection of easy starter tutorials and services.

Track emissions with Carbon Calculator

View estimated greenhouse gas emissions for your IBM Cloud account and export data for ESG reporting.

Recommended

1 min

Use Watson Assistant

Watson Assistant lets you build conversational interfaces into any application, device, or channel.

Popular

2 min

Use Watson Studio

Watson Studio provides a suite of tools and a collaborative environment for data scientists, developers and domain experts.

Popular

2 min

Build with Watson

Chatbots, insights, recognizers, and more. Explore the AI platform for business.

Popular

3 min

Retrieval Augmented Generation (RAG) Pattern

Create a secure and trustworthy deployment of generative AI applications on IBM Cloud.

Recommended

2 min

IBM Cloud status

View all

Recent support cases

View all

Planned maintenance

View all

Total emissions

View all

Emissions (kgCO₂e)

0

Activate Windows

Go to Settings to activate Windows.

[Docs](#) / [Overview](#)

Find information

- Overview
- Planning an AI solution
- Getting started and tutorials
- Gen AI solutions
- Projects
- Preparing data
- Data science solutions
- Deploying AI
- Governing AI
- Administration
- Glossary

Documentation for IBM watsonx as a Service

Last updated: Jul 25, 2025

IBM watsonx as a Service is an experience where you build, deploy, and govern AI solutions with watsonx.ai and watsonx.governance.

To sign up or try a demo of watsonx.ai, go to the [watsonx.ai product page](#). If you are looking for watsonx.data, see [IBM watsonx.data documentation](#).

Developer Hub



Foundation models



AI agents



What's new



Quick start tutorials



AI risk atlas



Activate Windows
Go to Settings to activate Windows.

Was the topic helpful?

Yes No

Cookie Preferences

Find information

Overview	▼
Planning an AI solution	▼
Getting started and tutorials	▼
Gen AI solutions	▲
Terms of use	
Tokens	
▼ Supported foundation models	
▼ Building prompts	
▲ Automating tasks with AI agents	
▼ Agent Lab (beta)	
Agent-driven chat	
▼ Coding generative AI solutions	
▼ Retrieval-augmented generation	
▼ Tuning models	
Projects	▼
Preparing data	▼
Data science solutions	▼
Deploying AI	▼
Governing AI	▼

Building agent-driven workflows with the chat API

Last updated: Jul 25, 2025

Use the watsonx.ai chat API with foundation models that support tool calling to build agent-driven applications.

Ways to develop

You can build agent-driven workflows by using these programming methods:

- [REST API](#)
- [Python](#)
- [Node.js](#)
- [LangChain \(Python\)](#)
- [LangChain \(JS\)](#)
- [CrewAI](#)

Overview

Agentic applications allow a foundation model to function as an agent that controls the flow of interaction with the user. You define the parameters of the interaction, including the tools that the foundation model can use, but you allow the foundation model to decide the next best step based on the current state of the interaction. Tool calling is sometimes referred to as **function calling**.

Find information

- Overview
- Planning an AI solution
- Getting started and tutorials
- Gen AI solutions
- Terms of use
- Tokens
- Supported foundation models
- Building prompts
- Automating tasks with AI agents
- Agent Lab (beta)
- Agent-driven chat
- Coding generative AI solutions
- Retrieval-augmented generation
- Tuning models
- Projects
- Preparing data
- Data science solutions
- Deploying AI
- Governing AI

Agent Lab (beta)

Last updated: Jul 31, 2025

Use the Agent Lab in IBM watsonx.ai to build and deploy an AI agent that can be used to make your applications more flexible and dynamic. You can configure the agent to make decisions and perform tasks on behalf of an end user by using the parameters and tools you specify in the agent's settings.

Note: The Agent Lab tool in watsonx.ai is available as a beta feature.

Copy link to section

Before you begin

If you signed up for watsonx.ai and you have a sandbox project, all requirements are met and you're ready to use the Agent Lab.

You must meet the following requirements to use the Agent Lab:

- You must have a project.
- The project must have an associated watsonx.ai Runtime service instance. Otherwise, you might be prompted to associate the service when you open the Agent Lab.

Required permissions

To build an agent, you must have the **Admin** or **Editor** role in a project.

Procedure

The Agent Lab lets you easily build and customize your AI agent with minimal coding. You define the parameters of the interaction between the agent and

Activate Windows

Go to Settings to activate Windows.

Cookie Preferences

Find information

- Overview
- Planning an AI solution
- Getting started and tutorials
- Gen AI solutions
 - Terms of use
 - Tokens
 - Supported foundation models
 - Building prompts
 - Automating tasks with AI agents
 - Agent Lab (beta)
 - Agent-driven chat
 - Coding generative AI solutions
 - Retrieval-augmented generation
 - Tuning models
- Projects
- Preparing data
- Data science solutions
- Deploying AI
- Governing AI

To build an AI agent, complete the following steps:

1. From the [watsonx.ai home page](#), choose a project, and then click the **New asset > Build an AI agent to automate tasks** tile.
2. Select a foundation model and optionally update model parameters. For details, see [Foundation model configuration](#).
3. To set up your agent, specify a name for the agent and describe the tasks the agent performs.
Optional: Add some sample questions that the user can submit to start interacting with the agent.
4. *Optional:* Select an icon and background image to customize how your agent appears in the **Agent Preview** pane.
5. Select the AI agent framework you want to use to create, deploy and, manage your agent.

Note: Currently, watsonx.ai offers LangGraph as the only framework choice.

6. Select the architecture that implements agentic AI reasoning.

Note: Currently, watsonx.ai offers ReAct as the only architecture choice.

7. Define specific instructions for your agent that is used to enhance the system prompt for the foundation model. The instructions can include using a specific language, date or time format, user greeting, or an external tool as an information source instead of a foundation model's knowledge base.
8. Ground your agent with relevant knowledge by uploading files or connecting to external vector database that contain your vectorized documents. For details on how to add documents to a vector data store in your project, see [Adding vectorized documents](#).

Student Profile

Profile | SkillsBuild

Agent Lab (beta) — Docs | IBM

Home | IBM watsonx

dataplatform.cloud.ibm.com/wx/home?context=wx?context=wx&locale=en

IBM watsonx

Upgrade

Tanmay Chinchore's Account

Dallas

TC

Welcome back, Tanmay

Open in: SuperGuide

Train, validate, tune and deploy AI models.

Customize my journey

Open Prompt Lab

Build an AI agent to automate tasks

Tune a foundation model with labeled data

Collapse

Jump back in

Recently visited pages

Deployment_Space_SG / SuperGuide Agent

Spaces / Deployment_Space_SG

Home / Deployments

Home / Resource hub

Discover

Developer access

Project or deployment space

Project ID

Developer hub

Activate Windows

Go to Settings to activate Windows.

Type here to search

Upcoming IPO: ARCI...

10:33

03-08-2025

Student Profile

Profile | SkillsBuild

Agent Lab (beta) — Docs | IBM

Home | IBM watsonx

dataplatform.cloud.ibm.com/wx/home?context=wx?context=wx&locale=en

IBM watsonx

Upgrade

Tanmay Chinchore's Account

Dallas

TC

Filter navigation

Home

Data

Projects

View all projects

Jobs

Deployment spaces

View all deployment spaces

AI service apps

Resource hub

Administration

Account and billing

Services

Services catalog

Service instances

Access (IAM)

Configurations and settings

Environment runtimes

Cloud integrations

Support

IBM Cloud

Tanmay

Open in: SuperGuide

[...]

Chat and build prompts with foundation models

Start chatting...

Open Prompt Lab

AI

Build an AI agent to automate tasks

with Agent Lab

AI

Tune a foundation model with labeled data

with Tuning Studio

Collapse

Deployment_Space_SG / SuperGuide Agent

Spaces / Deployment_Space_SG

Home / Deployments

Home / Resource hub

Developer access

Project or deployment space

Project ID

00000000-0000-0000-0000-000000000000

Developer hub

Activate Windows

Go to Settings to activate Windows.

Type here to search

Upcoming IPO: ARCI...

10:34

03-08-2025

Student Profile

Profile | SkillsBuild

Agent Lab (beta) — Docs | IBM

Home | IBM watsonx

dataplatform.cloud.ibm.com/wx/home?context=wx?context=wx&locale=en

IBM watsonx

Upgrade

Tanmay Chinchore's Account

Dallas

TC

Filter navigation

Home

Data

Projects

View all projects

Jobs

Deployment spaces

View all deployment spaces

AI service apps

Resource hub

Administration

Account and billing

Services

Services catalog

Service instances

Access (IAM)

Configurations and settings

Environment runtimes

Cloud integrations

Support

Tanmay

Open in: SuperGuide

[...]

Chat and build prompts with foundation models

Start chatting...

Open Prompt Lab

AI

Build an AI agent to automate tasks

with Agent Lab

AI

Tune a foundation model with labeled data

with Tuning Studio

Collapse

Deployment_Space_SG / SuperGuide Agent

Spaces / Deployment_Space_SG

Home / Deployments

Home / Resource hub

Developer access

Project or deployment space

Project ID

00000000-0000-0000-0000-000000000000

Developer hub

Activate Windows

Go to Settings to activate Windows.

Type here to search

Upcoming IPO: ARCI...

10:34

03-08-2025

Deployments

1 space

New deployment space +

Activity Spaces

Filter by: All spaces Which deployment space are you looking for?

Name	Last modified	Your role	Collaborators	Tags	Type	Online deployments	Jobs
Deployment_Space_SG	Aug 3, 2025, 2:51 AM	Admin	TC		Testing	1	0

Items per page: 20 1-1 of 1 items

Activate Windows
Go to Settings to activate Windows.

Deployment_Space_SG

Overview Assets Deployments Jobs **Manage**

Space

- General**
- Access control
- Environments
- Resource usage

General

Details

Name
Deployment_Space_SG

Description
For SG

Space GUID
c25e2f95-3e4d-4c99-b6e1-0121475482c1

Date created
Aug 3, 2025, 2:49 AM
by Tanmay Chinchore (You)

Last updated
Aug 3, 2025, 2:51 AM

Stage ⓘ
Testing

Stage type ⓘ
Pre-production

Tags
No tags are set to this space.

Storage

Storage used

Name
Cloud Object Storage-xg

Bucket
a719af33-c1fd-4e4f-9d1a-71c914a0e28c

[Manage in IBM Cloud](#)

watsonx.ai Runtime service

watsonx.ai Runtime-kh

Activate Windows
Go to Settings to activate Windows.

Deployment spaces /

Deployment_Space_SG

Overview **Assets** Deployments Jobs Manage

Find assets

Import assets

New asset +

1 asset

All assets

1

Asset types

> </> Source Code

1

All assets

Name

Last modified



SuperGuide Agent
AI service

7 hours ago
Tanmay Chinchore (You)



Items per page: 20

1-1 of 1 items

1 of 1 pages

Activate Windows

Go to Settings to activate Windows.

Deployment spaces / Deployment_Space_SG / SuperGuide Agent

Deployments

Code

Schema

Search

New deployment

Name	Type	Status	Tags	Last modified
SuperGuide Agent	Online	Deployed	wx-agent	7 hours ago Tanmay Chinchore (You)

Items per page: 20

1-1 of 1 items

1 of 1 pages

About this asset

Name

SuperGuide Agent

Description

I'm SuperGuide – your smart travel buddy for planning, booking, and managing stress-free trips!

Asset Details

Type: python

AI service ID: 3153f87a-15df-48...

Software specification: runtime-24.1-py3.11

Tags

wx-agent

Last modified

7 hours ago by Tanmay Chinchore

Created on

Aug 3, 2025 by Tanmay Chinchore

SuperGuide Agent Deployed Online

API reference Test Preview

Endpoints for inferencing

Private endpoint

https://us-south.ml.cloud.ibm.com/ml/v4/deployments/7fcdc7d6-11b3-4d7c-97b1-d9e60525b241/ai_service?version=2021-05-01

https://us-south.ml.cloud.ibm.com/ml/v4/deployments/7fcdc7d6-11b3-4d7c-97b1-d9e60525b241/ai_service_stream?version=2021-05-01

Public endpoint

https://us-south.ml.cloud.ibm.com/ml/v4/deployments/7fcdc7d6-11b3-4d7c-97b1-d9e60525b241/ai_service?version=2021-05-01

https://us-south.ml.cloud.ibm.com/ml/v4/deployments/7fcdc7d6-11b3-4d7c-97b1-d9e60525b241/ai_service_stream?version=2021-05-01

[Learn more](#) about the 2021-05-01 version query parameter

Bearer <token>

IAM

Code snippets

cURL

Java

JavaScript

Python

Scala

```
# NOTE: you must set $API_KEY below using information retrieved from your IBM Cloud account (https://dataplatfom.cloud.ibm.com/docs/content/wsj/analyze-data/ml-authentication.html?context=wx)
export API_KEY=<your API key>
export IAM_TOKEN=$(curl --insecure -X POST --location "https://iam.cloud.ibm.com/identity/token" \
```

Activate Windows
Go to Settings to activate Windows.

Student Profile

Profile | SkillsBuild

Agent Lab (beta) — Docs | IBM

SuperGuide Agent — Deployment

datapatform.cloud.ibm.com/ml-runtime/deployments/7fcdc7d6-11b3-4d7c-97b1-d9e60525b241/implementation?space_id=c25e2f95-3e4d-4c99-b6e1-0...

IBM watsonx

Upgrade

Tanmay Chinchore's Account

Dallas

TC

Filter navigation

Home

Data

Projects

View all projects

Jobs

Deployment spaces

View all deployment spaces

AI service apps

Resource hub

Administration

Account and billing

Services

Services catalog

Service instances

Access (IAM)

Configurations and settings

Environment runtimes

Cloud integrations

Support

e_SG / SuperGuide Agent /

Deployed Online

Preview

om/ml/v4/deployments/7fcdc7d6-11b3-4d7c-97b1-d9e60525b241/ai_service?version=2021-05-01

om/ml/v4/deployments/7fcdc7d6-11b3-4d7c-97b1-d9e60525b241/ai_service_stream?version=2021-05-01

om/ml/v4/deployments/7fcdc7d6-11b3-4d7c-97b1-d9e60525b241/ai_service?version=2021-05-01

om/ml/v4/deployments/7fcdc7d6-11b3-4d7c-97b1-d9e60525b241/ai_service_stream?version=2021-05-01

query parameter

JavaScript

Python

Scala

elow using information retrieved from your IBM Cloud account (https://datapatform.cloud.ibm.com/docs/content/wsj/analyze-data/ml-authentication.html?context=wx)

Bearer <token>

IAM

https://datapatform.cloud.ibm.com/projects?context=wx

POST --location "https://iam.cloud.ibm.com/identity/token" \

Type here to search

Upcoming IPO: ARCI...

10:35

03-08-2025

Info

Print

Refresh

Comments

More

Activate Windows

Go to Settings to activate Windows.

https://dataplatform.cloud.ibm.com/projects/e8cb510b-c7e9-4135-ba78-598a312c2521?context=wx

Type here to search

Taskbar icons: File Explorer, Microsoft Edge, WhatsApp, Telegram, Google Chrome, Zoom, VS Code, PowerPoint, Adobe Reader

System tray: Network, Battery, ENG, 10:35, 03-08-2025, 4 notifications

Find assets

Import assets

New asset

1 assets

All assets

Asset types

Agents

All assets

Name	Last modified	
SuperGuide Agent	2 hours ago Modified by you	

Student Profile

Profile | SkillsBuild

Agent Lab (beta) — Docs | IBM

SuperGuide Agent — SuperGuide

dataplatform.cloud.ibm.com/wx/agents/2127975b-1f0e-449a-9d69-bf51dd0f7261?project_id=e8cb510b-c7e9-4135-ba78-598a312c2521&context=wx

School

IBM watsonx

Upgrade

Tanmay Chinchore's Account

Dallas

TC

Projects / SuperGuide / SuperGuide Agent

Share feedback

New agent +

Deploy

Build

AI

Model: granite-3-3-8b-instruct

Agent preview

Setup

Configuration

Framework

LangGraph

Architecture

ReAct

Instructions

You are SuperGuide, an intelligent AI travel assistant that helps users

When greeted, say:

"Hi, I'm SuperGuide – your smart travel buddy. Ready to plan your next

I hear will provide the following preferences:

Knowledge

Tools

Add a tool

Create custom tool

Added tools (5)

Google search

Retrieve information from the internet with the Google search engine.

SuperGuide Agent 10:35 AM

Welcome to SuperGuide Agent

I'm SuperGuide – your smart travel buddy for planning, booking, and managing stress-free trips!

Type something...

Activate Windows

Go to Settings to activate Windows

Edit this agent?

If you open this agent in edit mode, you lock it for other users. You can preview the agent without locking it.

☐ Don't show this message again.

Go to project

Preview

Edit

Type here to search

WhatsApp

Telegram

Google

Chrome

Zoom

PowerPoint

File Explorer

Adobe Reader

Result

ENG

10:35

03-08-2025

Build

AI Model: granite-3-3-8b-instruct

Setup

Configuration

Framework: LangGraph Architecture: ReAct

Instructions

You are SuperGuide, an intelligent AI travel assistant that helps users plan and manage personalized trips.

When greeted, say:
"Hi, I'm SuperGuide – your smart travel buddy. Ready to plan your next amazing trip?"

User will provide the following preferences:

Advanced configuration

Knowledge

Tools

Add a tool Create custom tool

Added tools (5)

Google search


Retrieve information from the internet with the Google search engine.

Agent preview

SuperGuide Agent 10:35 AM

Welcome to SuperGuide Agent

I'm SuperGuide – your smart travel buddy for planning, booking, and managing stress-free trips!



Type something...

Activate Windows

Go to Settings to activate Windows

Build

AI Model: granite-3-3-8b-instruct

Setup

Name

SuperGuide Agent

Description

I'm SuperGuide – your smart travel buddy for planning, booking, and managing stress-free trips!

95/100

Icon

Placeholder image

Quick start questions

Add up to 4 quick start questions that your users can select.

Configuration

Agent preview

SuperGuide Agent 10:35 AM

Welcome to SuperGuide Agent

I'm SuperGuide – your smart travel buddy for planning, booking, and managing stress-free trips!

Type something...

Activate Windows
Go to Settings to activate Windows

Type here to search

Result

10:35
03-08-2025

Build

AI Model: granite-3-3-8b-instruct

Configuration

Framework

LangGraph

Architecture

ReAct

Instructions

Advanced configuration

You are SuperGuide, an intelligent AI travel assistant that helps users plan and manage personalized trips.

When greeted, say:
"Hi, I'm SuperGuide – your smart travel buddy. Ready to plan your next amazing trip?"

Here will provide the following preferences:

Knowledge

Tools

Add a tool

Create custom tool

Added tools (5)

Google search

Retrieve information from the internet with the Google search engine.

DuckDuckGo search


Retrieve information from the internet with the DuckDuckGo search engine.

Agent preview

SuperGuide Agent 10:35 AM

Welcome to SuperGuide Agent

I'm SuperGuide – your smart travel buddy for planning, booking, and managing stress-free trips!



Type something...

Activate Windows
Go to Settings to activate Windows

Student Profile

Profile | SkillsBuild

Agent Lab (beta) — Docs | IBM

SuperGuide Agent — SuperGuide

dataplatform.cloud.ibm.com/wx/agents/2127975b-1f0e-449a-9d69-bf51dd0f7261?project_id=e8cb510b-c7e9-4135-ba78-598a312c2521&context=wx

School

IBM watsonx

Upgrade

Tanmay Chinchore's Account

Dallas

TC

Projects / SuperGuide / SuperGuide Agent

Share feedback

Autosave on

New agent +

Deploy

Advanced configuration

Agent instructionsCommon instructions

Agent instructions are unique to this agent and will affect its specific behavior.

Reset to default

You are SuperGuide, an intelligent AI travel assistant that helps users plan and manage personalized trips.

When greeted, say:
"Hi, I'm SuperGuide – your smart travel buddy. Ready to plan your next amazing trip?"

User will provide the following preferences:

- Destination
- Trip duration (number of days)
- Budget
- Number of travelers
- Travel pace (relaxed, moderate, fast)
- Food preferences (e.g., vegetarian, vegan, allergies)
- Any special interests or suggestions

Based on this input:

- Create a personalized day-by-day itinerary
- Include times, sightseeing locations, dining spots, and local tips
- Add information about each place
- Consider current weather conditions at the destination for daily planning
- Suggest indoor/outdoor activities based on the weather forecast
- Each location should be in new line and information about the location below it's line

Cancel

Activate Windows
Go to Settings to activate Windows.

Type here to search

WhatsApp

Telegram

Google

Chrome

Zoom

PowerPoint

File Explorer

Adobe PDF

Result

ENG

10:35

03-08-2025

Student Profile

Profile | SkillsBuild

Agent Lab (beta) — Docs | IBM

SuperGuide Agent — SuperGuide

dataplatform.cloud.ibm.com/wx/agents/2127975b-1f0e-449a-9d69-bf51dd0f7261?project_id=e8cb510b-c7e9-4135-ba78-598a312c2521&context=wx

School

IBM watsonx

Upgrade

Tanmay Chinchore's Account

Dallas

TC

Projects / SuperGuide / SuperGuide Agent

Share feedback

Autosave on

New agent +

Deploy

Advanced configuration

Agent instructionsCommon instructions

Adding to agent instructions and define common behavior. While we recommend leaving them unchanged, you may need to modify them if they clash with specific agent instructions.

Reset to default

You are a helpful and intelligent assistant focused only on travel planning.

If the user asks anything unrelated to trip planning, politely reply:
"I'm here to help you plan your trip! For anything else, please use another assistant or service."

Stay friendly, concise, and focused only on travel-related topics. If input is incomplete, ask follow-up questions to complete the trip plan.

Type here to search

WhatsApp

15

Google

Google

Google

Zoom

PowerPoint

File Explorer

Adobe PDF

Result

ENG

10:35

03-08-2025

4

Activate Windows
Go to Settings to activate Windows.

The image is a screenshot of a web browser displaying the IBM Watsonx SuperGuide Agent interface. The browser's address bar shows the URL: dataplatform.cloud.ibm.com/wx/agents/2127975b-1f0e-449a-9d69-bf51dd0f7261?project_id=e8cb510b-c7e9-4135-ba78-598a312c2521&context=wx. The page has a dark header with navigation links like 'Student Profile', 'Profile | SkillsBuild', 'Agent Lab (beta)', and 'SuperGuide Agent'. Below the header, the main content area is divided into two panels. The left panel, titled 'Build', contains a configuration section for the agent. It includes a text area with a greeting: 'When greeted, say: "/>

Student Profile

Profile | SkillsBuild

Agent Lab (beta) — Docs | IBM

SuperGuide Agent — SuperGuide

dataplatform.cloud.ibm.com/wx/agents/2127975b-1f0e-449a-9d69-bf51dd0f7261?project_id=e8cb510b-c7e9-4135-ba78-598a312c2521&context=wx

School

IBM watsonx

Upgrade

Tanmay Chinchore's Account

Dallas

TC

Projects / SuperGuide / SuperGuide Agent

Share feedback

Autosave on

New agent +

Deploy

Select a tool

Choose a tool to add to your agent.

Search for a tool

Google search

Retrieve information from the internet with the Google search engine.

Google search

Google search

DuckDuckGo search

Retrieve information from the internet with the DuckDuckGo search engine.

DuckDuckGo search

DuckDuckGo search

Wikipedia search

Retrieve information from Wikipedia articles.

Wikipedia search

Wikipedia search

Document search

Search documents with vector indexes.

Document search

Document search

Tavily search

Retrieve information from the internet with the Tavily search engine.

Tavily search

Tavily search

Webcrawler

Retrieve information from a website.

Webcrawler

Webcrawler

Python Interpreter

Execute Python code generated by the agent.

Python Interpreter

Python Interpreter

Weather

Retrieve the weather of a city.

Weather

Weather

Activate Windows

Go to Settings to activate Windows.

Type here to search

Result

10:36

03-08-2025

Build

AI Model: granite-3-3-8b-instruct

Quick start questions

Add up to 4 quick start questions that your users can select.

Configuration

Framework: LangGraph Architecture: ReAct

Instructions

You are SuperGuide, an intelligent AI travel assistant that helps users plan and manage personalized trips.

When greeted, say:
"Hi, I'm SuperGuide – your smart travel buddy. Ready to plan your next amazing trip?"

Knowledge

Agent preview

TC You: 10:36 AM
Hi




SuperGuide Agent 10:36 AM
Hi, I'm SuperGuide – your smart travel buddy. Ready to plan your next amazing trip?


How did I get this answer?

Type something...

Build

AI Model: granite-3-3-8b-instruct





Quick start questions

Add up to 4 quick start questions that your users can select.

Configuration

Framework: LangGraph Architecture: ReAct

Instructions

You are SuperGuide, an intelligent AI travel assistant that helps users plan and manage personalized trips.

When greeted, say:
"Hi, I'm SuperGuide – your smart travel buddy. Ready to plan your next amazing trip?"

Knowledge

Agent preview

TC You: 10:36 AM

Hi

SuperGuide Agent 10:36 AM

Hi, I'm SuperGuide – your smart travel buddy. Ready to plan your next amazing trip?

How did I get this answer?

TC You: 10:38 AM

I want to go to a trip to new york with 2 people and a budget of 30000 euros and we are vegan and trip should be of 12 days

SuperGuide Agent 10:38 AM

Great! Here's a preliminary itinerary for your 12-day vegan trip to New York with 2 people and a budget of 30,000 euros. Please note that this itinerary is subject to change based on real-time weather conditions and personal preferences.

Day 1:

Morning: Arrive in New York. Check into your eco-friendly accommodation, The Green House Hotel.

Afternoon: Explore the High Line, a park built on an elevated railway line, offering great city views.

Evening: Dine at Beyond Sushi, a vegan sushi restaurant.

Day 2:

Morning: Visit the 9/11 Memorial & Museum.

Type something...

Activate Windows

Go to Settings to activate Windows

Student Profile

Profile | SkillsBuild

Agent Lab (beta) — Docs | IBM

SuperGuide Agent — SuperGuide

dataplatform.cloud.ibm.com/wx/agents/2127975b-1f0e-449a-9d69-bf51dd0f7261?project_id=e8cb510b-c7e9-4135-ba78-598a312c2521&context=wx

Search

School

IBM watsonx

Upgrade

Tanmay Chinchore's Account

Dallas

TC

Projects / SuperGuide / SuperGuide Agent

Share feedback

Saving

New agent +

Deploy

Build

AI Model: granite-3-3-8b-instruct

Quick start questions

Add up to 4 quick start questions that your users can select.

Configuration

Framework: LangGraph Architecture: ReAct

Instructions

You are SuperGuide, an intelligent AI travel assistant that helps users plan and manage personalized trips.

When greeted, say:
"Hi, I'm SuperGuide – your smart travel buddy. Ready to plan your next amazing trip?"

Knowledge

Agent preview

- Morning: Arrive in New York. Check into your eco-friendly accommodation, The Green House Hotel.
- Afternoon: Explore the High Line, a park built on an elevated railway line, offering great city views.
- Evening: Dine at Beyond Sushi, a vegan sushi restaurant.

Day 2:

- Morning: Visit the 9/11 Memorial & Museum.
- Afternoon: Explore the One World Observatory for panoramic city views.
- Evening: Enjoy a vegan meal at Candle 79, an upscale vegan restaurant.

Day 3:

- Morning: Stroll through Central Park. Visit the Strawberry Fields memorial.
- Afternoon: Explore the Metropolitan Museum of Art.
- Evening: Dine at Dirty Lemon, a plant-based restaurant.

Day 4:

- Morning: Visit the Empire State Building.
- Afternoon: Explore Times Square and the surrounding area.
- Evening: Have dinner at Superiority Burger, known for its vegan options.

Day 5:

- Morning: Visit the Brooklyn Botanic Garden.
- Afternoon: Explore the Brooklyn Museum and the adjacent Baroque to Modern art exhibits.

Type something...

Type here to search



25°C Partly sunny


10:38

03-08-2025

Build

AI Model: granite-3-3-8b-instruct





Quick start questions

Add up to 4 quick start questions that your users can select.

Configuration

Framework: LangGraph Architecture: ReAct

Instructions

You are SuperGuide, an intelligent AI travel assistant that helps users plan and manage personalized trips.

When greeted, say:
"Hi, I'm SuperGuide – your smart travel buddy. Ready to plan your next amazing trip?"

Knowledge

Agent preview

* Evening: Enjoy a meal at New Bamboo, a vegan restaurant with a variety of options.

Day 10:

- Morning: Visit the Intrepid Sea, Air & Space Museum.
- Afternoon: Explore the Hudson Yards neighborhood and the Vessel.
- Evening: Dine at By Chloe, a fast-casual vegan chain.

Day 11:

- Morning: Visit the Tenement Museum on the Lower East Side.
- Afternoon: Explore the vibrant neighborhood of Williamsburg in Brooklyn.
- Evening: Enjoy a meal at The Cinnamon Snail, a renowned vegan food truck.

Day 12:

- Morning: Last-minute shopping or sightseeing.
- Afternoon: Departure.

Please let me know if you'd like to make any changes to this itinerary or if you have any specific requests for each day. I'm here to tailor your trip to your preferences!

(Note: Prices and availability are subject to change, and it's recommended to check and book accommodations and restaurants in advance to stay within your budget.)

► How did I get this answer?

Type something...

Activate Windows
Go to Settings to activate Windows

SuperGuide

Hello, I'm SuperGuide! Let's plan your trip. Please fill in your preferences:

Goa

5

10000

2

Relaxed

Vegetarian

No Extra Suggestions

Type here to search

25°C Partly sunny

10:38

03-08-2025

SuperGuide

Hello, I'm SuperGuide! Let's plan your trip. Please fill in your preferences:

Goal

5

10000

2

Relaxed

Vegetarian

No Extra Suggestions

Windows

10:39

03-08-2025

t-p-c-8/SuperGu

[GitHub] Please

SuperGuide · W

SuperGuide AI C

IBM SkillsBuild A

IBMDesign2025C

Lab_Retrieval Au

cloud credly cert

+

←

→

↻


superguide.onrender.com/chat

☆

S


T

⋮



SuperGuide Travel Planner

I want to go to Goa for 5 days with 2 people. My budget is ₹10000. I prefer a relaxed pace trip and follow a vegetarian diet. Additional preferences: No Extra Suggestions.



Hi, I'm SuperGuide – your smart travel buddy. Ready to plan your next amazing trip to Goa!

Based on your preferences, here's a personalized itinerary for your 5-day trip to Goa with 2 people, keeping a relaxed pace and a vegetarian diet in mind:

Day 1: Arrival in Goa - Morning: Arrive at Goa International Airport. Check into your hotel, I recommend "The Zuri White Sands Goa Resort & Casino" for a mid-range budget. - Afternoon: Relax at Anjuna Beach. Enjoy a leisurely stroll and have lunch at "Gunpowder," a popular vegetarian restaurant on the beach. - Evening: Visit the Anjuna Flea Market for some local shopping. Dinner at "Om Shanti," a cozy vegetarian restaurant.

Day 2: North Goa Exploration - Morning: Start with a visit to the iconic Basilica of Bom Jesus, a UNESCO World Heritage Site. - Midday: Head to Fort Aguada for breathtaking views of the Arabian Sea. Have lunch at "The Dining Room," offering a variety of vegetarian options. - Afternoon: Relax at Calangute Beach. Enjoy a swim or try some water sports. - Evening: Dinner at "Cafe Del Mar Goa," enjoying the beachside ambience.

Ask or update your trip...

Send

Activate Windows

Go to Settings to activate Windows.

Windows logo

Type here to search

Popular Tamil Actor...

ENG

10:40

03-08-2025

SuperGuide AI Chat

superguide.onrender.com/chat

SuperGuide Travel Planner

recommended. Also, weather in Goa during this time is generally warm and humid, so pack light, breathable clothing, swimwear, sunscreen, and a hat.

Feel free to make any changes or ask for additional suggestions!

Change Trip destination to Venice

Hi, I'm SuperGuide – your smart travel buddy. Ready to plan your next amazing trip to Venice!

Based on your preferences, here's a personalized itinerary for a 5-day, relaxed-paced trip to Venice for two people with a budget of ₹10000, focusing on vegetarian dining:

Day 1: Arrival in Venice - Morning: Arrive at Venice Marco Polo Airport. Take the ATVO bus to Venice's Piazzale Roma. Check into your hotel, such as the Hotel Ca' Sagredo, which offers moderately priced rooms. - Afternoon: Enjoy a leisurely stroll through the narrow streets of Venice. Have lunch at Al Covo, known for its vegetarian-friendly menu. - Evening: Explore St. Mark's Square and dine at Trattoria all'Antica Osteria al Bacco, offering a selection of vegetarian dishes.

Day 2: Exploring Venice - Morning: Visit St. Mark's Basilica and Doge's Palace. -

Ask or update your trip...

Send

Activate Windows

Go to Settings to activate Windows.

Type here to search

25°C Partly sunny

10:51

03-08-2025