

## Online Appendix

### Tables

TABLE A1:

POISSON REGRESSION OF DECREASE IN NUMBER OF FOREIGNER ENTRIES TO USA DUE TO  
ELECTION, TRAVEL BAN, COURT UPHOLDING BAN), NOVEMBER 2014-SEPTEMBER 2017 WITH MONTH  
AND MONTH\*TREATMENT INTERACTIONS (N=193,320,827 (COUNTRY), N=220,148,307 (CONTINENT))

	elect	SE	const	SE	ban	SE	const	SE	court	SE	const	SE
Total	0.01	0.00	15.52	0.00	-0.06	0.00	15.52	0.00	-0.06	0.00	15.52	0.00
Europe	-0.02	0.00	13.57	0.00	-0.08	0.00	13.56	0.0003	-0.08	0.00	13.56	0.00
Latin America (Excl. Mexico)	-0.09	0.00	13.32	0.00	-0.29	0.00	13.29	0.00	-0.29	0.00	13.29	0.00
Asia	0.14	0.00	13.58	0.00	-0.03	0.00	13.73	0.0006	-0.03	0.00	13.74	0.00
Middle East	-0.05	0.00	11.57	0.00	-0.03	0.00	11.55	0.00	-0.03	0.00	11.55	0.00
Africa	-0.08	0.00	10.41	0.00	-0.37	0.01	10.39	0.00	-0.37	0.01	10.39	0.00
Oceania	-0.02	0.00	11.72	0.00	-0.08	0.00	11.71	0.00	-0.08	0.00	11.71	0.00
Canada	0.01	0.00	13.20	0.01	-0.05	0.00	14.20	0.00	0.05	0.00	14.20	0.00
Mexico	0.00	0.00	14.21	0.00	-0.05	0.00	14.21	0.00	-0.05	0.00	14.21	0.00
France	-0.04	0.00	12.29	0.00	-0.05	0.00	11.26	0.00	-0.05	0.00	12.28	0.00
Germany	-0.05	0.00	11.57	0.00	0.00	0.00	11.55	0.00	-0.03	0.00	11.55	0.00
Ireland	0.03	0.01	9.98	0.00	0.06	0.01	9.99	0.00	0.06	0.01	9.99	0.00
Italy	0.09	0.00	10.93	0.00	-0.10	0.00	10.97	0.00	-0.10	0.00	10.97	0.00
Netherlands	-0.01	0.01	10.43	0.00	-0.09	0.01	10.42	0.00	-0.09	0.01	10.42	0.00
Russia	-0.20	0.01	10.08	0.00	-0.40	0.01	10.01	0.00	-0.40	0.01	10.02	0.00
Spain	0.18	0.01	10.57	0.00	0.00	0.00	10.63	0.00	0.00	0.00	10.63	0.00
Sweden	-0.01	0.01	10.51	0.00	-0.17	0.01	10.51	0.00	-0.17	0.01	10.51	0.00
Switzerland	-0.20	0.01	10.07	0.00	-0.16	0.00	10.01	0.00	-0.16	0.01	10.01	0.00
United Kingdom	-0.04	0.00	12.29	0.00	-0.11	0.00	12.28	0.00	-0.11	0.00	12.28	0.00
India	0.10	0.00	11.33	0.00	-0.17	0.00	11.37	0.00	-0.17	0.00	11.37	0.00
Japan	-0.02	0.00	12.49	0.00	-0.12	0.00	12.48	0.00	-0.12	0.00	12.48	0.00
South Korea	0.17	0.00	12.04	0.00	0.30	0.00	12.10	0.00	0.30	0.00	12.10	0.00
China	0.29	0.00	12.44	0.00	-0.05	0.00	12.55	0.00	-0.05	0.00	12.55	0.00
Taiwan	0.20	0.01	10.48	0.00	0.03	0.01	10.55	0.00	-0.03	0.01	10.55	0.00
Australia	-0.04	0.38	11.56	0.00	-0.08	0.00	11.54	0.00	-0.08	0.00	11.54	0.00
Argentina	0.13	0.00	11.10	0.00	-0.44	0.00	11.15	0.00	-0.44	0.00	11.15	0.00
Brazil	-0.28	0.00	12.30	0.00	-0.25	0.00	12.22	0.00	-0.24	0.00	12.22	0.00
Colombia	-0.08	0.00	10.96	0.00	-0.30	0.01	10.92	0.00	-0.30	0.01	10.92	0.00

Notes: all variables significant at  $p < 0.001$  level (two-tailed tests), SE=standard error

### Figures

#### Figure 1:

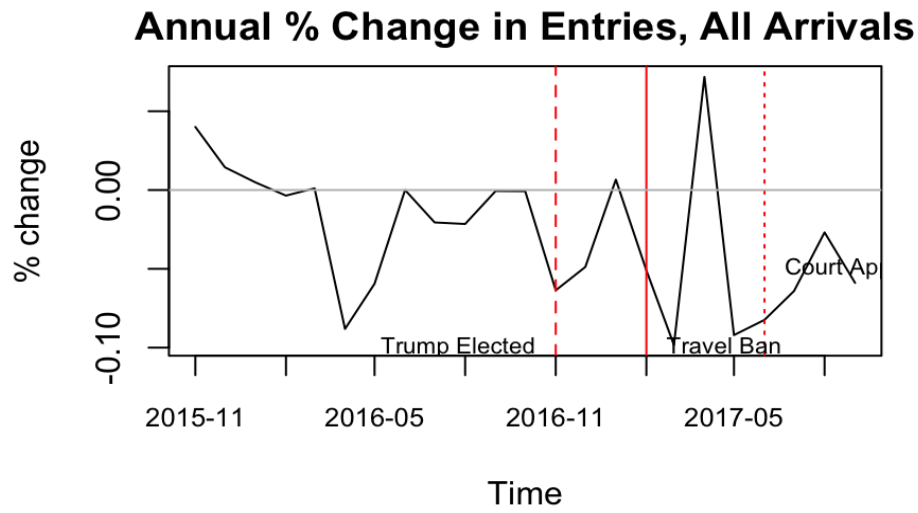


Figure 2:

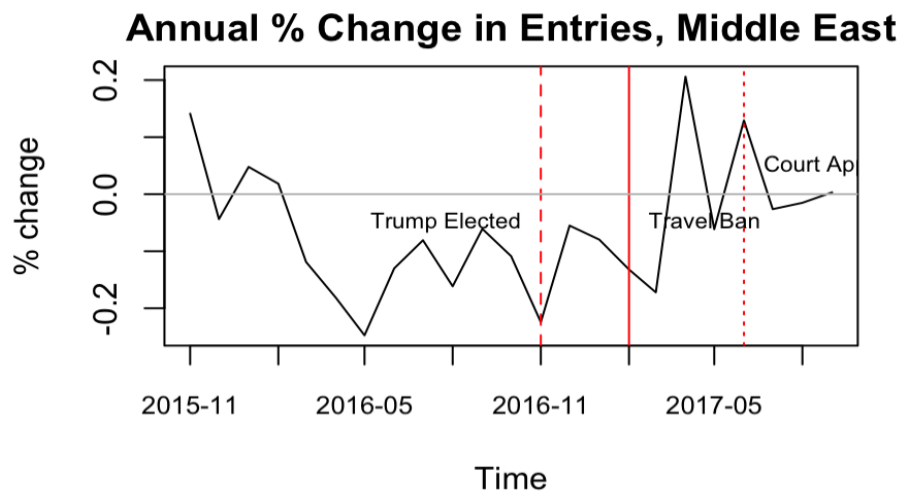
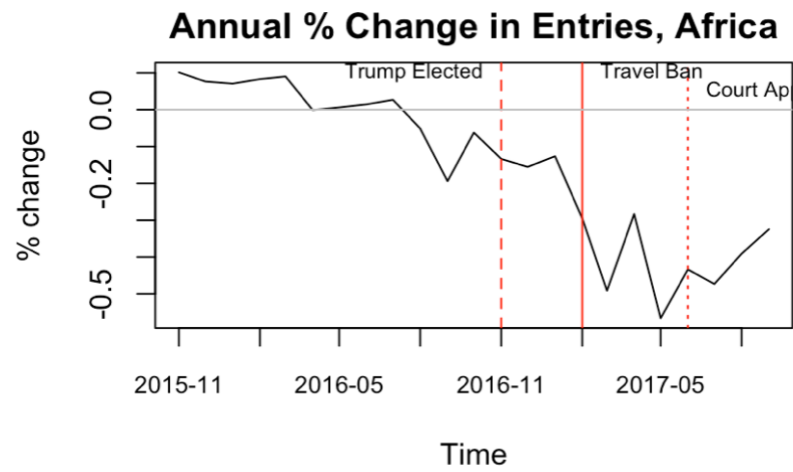
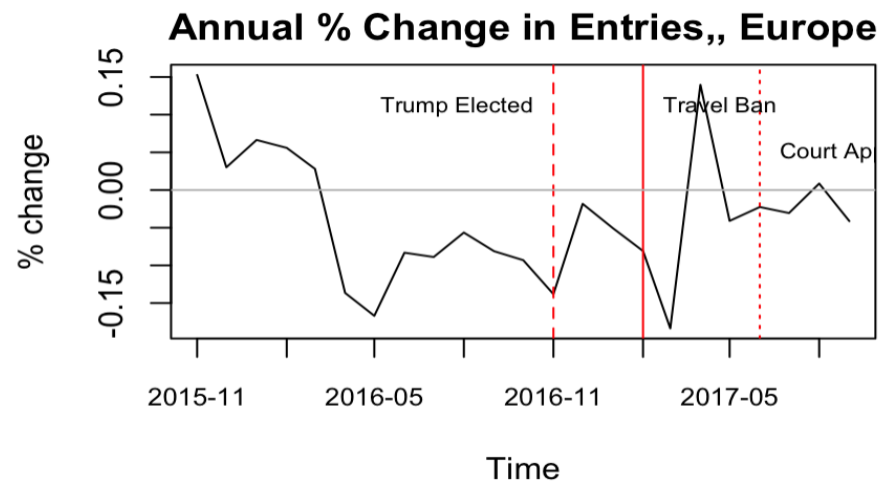


Figure 3:



**Figure 4:**



**Figure 5:**

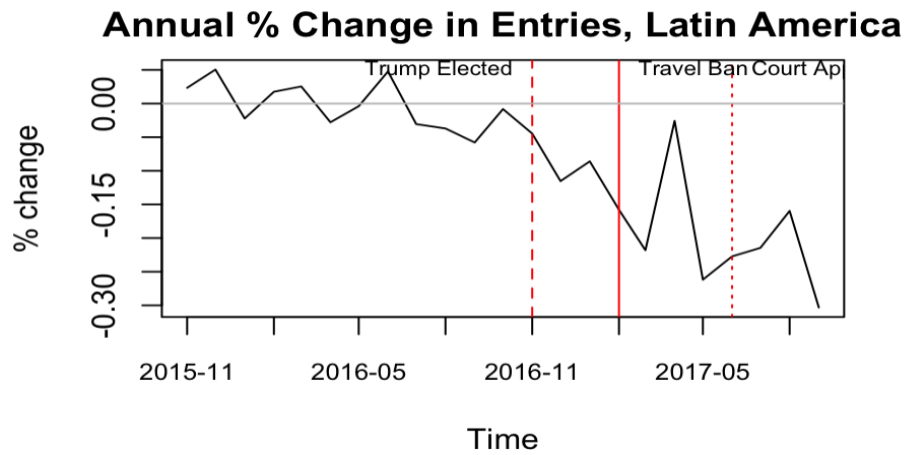


Figure 6:

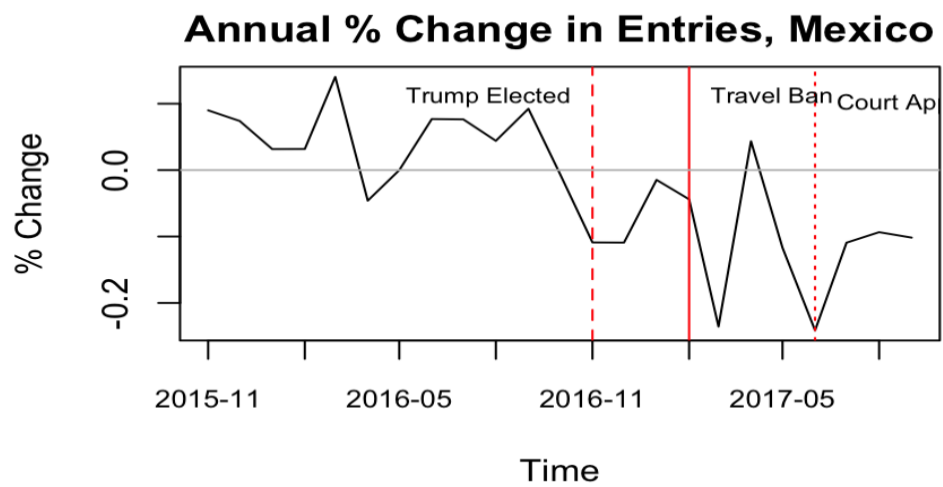
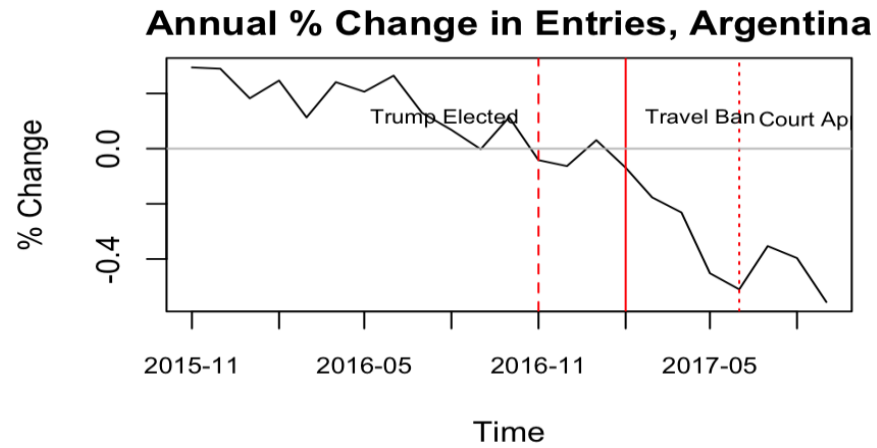
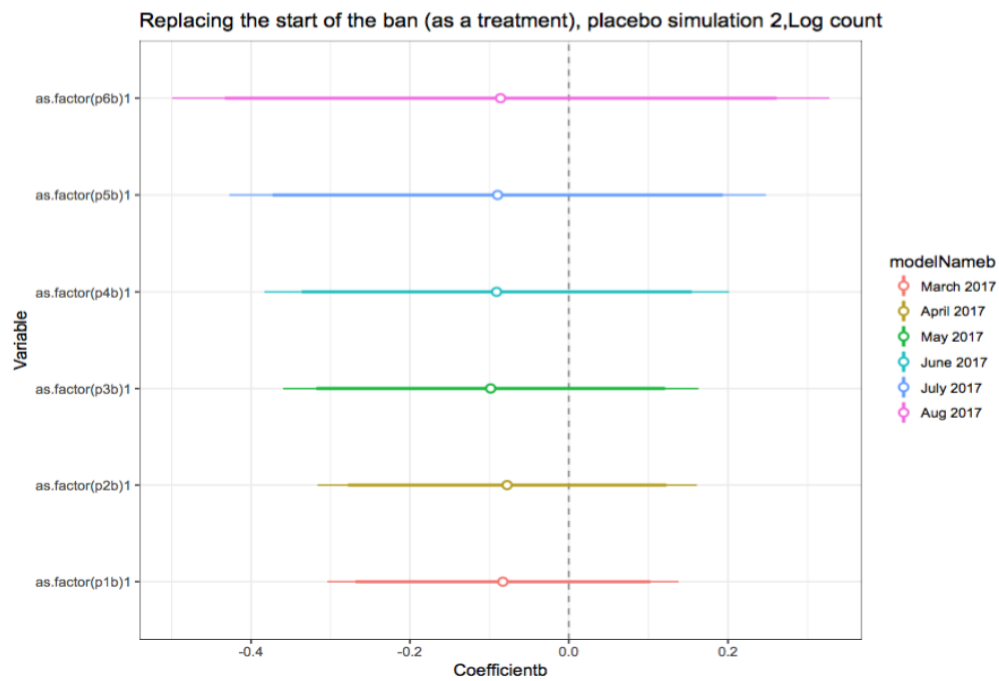


Figure 7:



**Figure 8. Placebo graphs of Election, simulations of the month starting date of the treatment:**



**Figure 9: Placebo graphs of Ban, simulations of the month starting date of the treatment**

