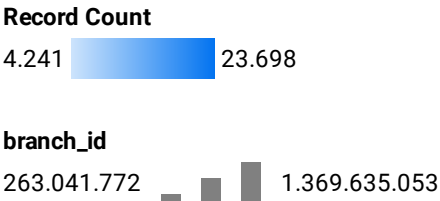
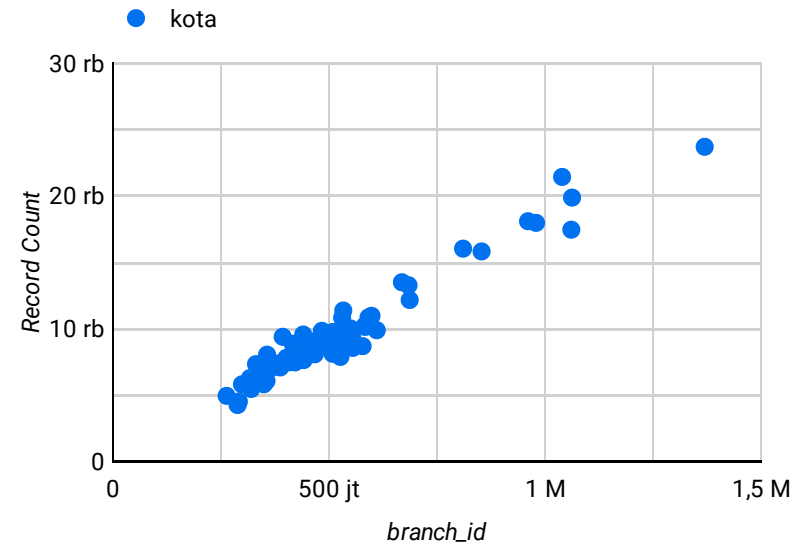
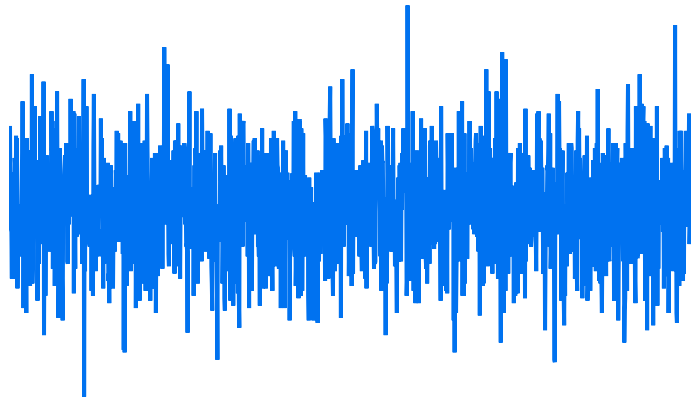


DASHBOARD PERFORMANCE ANALYTICS

transaction_id Record Count ▾		
1.	TRX9843596	1
2.	TRX7155351	1
3.	TRX9519001	1
4.	TRX6030577	1
5.	TRX9141033	1
6.	TRX9462816	1
7.	TRX9654415	1
8.	TRX3967951	1
9.	TRX9803912	1
10.	TRX4742164	1
11.	TRX5022925	1
12.	TRX8132922	1
13.	TRX3572915	1
14.	TRX8034100	1
15.	TRX2967006	1
16.	TRX4662458	1
17.	TRX3678735	1
18.	TRX9457881	1
19.	TRX5047169	1
20.	TRX9173715	1
21.	TRX1911013	1
22.	TRX4093521	1
23.	TRX2052994	1



date / branch_id			
kota	3 Mei 2022	28 Nov 2023	22 Nov 2022
Subang	1.208.366	1.172.900	1.116.028
Purwakarta	661.627	788.870	605.517
Sukabumi	909.753	788.374	645.417
Garut	1.302.040	1.069.084	744.382
Ciamis	841.857	498.393	572.640
Semarang	568.971	663.828	671.573
Karawang	882.340	654.723	621.197
Tasikmalaya	528.911	780.146	507.090
Cerentale	600.561	736.157	582.440