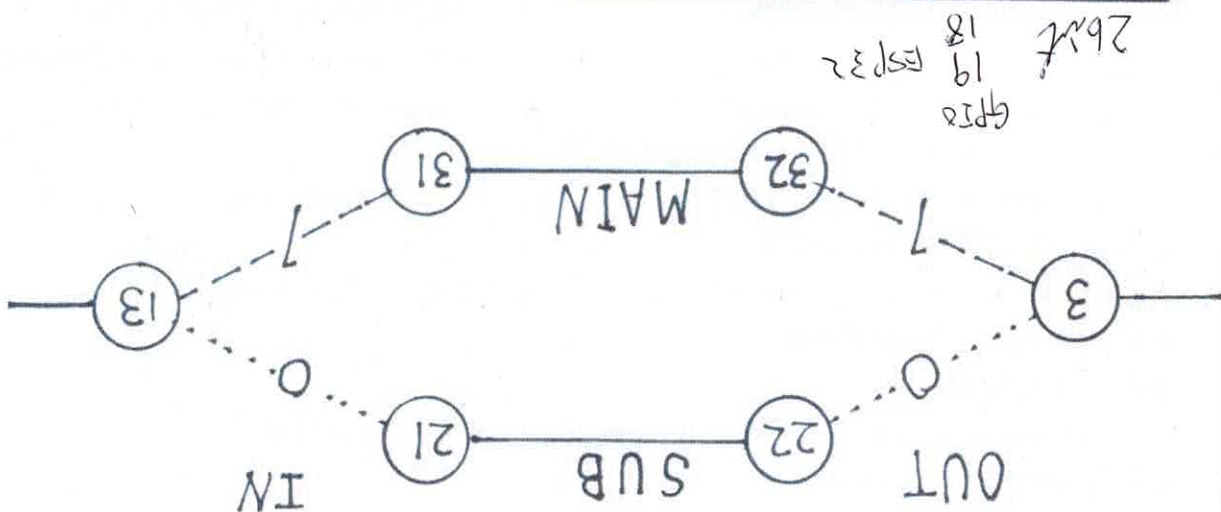




シオラマ「サーボ制御変更」に伴う、新制御線割付



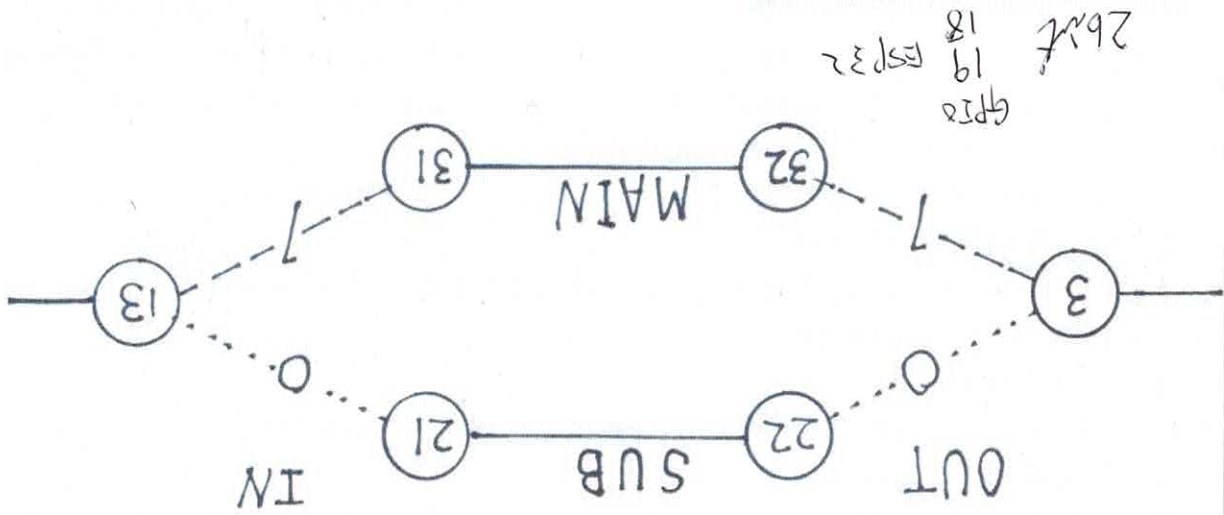
| NUM. | OUT | IN |
|------|------|------|
| 0 | SUB | SUB |
| 1 | SUB | MAIN |
| 2 | MAIN | SUB |
| 3 | MAIN | MAIN |

| Arduino Pin No. | 18 | 19 | 21 |
|---------------------|----------------------------|----------------------------|---|
| Mega2560 Pin No. | 46 | 45 | 43 |
| Function | I/O PD3 | I/O PD2 | INTφ |
| Note. | Low=0: SUB High=1: MAIN | Low=0: SUB High=1: MAIN |  |


MEGA
GPIO ←

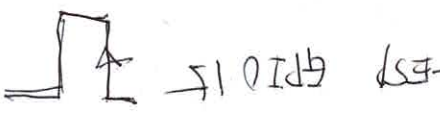
ESP GPIO 15 

シオラマ「サーボ制御変更」に伴う、新制御線割付



| NUM. | OUT | IN |
|------|------|------|
| 0 | SUB | SUB |
| 1 | SUB | MAIN |
| 2 | MAIN | SUB |
| 3 | MAIN | MAIN |

| Arduino Pin No. | 18 | 19 | 21 |
|---------------------|----------------------------|----------------------------|---|
| Mega2560 Pin No. | 46 | 45 | 43 |
| Function | I/O PD3 | I/O PD2 | INTφ |
| Note. | Low=0: SUB High=1: MAIN | Low=0: SUB High=1: MAIN |  |



MEGA
GPIO