



LESSONS 5-6

TALK TO ME IN KOREAN BASED LEARNING

-LEVEL 1-



Verbs & Structure

한국

- **이에요** (i-e-yo)

- **예요** (ye-yo)

- English structure - [be] + ABC

- It is ABC/I am ABC

- Korean structure - ABC + [be]

- ABC예요 - It is ABC/I am ABC

Conjugation:

- Final letter of word is **consonant** you + **이에요** (i-e-yo) on the end.

- Final letter of word is **vowel** you + **예요** (ye-yo) on the end.


any comments or advice from anyone please feel free at the end of this slide to add on

영어

- To be

- To be

They mean the same thing but English verbs come before the subject and Korean verbs come after the subject





Examples

- 물 (mul)
- 물이에요 (mul ieyo)
- 가방 (ga bang)
- 가방이에요 (ga-bang ieyo)
- 학교 (hag-gyo)
- 학교예요 (hag-gyo yeyo)
- 뭐 (mwo)
- 뭐예요? (mwo yeyo)


- Water
- It is water
- Bag
- It is a bag
- School
- It is a school
- What
- What is it/that?



any comments or advice from anyone please feel free at the end of this slide to add on



Sample Dialogue



장난감 (jang-nan-kkam) = Toy

- 뭐예요? (mwo yeyo)
- 장난감이예요. (jang-nan-kkam ieyo)
- 장난감이예요? (jang-nan-kkam ieyo)
- What is it?
- It's a toy
- Is it a toy?

any comments or advice from anyone please feel free at the end of this slide to add on



Verbs & Structure



- 이거 (i-geo) - This/this one

There is current and old 한글. This means that over time due to ease of pronunciation some letters have been dropped for example:

이것 (i-geot) - the older version, has ㅈ

이거 (i-geo) - the current version, does not have ㅈ


- 책이에요 (chaeg-ieyo)

- Book

- 이거 책이에요 (i-geo chaeg-ieyo)

- This is a book

any comments or advice from anyone please feel free at the end of this slide to add on





Examples

- 물 (mul)
- 이거 물이에요 (i-geo mul ieyo)
- 커피 (keo-pi)
- 이거 커피예요 (i-geo keo-pi-yeyo)
- 사전 (sa-jeon)
- 이거 사전이에요 (i-geo sajeon-ieyo)
- 카메라 (kamerla)
- 이거 카메라예요 (igeo kamerlayeyo)

- Water
- This is water
- Coffee
- This is coffee
- Dictionary
- This is a dictionary
- Camera
- This is a camera



any comments or advice from anyone please feel free at the end of this slide to add on



Sample Dialogue

- 이거 뭐예요? (i-geo mwo-yeyo) - What is this?
- 이거 뭐예요? (i-geo mwo-yeyo)
- 이거 물이에요 (i-geo mul ieyo)
- 이거 뭐예요? (i-geo mwo-yeyo)
- 이거 카메라예요 (igeo kamerlayeyo)
- 이거 뭐예요? (i-geo mwo-yeyo)
- 아니요. 이거 물이에요 (aniyo i-geo mul ieyo)
- 네, 맞아요. 이거 커피예요 (ne, maj-ayo. i-geo keo-pi-yeyo)
- What is this?
- This is water
- What is this?
- This is a camera
- Is this coffee?
- No. This is water
- Yes, that is right. This is coffee



any comments or advice from anyone please feel free at the end of this slide to add on



Sample Dialogue

- 볼펜 (bal-pen) - Ballpoint pen
- 샤프 (sya-peu) - Mechanical pencil
- 이거는요 (igeo-neun-yo) - How about this?



- 이거 볼펜이에요? (igeo balpen-ieyo)
- 아니요. 샤프예요. (aniyo. sya-peu-yeyo)
- 이거는요 볼펜이에요? (igeo-neunyo balpen-ieyo)
- 네, 볼펜 맞아요. (ne, bol-pen maj-ayo)
- Is this a ballpoint pen?
- No. It is a mechanical pencil.
- How about this? Is it a ballpoint pen?
- Yes, that is a ballpoint pen.

any comments or advice from anyone please feel free at the end of this slide to add on



Word of the Week



Support/Encouragement


화이팅
hwai-ting





Recommended Homework

- For next session try to revise:
- What you have learnt today.
- Memorize the alphabet. This will help in future sessions where we will be using more 한글 lettering.
- Practice pronunciation of letters and words we have learnt today.
- Practice these words in short sentences alone or try with other people.



Any improvements for future sessions please let me know!