

README

- environment

lubuntu 16.10, MongoDB:3.2.19, Tomcat:8.5, eclipse:Oxygen.1 Release (4.7.1)

- MVC model

M: MongoBeans.java

V&C: MongoController(Update, Insert, Delete, Search).java and

MongoShowViewing.java and MongoShowRank.java and showGraph.jsp

Processing: MongoProcessing(Update, Insert, Delete, Search)

DBConnect: MongoDB.java

WebPage: index.html

- How to use this Web applicationo.

At first, you need to execute “/WebContent/WEB-INF/index.html” with Tomcat.(I used Tomcat version8.5).

Update

title:

year:

duration:

natio:

name:

age:

Delete

title:

```
• { "_id" : { "$oid" : "5a228f801b16ad9c997ac2c3"}, "title" : "japon", "year" : "12", "duration" : "21", "natio" : "21", "actor" : { "name" : null, "age" : "21" }}
```

title:

year:

duration:

Update

age:

title:

year:

duration:

natio:

name:

age:

Then you will get an information like below.

```
• { "_id" : { "$oid" : "5a23ecbd4ff6fd30dfcbed63"}, "title" : "Japon", "year" : "2017", "duration" : "55", "natio" : "JP", "actor" : { "name" : "Morioka", "age" : "24" }}
```

2.Delete

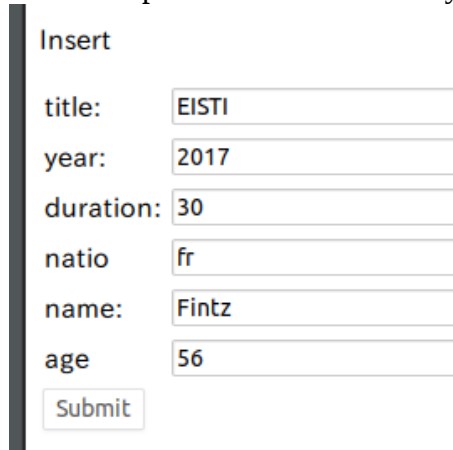
You need to put a title title that you want to delete and submit, then you can delete the film.

Delete

title:

3. Update

You need to put an information that you want to add to the data base and submit.

A screenshot of a web form titled "Insert". It contains six input fields with labels "title:", "year:", "duration:", "natio", "name:", and "age". The fields contain the values "EISTI", "2017", "30", "fr", "Fintz", and "56" respectively. Below the fields is a "Submit" button.

Insert

title:

year:

duration:

natio

name:

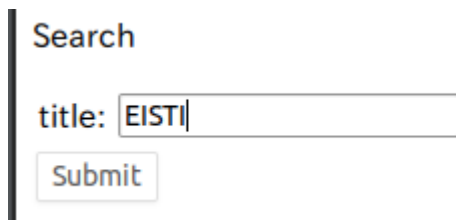
age

Then you will see like this line at the bottom.

- { "_id": { "Soid": "5a23e9f4486aca8901e670d4"}, "title": "EISTI", "year": "2017", "duration": "30", "natio": "fr", "actor": { "name": "Fintz", "age": "56" }}

4. Search

You need to put a title that you want to search like below and submit.

A screenshot of a web form titled "Search". It contains one input field with the label "title:" and the value "EISTI". Below the field is a "Submit" button.

Search

title:

Then you can get a screen like below.

Served at: /MongodbProjectServed at: /MongodbProject

The following inormation was saved:

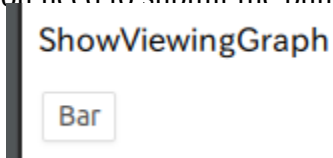
- Title: EISTI
- Year: 2017
- Nation: 30
- Duration: 30
- name: null
- age: null

If you do search, the view number of the film will be increased.

This view number is used for “Display the number of views per movie (Bar chart)” and “Display the average ranking per movie”.

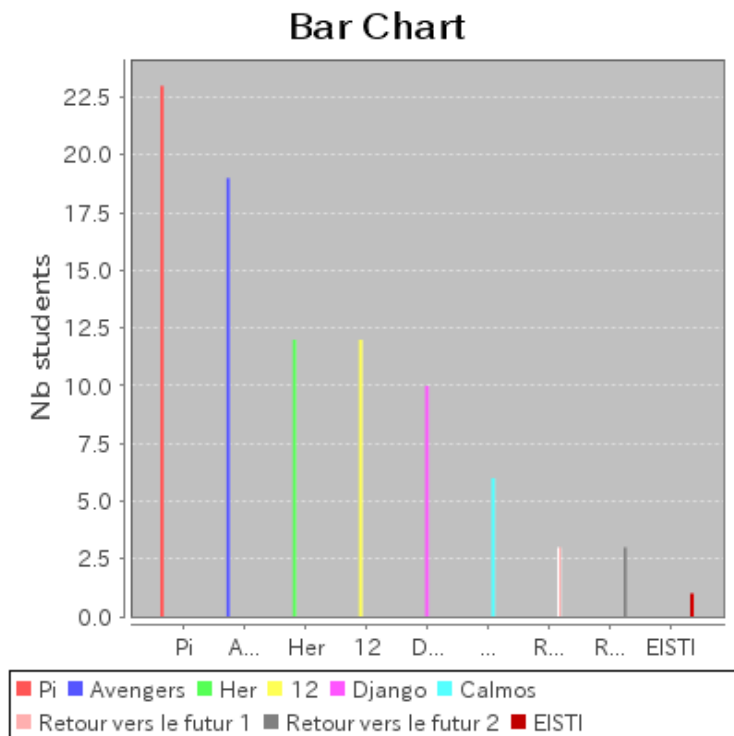
5. Display the number of views per movie (Bar chart)

You need to submit the button of Bar like below.

A screenshot of a web form titled "ShowViewingGraph". It contains one button labeled "Bar".

ShowViewingGraph

Then you can get a graph like below.



6. Display the average ranking per movie

You need to push a button of submit to calculate a average ranking like below.

ShowAverageRanking

Submit

Then you can get an average ranking like below.

Served at: /MongodbProject

Average Ranking:

- 16.726027397260275