

- Store_Location
- Airport
- Commercial
- Downtown
- Residential

- Select Value
- Profits
- Quantity
- Revenue

Total Revenue

14.4M

YTD : 6.96M

PYTD : 5.32M

YTD vs PYTD : 2M ▲ 30.86%

Total Profit

4.0M

YTD : 1.8M

PYTD : 1.6M

YTD vs PYTD : 252K ▲ 16.04%


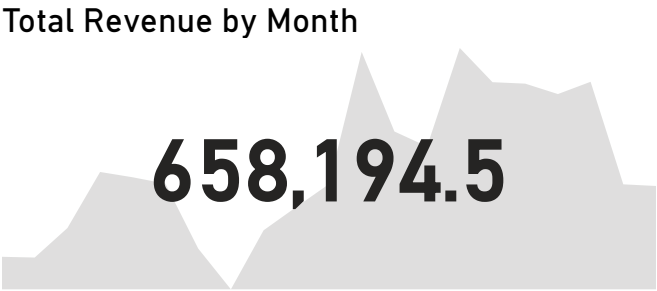

Total Quantity

1.1M

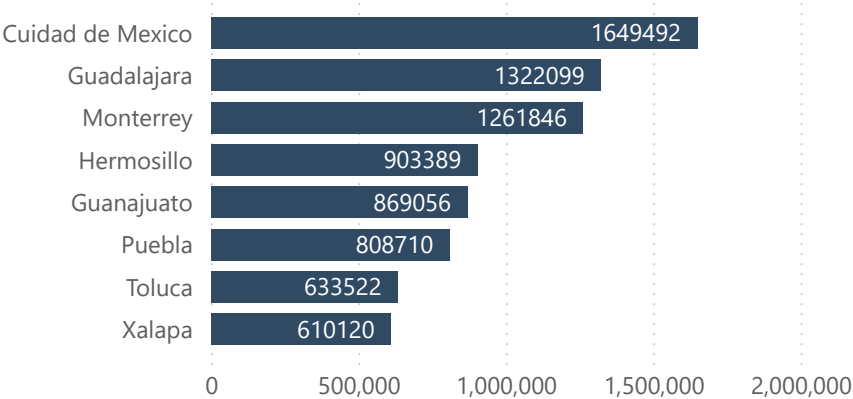
YTD : 541K

PYTD : 384K

YTD vs PYTD : 157K ▲ 40.75%



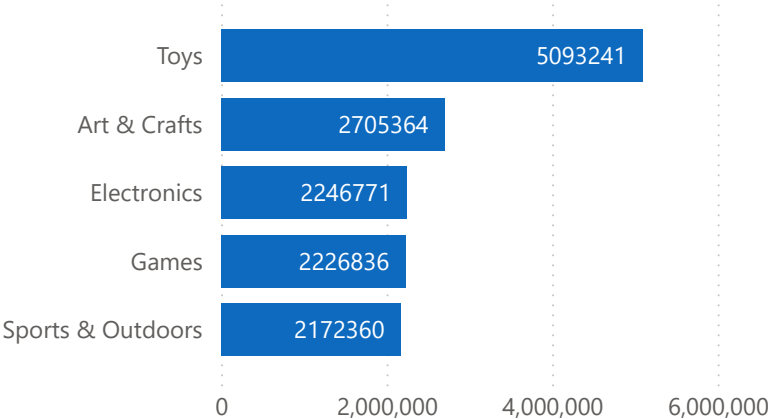
Total Revenue | City



Total Revenue | Month



Total Revenue | Product Category



Total Revenue | Store Location | Month

