

# Transaction Report

Date  
All

Q4 Q3 Q2 Q1

F M

Low Mediu... High

57M

Revenue

46M

Transaction Amt.

667.2K

Transaction Volume

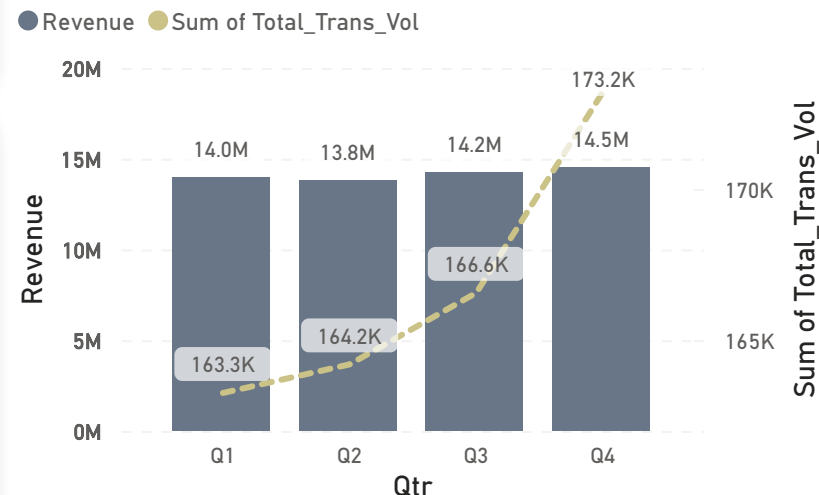
7.98M

Interest

Card Category Revenue Total Trans. Amt. Interest Earned

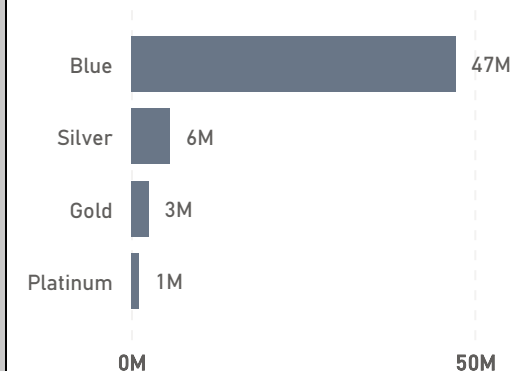
Blue	47188612	37840749	66,14,172.62
Gold	2533682	2091362	3,84,755.16
Platinum	1135608	953314	1,61,629.05
Silver	5659109	4647596	8,21,922.98
Total	56517011	45533021	79,82,479.81

## Revenue with Transaction Volume

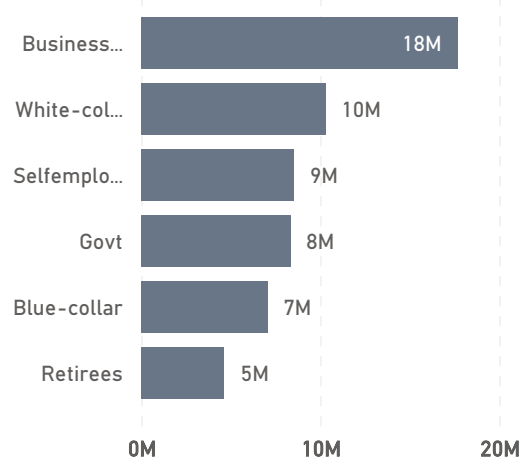


Gold Silver Blue Platinum

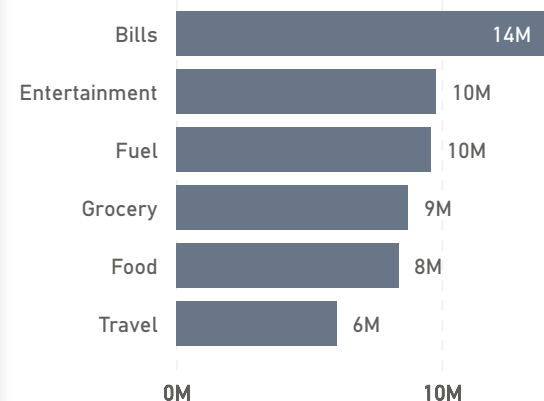
## Revenue by Card Type



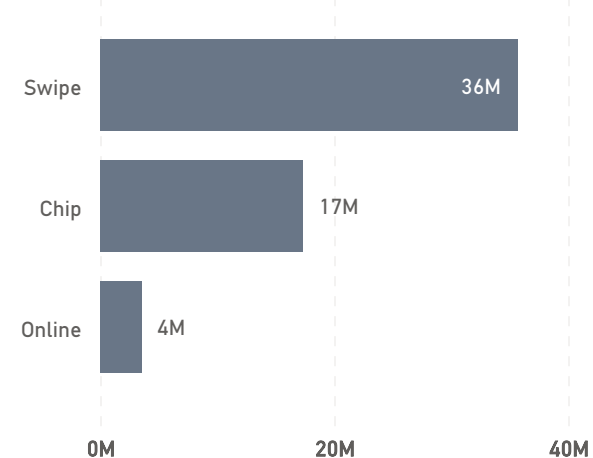
## Revenue by Occupation



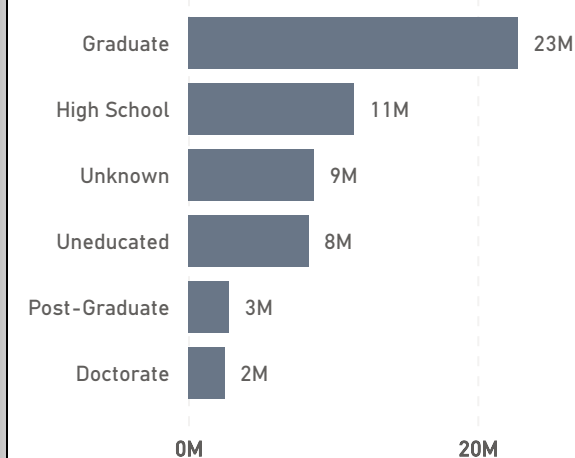
## Revenue by Expenditure Type



## Revenue by Payment Mode



## Revenue by Education Level



# Transaction Report

Date

All

Q4

Q3

Q2

Q1

Gold

Silver

Blue

Platinum

M

31M

F

26M

57M

Revenue

46M

Transaction Amt.

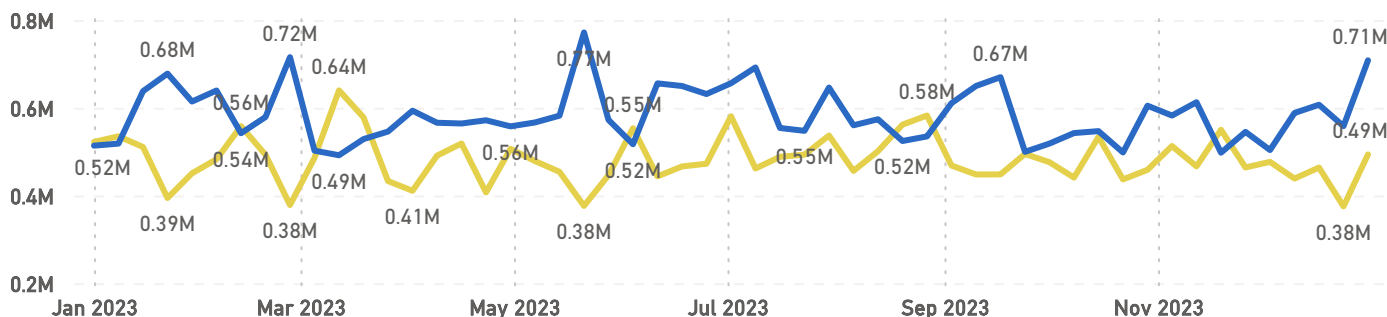
57.1K

Average Income

3.19

Avg. Satisfaction Score

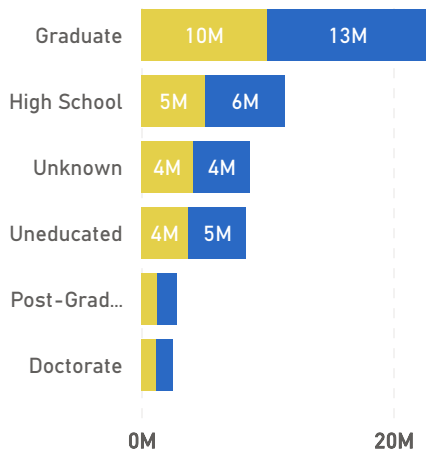
## Revenue by Week



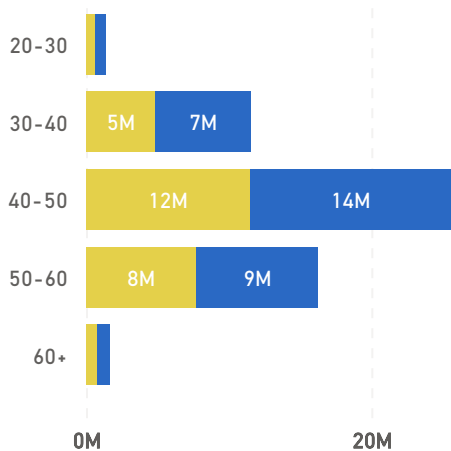
## Customer\_Job Revenue Avg. Income Interest Earned

Customer_Job	Revenue	Avg. Income	Interest Earned
Blue-collar	7040606	45776.41	9,67,751.42
Businessman	17697472	98372.32	25,84,604.01
Govt	8335534	58452.21	11,82,230.84
Retirees	4617448	49323.37	6,41,692.22
Total	56517011	57087.32	79,82,479.81

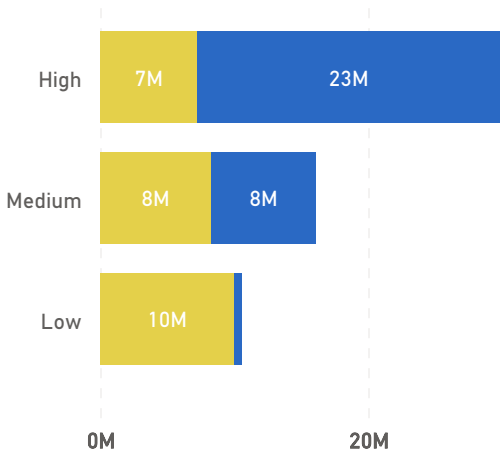
## Revenue by Education



## Revenue by Age Group



## Revenue by Income



## Top 5 States

