



# **Massachusetts General Hospital (MGH) Analysis Report**

# PATIENT DEMOGRAPHICS

Male

494



Female

480



Married

784



Single

190



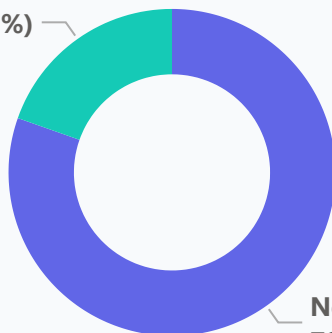
Filter by City

All




## Patients by Ethnicity

Hispanic 191 (19.61%)



Non-Hispanic  
783 (80.39%)

## Patients by Race

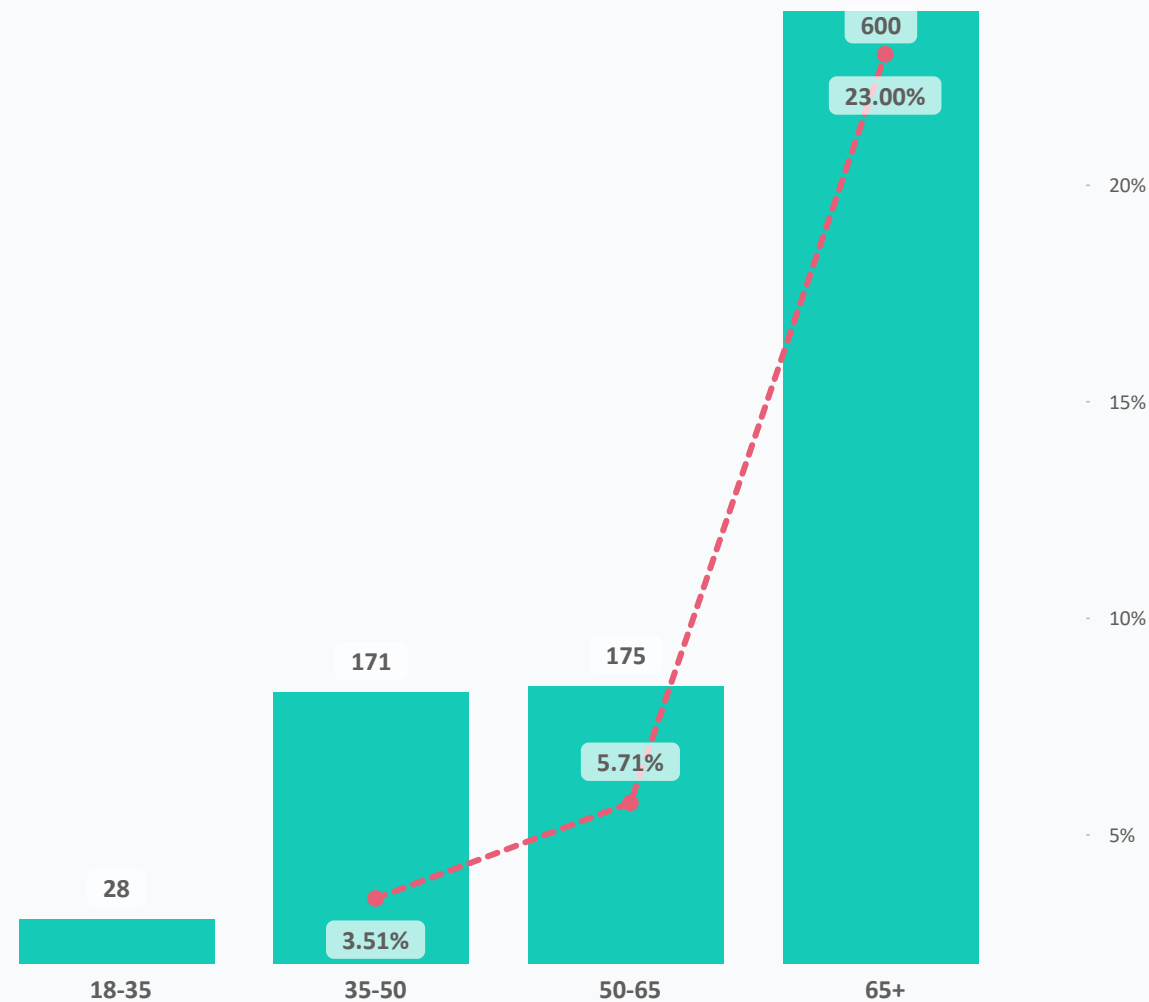


974

Total Patients

## Patients and Mortality Rate by Age Group

Total Patients Mortality Rate%



# PAYERS & ENCOUNTERS

Total Encounters

28K

Total claimed cost

\$101.51M

Avg. claimed cost


\$3.64K

Filter by Year

All

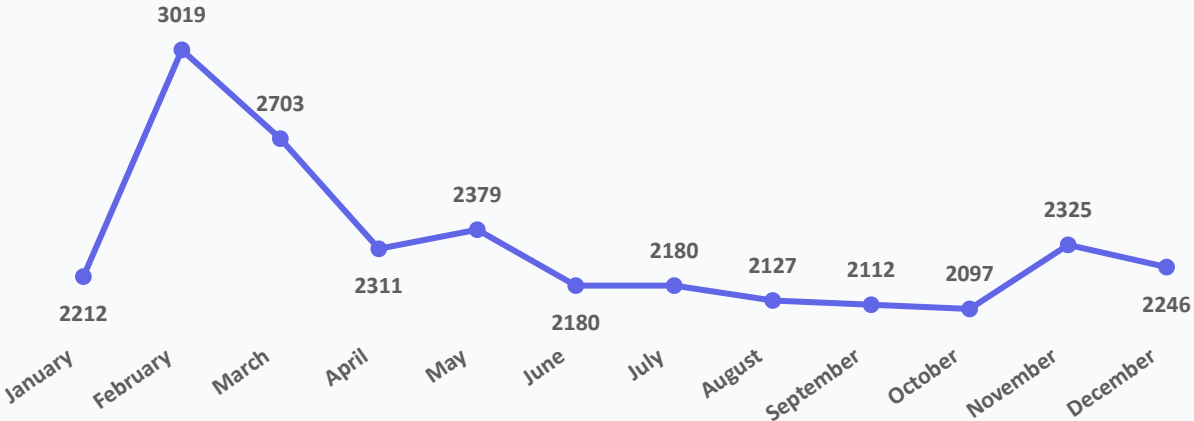


## Payers per Encounters



Name	Total Encounters	Total claim cost	Avg. claim cost
NO_INSURANCE	8807	\$4,92,59,290.16	\$5,593.20
Medicare	11371	\$2,46,47,228.89	\$2,167.55
Medicaid	1443	\$89,54,131.02	\$6,205.22
Humana	1084	\$35,43,921.36	\$3,269.30
Blue Cross Blue Shield	925	\$30,02,166.01	\$3,245.58
Anthem	704	\$29,82,715.05	\$4,236.81
Aetna	936	\$25,89,956.10	\$2,767.05
UnitedHealthcare	900	\$25,63,507.98	\$2,848.34
Cigna Health	809	\$24,24,532.96	\$2,996.95
Dual Eligible	912	\$15,46,925.99	\$1,696.19

## Encounters by Month



## Average Claim Cost by Month



# PROCEDURES & REASONS ANALYSIS

Total Encounters

28K

Total Reasons

47

Total Procedures


163

Filter by Year

All



## No. of Times Procedures Applied as per the Reason



Reason of Procedure

Procedures

Times Applied

Third degree burn	2	2
Suspected lung cancer (situation)	6	16
Suspected COVID-19	1	55
Stroke	2	114
Streptococcal sore throat (disorder)	1	56
Septic shock (disorder)	4	51
Sepsis (disorder)	2	8
Secondary malignant neoplasm of colon	1	6
Rupture of patellar tendon	1	2
Recurrent rectal polyp	1	12
Pulmonary emphysema (disorder)	2	210
Primary small cell malignant neoplasm of lung TNM stage 1 (disorder)	1	53

## How many procedures were applied in a month?

