

Excel presentation

By:
Taksh Rastogi - 502204181

INDEX

[illegible]

HOME PAGE

B	C	D	E	F	G	H	I	J			
</											

Original data

L23	:	<div>✖</div>	<div>✔</div>	<div><i>fx</i></div>	HP 15 Laptop											
	A	B	C	D	E	F	G	H	I	J	K	L	M	N	O	
1	Order ID	Customer Name	City	Country	Ship Date	Day	Month	Year	Ship Mode	Latitude	Longitude	Product	Sale Proceeds in Rs	Cost	Profit Percentage	
2	AZ-2011-6674300	Devin Huddleston	Valence	France	08-01-2011	8	January	2011	Economy	44.93339	4.89236	HP Chromebook 11-inch	INR 66,414.00	INR 58,000.00	15%	
3	BN-2011-3248724	Archer Hort	Toulouse	France	14-01-2011	14	January	2011	Economy	43.60465	1.444209	HP Chromebook 11-inch	INR 74,657.00	INR 58,000.00	29%	
4	AZ-2011-2002251	Nathan Iqbal	Villiers-Sur-Marne	France	25-01-2011	25	January	2011	Economy	48.82579	2.546798	Lenovo Legion 5	INR 64,940.00	INR 59,000.00	10%	
5	AZ-2011-5010109	Walter Coley	Maisons-Alfort	France	30-01-2011	30	January	2011	Economy	48.80115	2.429443	Lenovo Legion 5	INR 65,219.00	INR 59,000.00	11%	
6	BN-2011-486854	Gracie Hicks	Draguignan	France	03-02-2011	3	February	2011	Economy	43.53773	6.464993	2021 Apple MacBook Pro	INR 69,674.00	INR 60,000.00	16%	
7	BN-2011-2468159	Brandon Preston	Reims	France	06-02-2011	6	February	2011	Economy	49.25833	4.031696	HP 15 Laptop	INR 66,399.00	INR 54,000.00	23%	
8	AZ-2011-6835828	Summer Hayward	Nice	France	08-02-2011	8	February	2011	Economy	43.71017	7.2619532	HP Chromebook 11-inch	INR 62,505.00	INR 58,000.00	8%	
9	AZ-2011-2397035	Millie Newman	Boulogne-Sur-Mer	France	11-02-2011	11	February	2011	Economy	50.72523	1.613334	Lenovo Legion 5	INR 73,614.00	INR 59,000.00	25%	
10	AZ-2011-9421435	Larry Klaus	La Crau	France	12-02-2011	12	February	2011	Economy	43.14776	6.073127	HP 15 Laptop	INR 69,681.00	INR 54,000.00	29%	
11	AZ-2011-819110	Charlotte Taylor	Marseille	France	14-02-2011	14	February	2011	Economy	43.29648	5.36978	Lenovo Legion 5	INR 73,312.00	INR 59,000.00	24%	
12	AZ-2011-8122214	Ronald Everson	Beaune	France	24-02-2011	24	February	2011	Economy	47.02603	4.840004	2021 Apple MacBook Pro	INR 64,974.00	INR 60,000.00	8%	
13	AZ-2011-9155070	Julian Mack	Paris	France	23-02-2011	23	February	2011	Economy	48.85661	2.3522219	HP 15 Laptop	INR 66,407.00	INR 54,000.00	23%	
14	AZ-2011-4069925	Oscar Clayton	Colmar	France	08-03-2011	8	March	2011	Economy	48.07936	7.358512	Lenovo Legion 5	INR 70,934.00	INR 59,000.00	20%	
15	AZ-2011-3714764	Ashton Charles	Pessac	France	15-03-2011	15	March	2011	Economy	44.80583	-0.630386	2021 Apple MacBook Pro	INR 75,219.00	INR 60,000.00	25%	
16	AZ-2011-1584987	Charlie Brooks	Marseille	France	22-03-2011	22	March	2011	Economy	43.29648	5.36978	HP 15 Laptop	INR 68,400.00	INR 54,000.00	27%	
17	AZ-2011-7089649	Daryl Claypool	Le Havre	France	09-04-2011	9	April	2011	Economy	49.49437	0.107929	HP Chromebook 11-inch	INR 64,476.00	INR 58,000.00	11%	
18	AZ-2011-3089735	Alexandra Macdonald	La Seyne-Sur-Mer	France	09-04-2011	9	April	2011	Economy	43.10298	5.878219	Lenovo Legion 5	INR 70,344.00	INR 59,000.00	19%	
19	AZ-2011-3293357	Skye Mccaffrey	Lattes	France	12-04-2011	12	April	2011	Economy	43.5673	3.896473	2021 Apple MacBook Pro	INR 64,105.00	INR 60,000.00	7%	
20	AZ-2011-7072417	Evie Rees	Le Blanc-Mesnil	France	13-04-2011	13	April	2011	Economy	48.94134	2.46436	Lenovo Legion 5	INR 74,855.00	INR 59,000.00	27%	
21	AZ-2011-107716	Corey Norton	Marseille	France	16-04-2011	16	April	2011	Economy	43.29648	5.36978	Lenovo Legion 5	INR 64,080.00	INR 59,000.00	9%	
22	BN-2011-1677989	Alexander Bennett	Fontainebleau	France	25-04-2011	25	April	2011	Economy	48.40468	2.70162	2021 Apple MacBook Pro	INR 63,669.00	INR 60,000.00	6%	

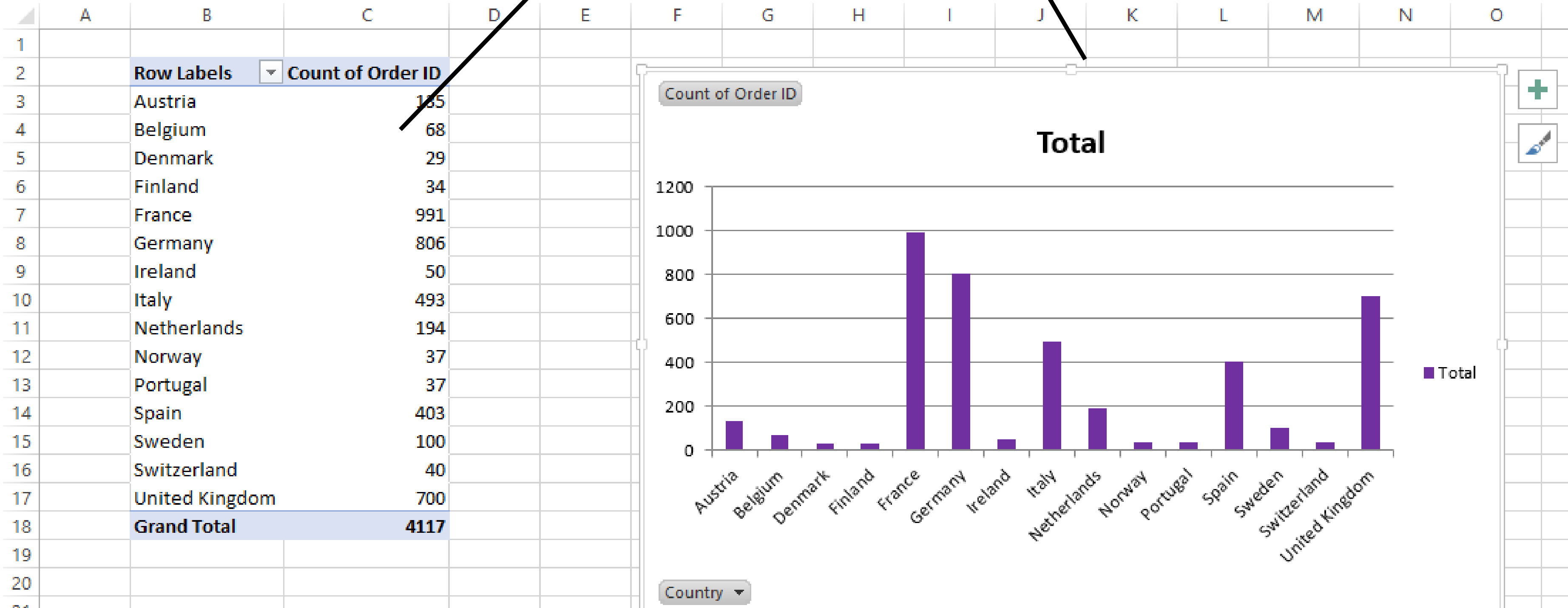
Hyperlink list - contains list of orders

Q19												
	A	B	C	D	E	I	J	K	L	M	N	O
2	Order ID	Customer Name	City	Country	Ship Date	Ship Mode	Latitude	Longitude	Product	Sale Proceeds in Rs	Cost	Profit Percentage
18	AZ-2011-7089649	Daryl Claypool	Le Havre	France	09-04-2011	Economy	49.49437	0.107929	HP Chromebook 11-inch	INR 64,476.00	INR 58,000.00	11%
19	AZ-2011-3089735	Alexandra Macdonald	La Seyne-Sur-Mer	France	09-04-2011	Economy	43.102976	5.878219	Lenovo Legion 5	INR 70,344.00	INR 59,000.00	19%
20	AZ-2011-3293357	Skye Mccaffrey	Lattes	France	12-04-2011	Economy	43.567296	3.896473	2021 Apple MacBook Pro	INR 64,105.00	INR 60,000.00	7%
21	AZ-2011-7072417	Evie Rees	Le Blanc-Mesnil	France	13-04-2011	Economy	48.941345	2.46436	Lenovo Legion 5	INR 74,855.00	INR 59,000.00	27%
22	AZ-2011-107716	Corey Norton	Marseille	France	16-04-2011	Economy	43.296482	5.36978	Lenovo Legion 5	INR 64,080.00	INR 59,000.00	9%
23	BN-2011-1677989	Alexander Bennett	Fontainebleau	France	25-04-2011	Economy	48.404676	2.70162	2021 Apple MacBook Pro	INR 63,669.00	INR 60,000.00	6%
24	AZ-2011-332801	Koby Tompson	Riom	France	25-04-2011	Economy	45.893995	3.114932	HP 15 Laptop	INR 73,838.00	INR 54,000.00	37%
25	AZ-2011-643323	Luca Varley	Sannois	France	26-04-2011	Economy	48.970782	2.256869	2021 Apple MacBook Pro	INR 73,873.00	INR 60,000.00	23%
26	AZ-2011-8844789	Lori Miller	Le Petit-Quevilly	France	03-05-2011	Economy	49.429895	1.054325	HP Chromebook 11-inch	INR 62,549.00	INR 58,000.00	8%
27	BN-2011-5672017	Louie Knight	Chaumont	France	03-05-2011	Economy	48.113748	5.1392559	HP Chromebook 11-inch	INR 72,402.00	INR 58,000.00	25%
28	AZ-2011-4159708	Jodie Garner	Vernon	France	04-05-2011	Economy	49.091958	1.488107	HP 15 Laptop	INR 69,807.00	INR 54,000.00	29%
29	AZ-2011-3114201	Mohammed Fox	Cholet	France	03-05-2011	Economy	47.059407	-0.879787	2021 Apple MacBook Pro	INR 69,520.00	INR 60,000.00	16%
30	AZ-2011-7804688	Jacob Roemer	Nogent-Sur-Oise	France	03-05-2011	Economy	49.278948	2.464688	HP Chromebook 11-inch	INR 72,675.00	INR 58,000.00	25%
31	AZ-2011-7732593	Eileen Walker	Pontoise	France	06-05-2011	Economy	49.050966	2.100645	HP 15 Laptop	INR 68,815.00	INR 54,000.00	27%
32	AZ-2011-2112563	Francesca Bowen	Champigny-Sur-Marne	France	15-05-2011	Economy	48.817049	2.515556	HP Chromebook 11-inch	INR 70,984.00	INR 58,000.00	22%
33	AZ-2011-7005483	Robert James	Vincennes	France	17-05-2011	Economy	48.847759	2.4394969	2021 Apple MacBook Pro	INR 64,715.00	INR 60,000.00	8%
34	AZ-2011-1655349	Lorri Stratton	Deuil-La-Barre	France	06-06-2011	Economy	48.975751	2.3272339	HP Chromebook 11-inch	INR 74,386.00	INR 58,000.00	28%
35	AZ-2011-2820672	Rachel Tyler	Lyon	France	05-06-2011	Economy	45.764043	4.835659	Lenovo Legion 5	INR 70,567.00	INR 59,000.00	20%
36	BN-2011-4249147	Ada Dalton	Strasbourg	France	08-06-2011	Economy	48.573405	7.7521113	2021 Apple MacBook Pro	INR 74,682.00	INR 60,000.00	24%
37	AZ-2011-7200468	Molly Bidmead	Paris	France	11-06-2011	Economy	48.856614	2.3522219	2021 Apple MacBook Pro	INR 63,538.00	INR 60,000.00	6%
38	AZ-2011-981373	Samuel Hardey	Drancy	France	11-06-2011	Economy	48.924298	2.445676	HP Chromebook 11-inch	INR 72,066.00	INR 58,000.00	24%
39	AZ-2011-9350558	Hubert Lindahl	Thonon-Les-Bains	France	18-06-2011	Economy	46.373565	6.477635	HP Chromebook 11-inch	INR 62,876.00	INR 58,000.00	8%
40	BN-2011-7723992	Sofia De Castella	Paris	France	21-06-2011	Economy	48.856614	2.3522219	HP Chromebook 11-inch	INR 65,063.00	INR 58,000.00	12%
41	AZ-2011-8734686	Michael Watkins	Talence	France	22-06-2011	Economy	44.802614	-0.588054	2021 Apple MacBook Pro	INR 67,733.00	INR 60,000.00	13%
42	BN-2011-2650591	Lucas Wood	Maisons-Alfort	France	24-06-2011	Economy	48.801148	2.429443	HP Chromebook 11-inch	INR 69,160.00	INR 58,000.00	19%
43	BN-2011-2779245	Stella Hellyer	Perpignan	France	24-06-2011	Economy	42.688659	2.8948332	2021 Apple MacBook Pro	INR 65,847.00	INR 60,000.00	10%
44	AZ-2011-9194903	Ralph Holmes	La Seyne-Sur-Mer	France	28-06-2011	Economy	43.102976	5.878219	Lenovo Legion 5	INR 69,485.00	INR 59,000.00	18%
45	AZ-2011-3334833	Robert Mccormick	Paris	France	03-07-2011	Economy	48.834433	1.873685	2021 Apple MacBook Pro	INR 69,884.00	INR 60,000.00	15%

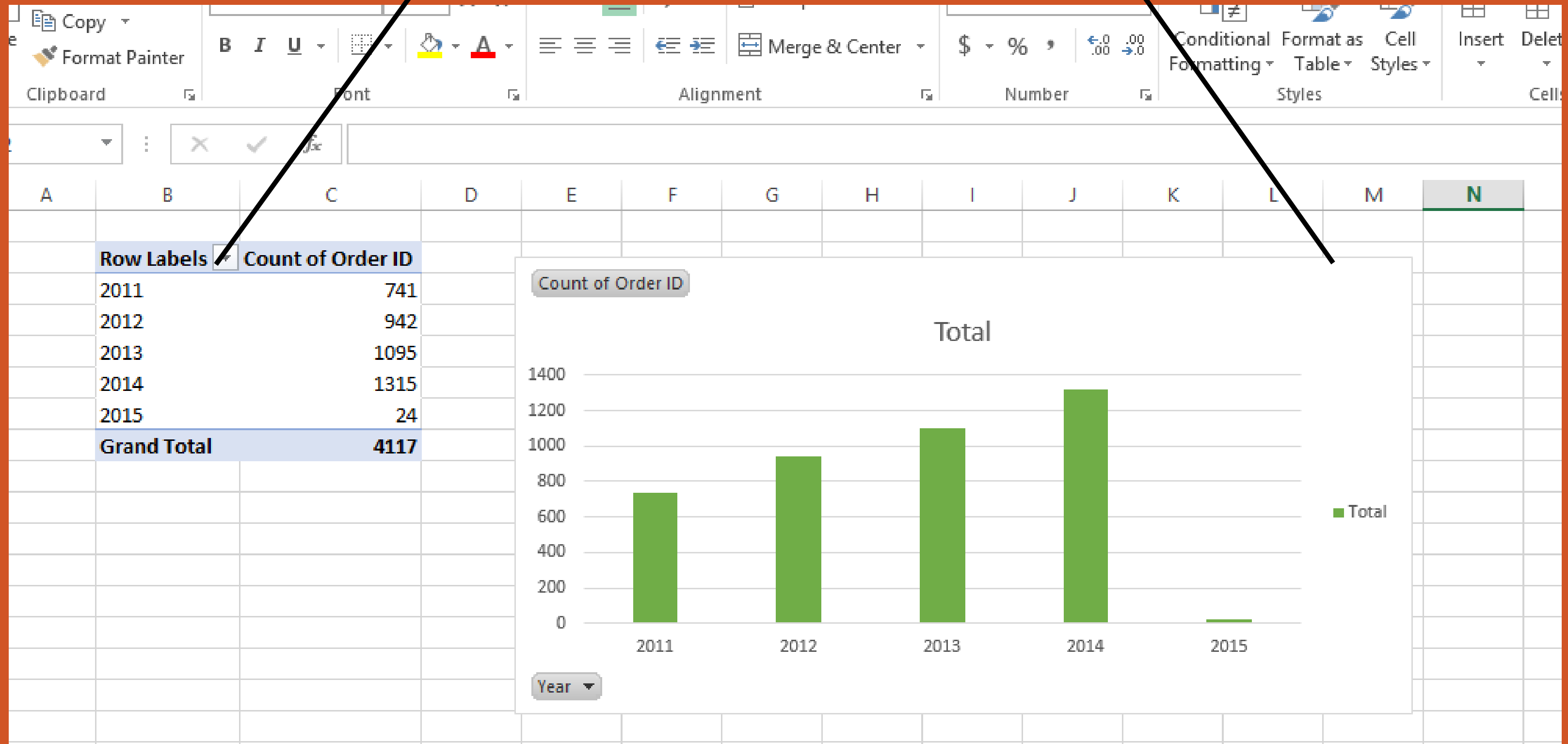
PIVOT TABLES AND CHARTS

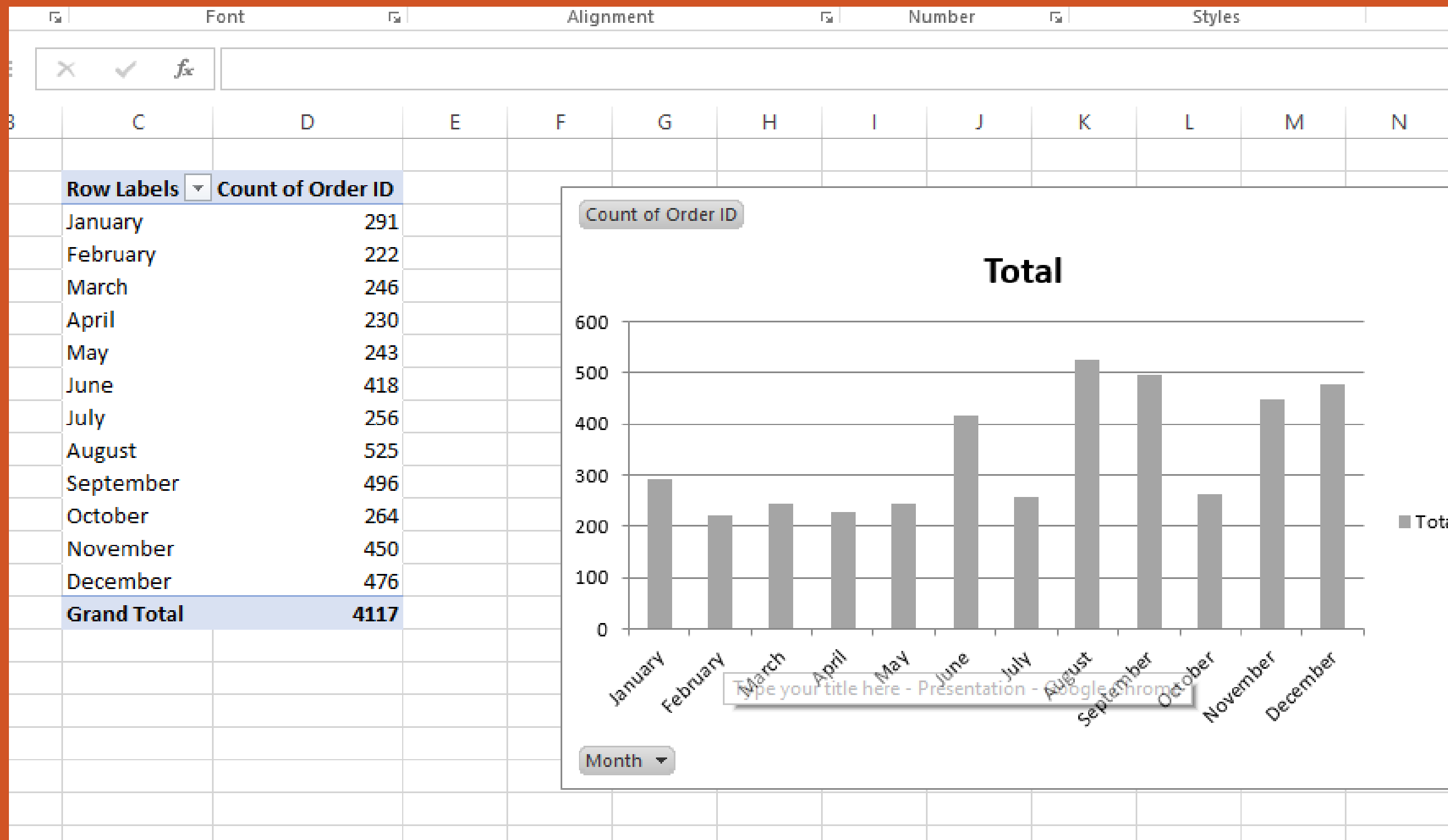
Pivot table and Pivot chart depicting the Total number of orders from each country

Pivot tables allow us to summarize or provide deep insights into analytics data. Pivot charts and pivot tables are connected with each other.



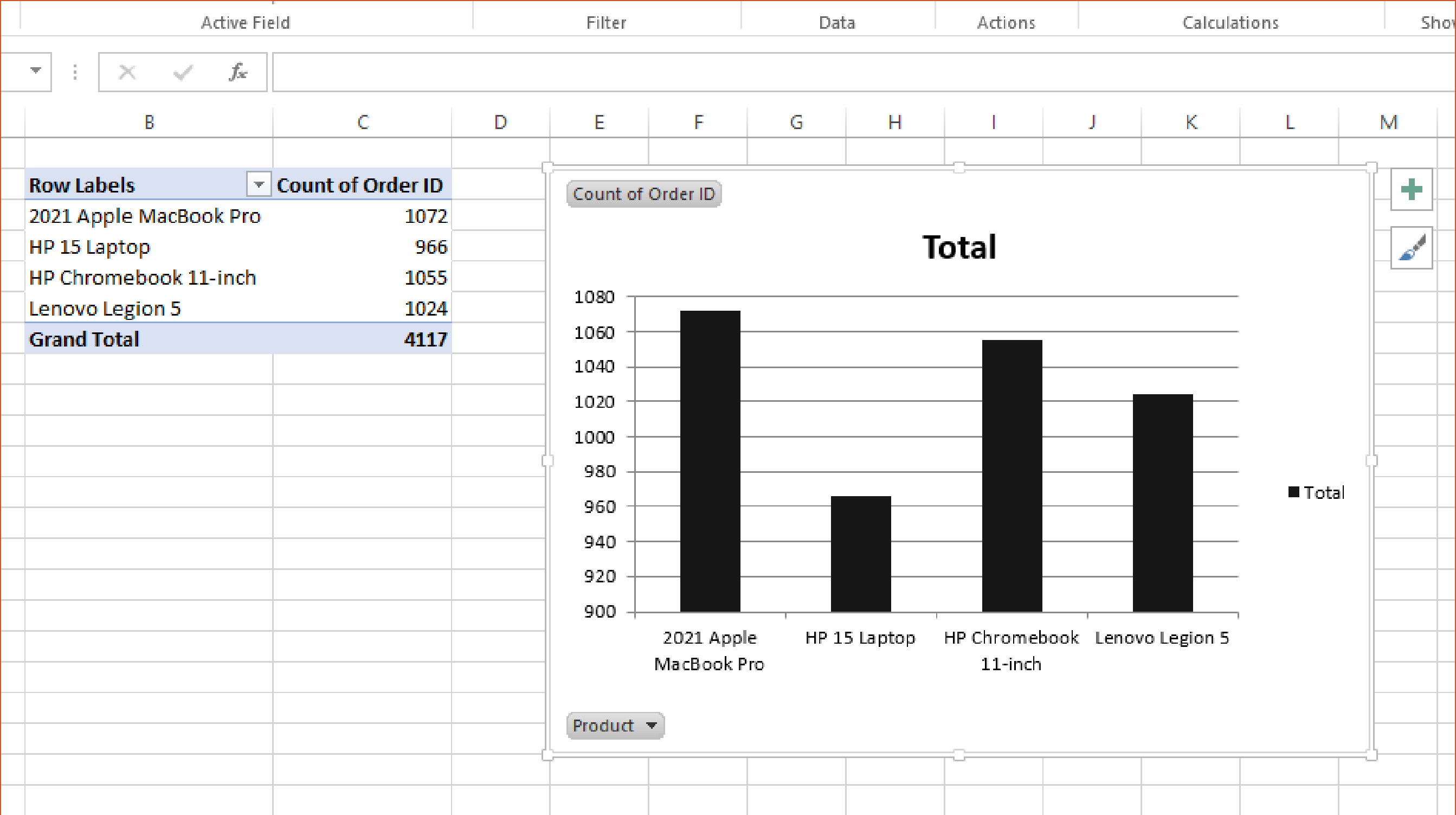
Pivot table and Pivot chart depicting the Total number of orders in each year





**Pivot table and
Pivot chart
depicting the
Total number of
orders in each
month**

Pivot table
and Pivot
chart
depicting the
Total number
of orders for
each
category of
product



Data Validation

Data validation is an essential part of data handling task it enables to verify and validate data before it is used

L	M	N	O	P	Q	R	S
Product	Sale Proceeds	Cost	Profit Percentage		Country	Ship mode	
P Chromebook 11-inch	INR 66,414.00	INR 58,000.00	15%				
P Chromebook 11-inch	INR 74,657.00	INR 58,000.00	29%				
enovo Legion 5	INR 64,940.00	INR 59,000.00	10%				
enovo Legion 5	INR 65,219.00	INR 59,000.00	11%		Austria	Economy	
021 Apple MacBook Pro	INR 69,674.00	INR 60,000.00	16%		Belgium	Economy Plus	
P 15 Laptop	INR 66,399.00	INR 54,000.00	23%		Denmark	Immediate	
P Chromebook 11-inch	INR 62,505.00	INR 58,000.00	8%		Finland	Priority	
enovo Legion 5	INR 73,614.00	INR 59,000.00	25%		France		
P 15 Laptop	INR 69,681.00	INR 54,000.00	29%		Germany		
enovo Legion 5	INR 73,312.00	INR 59,000.00	24%		Ireland		
021 Apple MacBook Pro	INR 64,974.00	INR 60,000.00	8%		Italy	2021 Apple MacBook Pro	
P 15 Laptop	INR 66,407.00	INR 54,000.00	23%		Netherlands	HP 15 Laptop	
enovo Legion 5	INR 70,934.00	INR 59,000.00	20%		Norway	Hp Chromebook 11-inch	
021 Apple MacBook Pro	INR 75,219.00	INR 60,000.00	25%		Portugal	Lenovo Legin 5	
P 15 Laptop	INR 68,400.00	INR 54,000.00	27%		Spain		
P Chromebook 11-inch	INR 64,476.00	INR 58,000.00	11%		Sweden		
enovo Legion 5	INR 70,344.00	INR 59,000.00	19%		Switzerland		
021 Apple MacBook Pro	INR 64,105.00	INR 60,000.00	7%		United Kingdom		
enovo Legion 5	INR 74,855.00	INR 59,000.00	27%				
enovo Legion 5	INR 64,080.00	INR 59,000.00	9%				
021 Apple MacBook Pro	INR 63,669.00	INR 60,000.00	6%				
P 15 Laptop	INR 72,000.00	INR 54,000.00	27%				

Data validation is applied on country, mode of shipping and the type of product ordered

Data Validation

Data Validation on product that the product must be selected from the options given in the drop down list otherwise an error dialog-box will be displayed

4954	HP 15 Laptop	INR 67,858.00	INR 54,000.00
5237	HP 15 Laptop	INR 68,078.00	INR 54,000.00
4954	Lenovo Legion 5	INR 74,823.00	INR 59,000.00
7845	Lenovo Legion 5	INR 70,759.00	INR 59,000.00
2671	2021 Apple MacBook Pro	INR 63,868.00	INR 60,000.00
6492	Lenovo Legion 5	INR 66,803.00	INR 59,000.00
0085	HP 15 Laptop	INR 65,133.00	INR 54,000.00
4956	2021 Apple MacBook Pro	INR 70,465.00	INR 60,000.00
4969	Lenovo Legion 5	INR 73,313.00	INR 59,000.00
4956	HP 15 Laptop	INR 73,530.00	INR 54,000.00
6859	2021 Apple M	R 64,642.00	INR 60,000.00
7615	Lenovo Legio	R 66,943.00	INR 59,000.00
9811	HP Chromebo	R 68,882.00	INR 58,000.00
4977	HP Chromebo	R 67,418.00	INR 58,000.00
5556	HP Chromebo	R 72,092.00	INR 58,000.00

Product Name
Please Enter the
Product Name from
the drop down .

Alignment

Enable Content

Number

Styles

de	Product	Sale Proceeds in Rs	Cost	Profit Percenta
3197	HP 15 Laptop	INR 65,603.00	INR 54,000.00	21%
2526	Lenovo Legion 5	INR 74,369.00	INR 59,000.00	26%
9403	HP 15 Laptop	INR 64,227.00	INR 54,000.00	19%
9811	HP Chromebook 11-inch	INR 73,198.00	INR 58,000.00	26%
8189	2021 Apple MacBook Pro	INR 73,718.00	INR 60,000.00	23%
3097	HP 15 La			33%
9403	HP 15 La			17%
2499	2021 Ap			18%
4954	HP 15 La			26%
6237	HP 15 La			26%
4954	Lenovo L			27%
7845	Lenovo Legion 5	INR 70,759.00	INR 59,000.00	20%
2671	2021 Apple MacBook Pro	INR 63,868.00	INR 60,000.00	6%
6492	Lenovo Legion 5	INR 66,803.00	INR 59,000.00	13%
0085	HP 15 Laptop	INR 65,133.00	INR 54,000.00	21%
4956	2021 Apple MacBook Pro	INR 70,465.00	INR 60,000.00	17%
4969	Lenovo Legion 5	INR 73,313.00	INR 59,000.00	24%
4956	HP 15 Laptop	INR 73,530.00	INR 54,000.00	36%
6859	2021 Apple MacBook Pro	INR 64,642.00	INR 60,000.00	8%
7615	Lenovo Legio	R 66,943.00	INR 59,000.00	13%
9811	HP Chromebo	R 68,882.00	INR 58,000.00	19%
4977	HP Chromebo	R 67,418.00	INR 58,000.00	16%
5556	HP Chromebo	R 72,092.00	INR 58,000.00	24%

Product Name
Please Enter the
Product Name from
the drop down .

Please check again.
Choose from the drop down .
Retry Cancel Help

Question= Count how many customer has taken HP Chromebook 11-inch who live in fance .	246
Question= Count how many customer has taken HP Chromebook 11-inch who live in Austria .	40
Question= Count how many customer has taken HP Chromebook 11-inch who live in Belgium .	19
Question= Count how many customer has taken HP Chromebook 11-inch who live in Denmark .	9
Question= Count how many customer has taken HP Chromebook 11-inch who live in Finland .	8
Question= Count how many customer has taken HP Chromebook 11-inch who live in germany .	202
Question= Count how many customer has taken HP Chromebook 11-inch who live in Ireland .	10
Question= Count how many customer has taken HP Chromebook 11-inch who live in Italy .	116
Question= Count how many customer has taken HP Chromebook 11-inch who live in Netherlands .	48
Question= Count how many customer has taken HP Chromebook 11-inch who live in Norway .	11
Question= Count how many customer has taken HP Chromebook 11-inch who live in portugal .	12
Question= Count how many customer has taken HP Chromebook 11-inch who live in Spain .	96
Question= Count how many customer has taken HP Chromebook 11-inch who live in Sweden .	33
Question= Count how many customer has taken HP Chromebook 11-inch who live in Switzerland .	10
Question= Count how many customer has taken HP Chromebook 11-inch who live in United Kingdom .	195

Question= Count how many customer has taken 2021 Apple MacEBook Pro who live in Fance	264
Question= Count how many customer has taken 2021 Apple MacEBook Pro who live in Austria .	33
Question= Count how many customer has taken 2021 Apple MacEBook Pro who live in Belgium .	19
Question= Count how many customer has taken 2021 Apple MacEBook Pro who live in Denmark .	6
Question= Count how many customer has taken 2021 Apple MacEBook Pro who live in Finland .	3
Question= Count how many customer has taken 2021 Apple MacEBook Pro who live in germany .	203
Question= Count how many customer has taken 2021 Apple MacEBook Pro who live in Ireland .	12
Question= Count how many customer has taken 2021 Apple MacEBook Pro who live in Italy .	133
Question= Count how many customer has taken 2021 Apple MacEBook Pro who live in Netherlands .	57
Question= Count how many customer has taken 2021 Apple MacEBook Pro who live in Norway .	12
Question= Count how many customer has taken 2021 Apple MacEBook Pro who live in portugal .	6
Question= Count how many customer has taken 2021 Apple MacEBook Pro who live in Spain .	97
Question= Count how many customer has taken 2021 Apple MacEBook Pro who live in Sweden .	28
Question= Count how many customer has taken 2021 Apple MacEBook Pro who live in Switzerland .	10
Question= Count how many customer has taken 2021 Apple MacEBook Pro who live in United Kingdom .	189

Count Function

It is used to count the numbers only from any selected range using
=Count(range)

Here, count function is used to calculate the number of HP Chromebook and 2021 Apple MacBook pro Sold In each Country

**Here, count
function is used to
calculate the
number of HP
Laptop i5 and
Lenovo legion 5 Sold
In each Country**

T	U	V	W
	Question= Count how many customer has taken Lenovo Legin 5 who live in Fance .	243	
	Question= Count how many customer has taken Lenovo Legin 5 who live in Austria .	30	
	Question= Count how many customer has taken Lenovo Legin 5 who live in Belgium .	22	
	Question= Count how many customer has taken Lenovo Legin 5 who live in Denmark .	8	
	Question= Count how many customer has taken Lenovo Legin 5 who live in Finland .	7	
	Question= Count how many customer has taken Lenovo Legin 5 who live in germany .	212	
	Question= Count how many customer has taken Lenovo Legin 5 who live in Ireland .	15	
	Question= Count how many customer has taken Lenovo Legin 5 who live in Italy .	118	
	Question= Count how many customer has taken Lenovo Legin 5 who live in Netherlands .	48	
	Question= Count how many customer has taken Lenovo Legin 5 who live in Norway .	7	
	Question= Count how many customer has taken Lenovo Legin 5 who live in portugal .	7	
	Question= Count how many customer has taken Lenovo Legin 5 who live in Spain .	109	
	Question= Count how many customer has taken Lenovo Legin 5 who live in Sweden .	24	
	Question= Count how many customer has taken Lenovo Legin 5 who live in Switzerland .	14	
	Question= Count how many customer has taken Lenovo Legin 5 who live in United Kingdom .	160	
	Question= Count how many customer has taken HP Laptop 15 who live in Fance .	238	
	Question= Count how many customer has taken HP Laptop 15 who live in Austria .	32	
	Question= Count how many customer has taken HP Laptop 15 who live in Belgium .	8	
	Question= Count how many customer has taken HP Laptop 15 who live in Denmark .	6	
	Question= Count how many customer has taken HP Laptop 15 who live in Finland .	16	
	Question= Count how many customer has taken HP Laptop 15 who live in germany .	189	
	Question= Count how many customer has taken HP Laptop 15 who live in Ireland .	13	
	Question= Count how many customer has taken HP Laptop 15 who live in Italy .	126	
	Question= Count how many customer has taken HP Laptop 15 who live in Netherlands .	41	
	Question= Count how many customer has taken HP Laptop 15 who live in Norway .	7	
	Question= Count how many customer has taken HP Laptop 15 who live in portugal .	12	
	Question= Count how many customer has taken HP Laptop 15 who live in Spain .	101	
	Question= Count how many customer has taken HP Laptop 15 who live in Sweden .	15	
	Question= Count how many customer has taken HP Laptop 15 who live in Switzerland .	6	
	Question= Count how many customer has taken HP Laptop 15 who live in United Kingdom .	156	

SumIf

SUMIF is the function used to sum the values according to a single criterion. Using this function, you can find the sum of numbers applying a condition within a range.

Here, sum if used to calculate the total sales and total costs incurred for each type of product

	P	Q	R	S	
Category					
%					
%		Question 1- what is the Total sale proceeds of HP Chromebook 11-inch.	66666030		
%		Question 2- what is the Total sale proceeds of Lenovo Legion 5.	72895546		
%		Question 3- what is the Total sale proceeds of HP 15 Laptop.	73982682		
%		Question 4- what is the Total sale proceeds of 2021 Apple MacBook Pro.	66666030		
%					
%		Question 1- what is the Total Cost of HP Chromebook 11-inch .	60893000		
%		Question 2- what is the Total Cost of Lenovo Legion 5.	61190000		
%		Question 3- what is the Total Cost of HP 15 Laptop.	59355000		
%		Question 4- what is the Total Cost Apple MacBook Pro.	59270000		
%					

P	Q	R	S
	Question 1- what is the Total sale from France.	68396545	
	Question 2- what is the Total sale from Belgium	4654324	
	Question 3- what is the Total sale from Denmark	2004783	
	Question 4- what is the Total sale from Finland	2364130	
	Question 5- what is the Total sale from Germany.	55624099	
	Question 6- what is the Total sale from Austria	9266391	
	Question 7- what is the Total sale from Ireland	3435687	
	Question 8- what is the Total sale from Netherlands	13455472	
	Question 9- what is the Total sale from Norway	2566565	
	Question 10- what is the Total sale from Portugal	2579570	
	Question 11- what is the Total sale from Spain	27740998	
	Question 12- what is the Total sale from Sweden	6927112	
	Question 13- what is the Total sale from Switzerland	2739337	
	Question 14- what is the Total sale from United Kingdom	48508282	
	Question 1- what is the Total Cost in France.	57297000	
	Question 2- what is the Total Cost in Belgium	3972000	
	Question 3- what is the Total Cost in Denmark	1678000	
	Question 4- what is the Total Cost in Finland	1921000	
	Question 5- what is the Total Cost in Germany.	46610000	
	Question 6- what is the Total Cost in Austria	7798000	
	Question 7- what is the Total Cost in Ireland	2887000	
	Question 8- what is the Total Cost in Netherlands	11250000	
	Question 9- what is the Total Cost in Norway	2149000	
	Question 10- what is the Total Cost in Portugal	2117000	
	Question 11- what is the Total Cost in Spain	23273000	
	Question 12- what is the Total Cost in Sweden	5820000	
	Question 13- what is the Total Cost in Switzerland	2330000	
	Question 14- what is the Total Cost in United Kingdom	40514000	

**Here, sum if used
to calculate the
total sales and
total costs
incurred for all
kind of products
from each country**

Average IF

calculates the average of a given range of cells by a specific criterion.

Question 1- what is the average sale proceeds of HP Chromebook 11-inch.	69095.3		
Question 2- what is the average sale proceeds of Lenovo Legion 5.	69019.03		
Question 3- what is the average sale proceeds of HP 15 Laptop.	69012.45		
Question 4- what is the average sale proceeds of 2021 Apple MacBook Pro.	69013.7		
Question 1- what is the average Cost of HP Chromebook 11-inch .	58000		
Question 2- what is the average Cost of Lenovo Legion 5.	59000		
Question 3- what is the average Cost of HP 15 Laptop.	54000		
Question 4- what is the average Cost of 2021 Apple MacBook Pro.	60000		

**Here,
Average sales
and costs
incurred for
each type of
product is
calculated**

Conditional Formatting

Conditional formatting in Excel enables you to highlight cells with a certain color, depending on the cell's value.

Here, conditional formatting is applied on different countries and mode of shipping

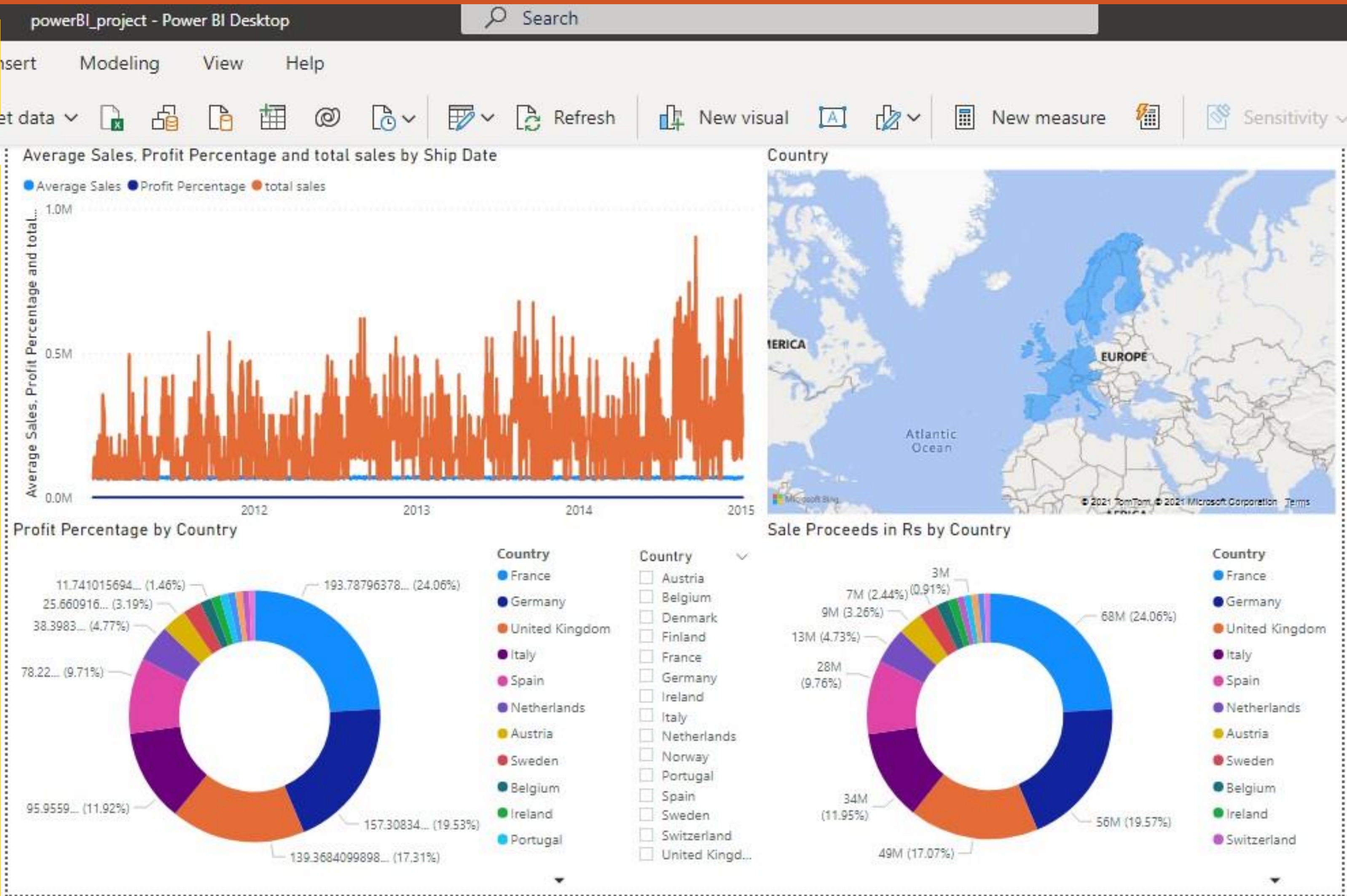
	C	D	E	F	G	H	I	
	Villach	Austria	21-12-2014	21	December	2014	Priority	
	Copenhagen	Denmark	27-12-2014	27	December	2014	Priority	
	Lisbon	Portugal	28-12-2014	28	December	2014	Priority	
	Haarlem	Netherlands	31-12-2014	31	December	2014	Priority	
	Stockholm	Sweden	01-01-2015	1	January	2015	Priority	
	Basel	Switzerland	02-01-2015	2	January	2015	Priority	
	The Hague	Netherlands	01-01-2015	1	January	2015	Priority	
	Woking	United Kingdom	11-01-2011	11	January	2011	Immediate	
	Rosenheim	Germany	02-02-2011	2	February	2011	Immediate	
	Frankfurt	Germany	09-02-2011	9	February	2011	Immediate	
	Hanover	Germany	10-02-2011	10	February	2011	Immediate	
	Pforzheim	Germany	10-03-2011	10	March	2011	Immediate	
	London	United Kingdom	15-03-2011	15	March	2011	Immediate	
	Paris	France	27-04-2011	27	April	2011	Immediate	
	Barcelona	Spain	10-05-2011	10	May	2011	Immediate	
	Argenteuil	France	18-05-2011	18	May	2011	Immediate	
	Remscheid	Germany	09-06-2011	9	June	2011	Immediate	

Here, conditional formatting is applied on the type of product and the profit earned by each order

2014	Economy	59.9138688	10.7522454	2021 Apple MacBook Pro	INR 64,990.00	INR 60,000.00	8%	
2014	Economy	52.0263009	5.5544309	HP 15 Laptop	INR 64,892.00	INR 54,000.00	20%	
2014	Economy	38.7577603	-9.2245474	HP Chromebook 11-inch	INR 67,219.00	INR 58,000.00	16%	
2014	Economy	51.0543422	3.7174243	HP 15 Laptop	INR 65,600.00	INR 54,000.00	21%	
2014	Economy	48.2081743	16.3738189	Lenovo Legion 5	INR 67,083.00	INR 59,000.00	14%	
2014	Economy	47.3768866	8.541694	HP Chromebook 11-inch	INR 66,313.00	INR 58,000.00	14%	
2014	Economy	53.3498053	-6.2603097	HP Chromebook 11-inch	INR 69,512.00	INR 58,000.00	20%	
2014	Economy	51.3703748	6.1724031	HP 15 Laptop	INR 74,674.00	INR 54,000.00	38%	
2014	Economy	51.2194475	4.4024643	HP Chromebook 11-inch	INR 66,792.00	INR 58,000.00	15%	
2014	Economy	52.0704978	4.3006999	HP Chromebook 11-inch	INR 73,240.00	INR 58,000.00	26%	
2014	Economy	59.3293235	18.0685808	HP Chromebook 11-inch	INR 64,980.00	INR 58,000.00	12%	
2014	Economy	59.3293235	18.0685808	HP 15 Laptop	INR 70,700.00	INR 54,000.00	31%	
2014	Economy	50.4673883	4.8719854	HP 15 Laptop	INR 73,135.00	INR 54,000.00	35%	
2014	Economy	59.3688791	18.0084334	Lenovo Legion 5	INR 74,875.00	INR 59,000.00	27%	
2014	Economy	41.1579438	-8.6291053	HP Chromebook 11-inch	INR 70,621.00	INR 58,000.00	22%	
2014	Economy	59.3293235	18.0685808	2021 Apple MacBook Pro	INR 64,034.00	INR 60,000.00	7%	
2014	Economy	50.93069	5.33248	HP 15 Laptop	INR 67,804.00	INR 54,000.00	26%	
2015	Economy	51.6410202	4.8616901	HP 15 Laptop	INR 65,488.00	INR 54,000.00	21%	
2014	Economy	48.30694	14.28583	HP Chromebook 11-inch	INR 71,128.00	INR 58,000.00	23%	
2014	Economy	59.3293235	18.0685808	Lenovo Legion 5	INR 63,779.00	INR 59,000.00	8%	
2014	Economy	52.0704978	4.3006999	HP Chromebook 11-inch	INR 73,802.00	INR 58,000.00	27%	
2015	Economy	53.3498053	-6.2603097	HP 15 Laptop	INR 68,672.00	INR 54,000.00	27%	
2011	Economy Plus	59.3293235	18.0685808	HP 15 Laptop	INR 66,624.00	INR 54,000.00	23%	
2011	Economy Plus	55.476466	8.459405	2021 Apple MacBook Pro	INR 70,978.00	INR 60,000.00	18%	
2011	Economy Plus	59.8585638	17.6389267	2021 Apple MacBook Pro	INR 65,194.00	INR 60,000.00	9%	
2011	Economy Plus	51.4792547	5.6570096	HP 15 Laptop	INR 64,168.00	INR 54,000.00	19%	

Dashboard

indicating
average
sales,profit
percentage,
total sales
by ship
date, profit
percentage
and sales in
rupees of
each
country



Dashboard

indicating the comparison between sales and cost incurred by each country, comparison between sales and cost incurred by each city and the total sales of each product.

