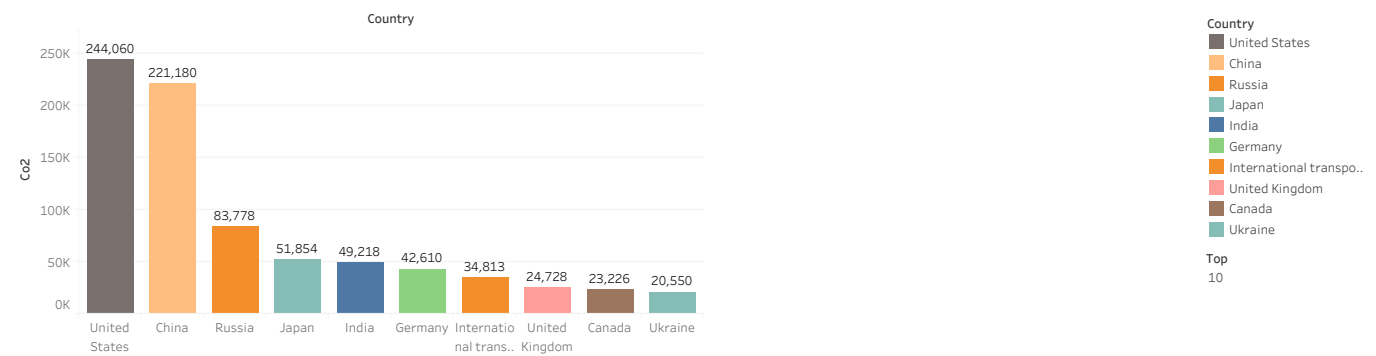


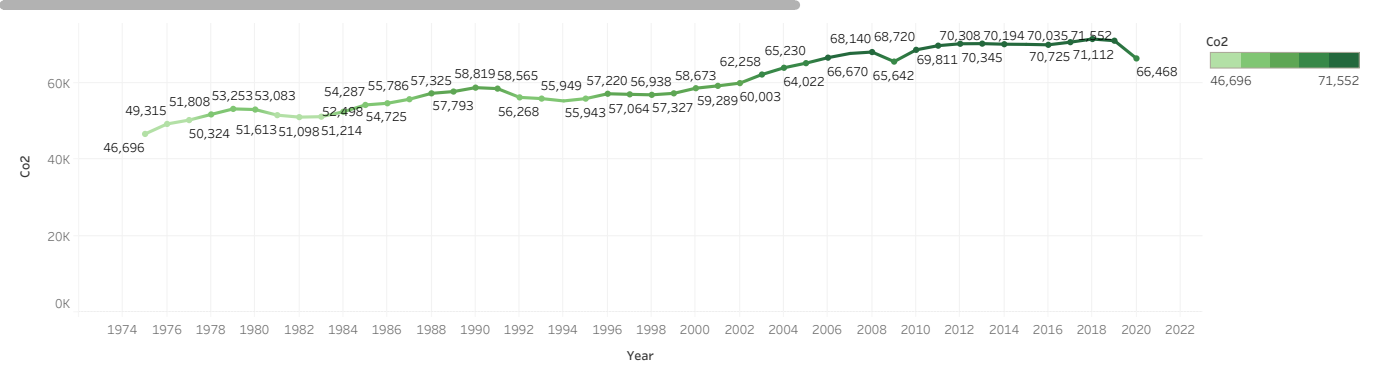
Co2 Emission Story

Countries Emitting Highest Co2	Total Co2 Emission from 1975 to 2020	Total Co2 Emitted by Continents	Co2 Emissions due to Internal Reasons	Co2 Emission due to External Reasons	Continents Contribution to Coal C..	Continents Contribution to Ceme..	Continents Contribution to Gas C..	Continents Contribution to ..
--------------------------------	--------------------------------------	---------------------------------	---------------------------------------	--------------------------------------	-------------------------------------	-----------------------------------	------------------------------------	-------------------------------



Co2 Emission Story

Countries Emitting Highest Co2	Total Co2 Emission from 1975 to 2020	Total Co2 Emittied by Continents	Co2 Emissions due to Internal Reasons	Co2 Emission due to External Reasons	Continents Contribution to Coal C..	Continents Contribution to Ceme..	Continents Contribution to Gas C..	Continents Contribution to ..
--------------------------------	--------------------------------------	----------------------------------	---------------------------------------	--------------------------------------	-------------------------------------	-----------------------------------	------------------------------------	-------------------------------



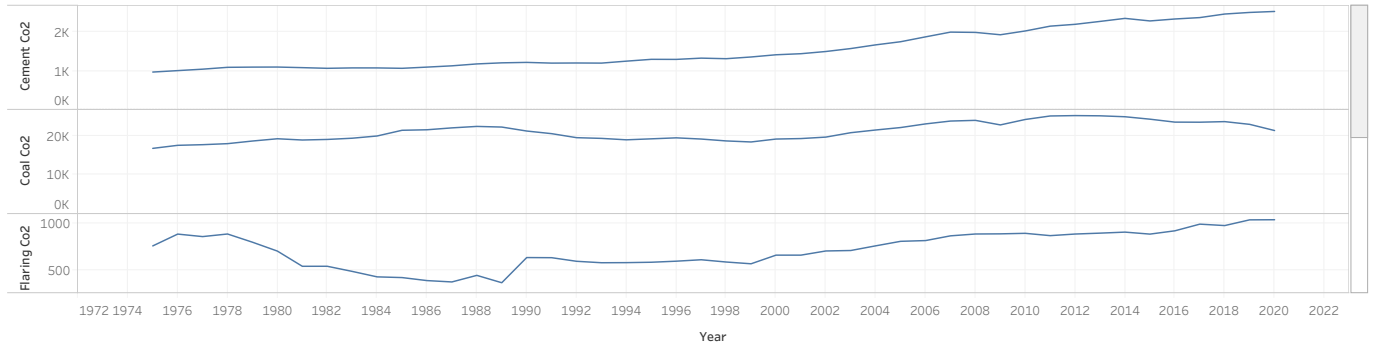
Co2 Emission Story

Countries Emitting Highest Co2	Total Co2 Emission from 1975 to 2020	Total Co2 Emitted by Continents	Co2 Emissions due to Internal Reasons	Co2 Emission due to External Reasons	Continents Contribution to Coal C..	Continents Contribution to Ceme..	Continents Contribution to Gas C..	Continents Contribution to ..
--------------------------------	--------------------------------------	---------------------------------	---------------------------------------	--------------------------------------	-------------------------------------	-----------------------------------	------------------------------------	-------------------------------



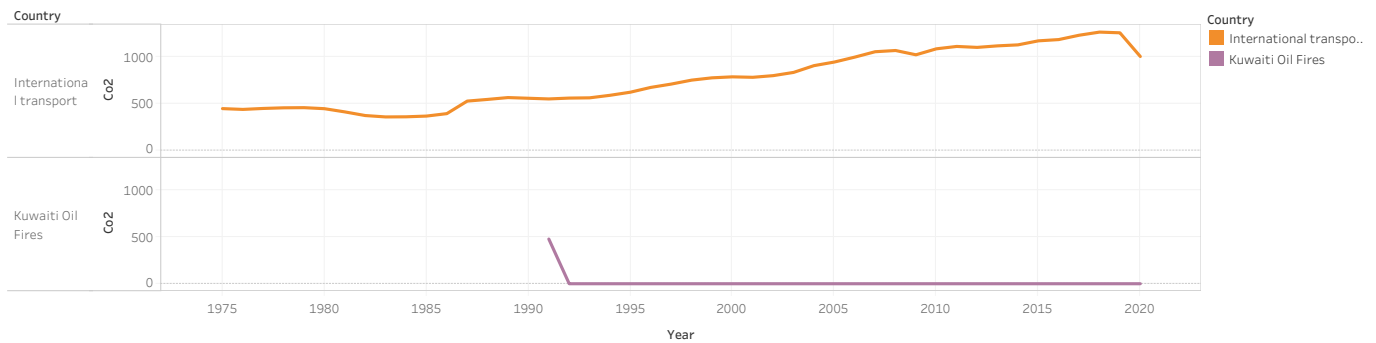
Co2 Emission Story

Countries Emitting Highest Co2	Total Co2 Emission from 1975 to 2020	Total Co2 Emitted by Continents	Co2 Emissions due to Internal Reasons	Co2 Emission due to External Reasons	Continents Contribution to Coal C..	Continents Contribution to Ceme..	Continents Contribution to Gas C..	Continents Contribution to ..
--------------------------------	--------------------------------------	---------------------------------	---------------------------------------	--------------------------------------	-------------------------------------	-----------------------------------	------------------------------------	-------------------------------



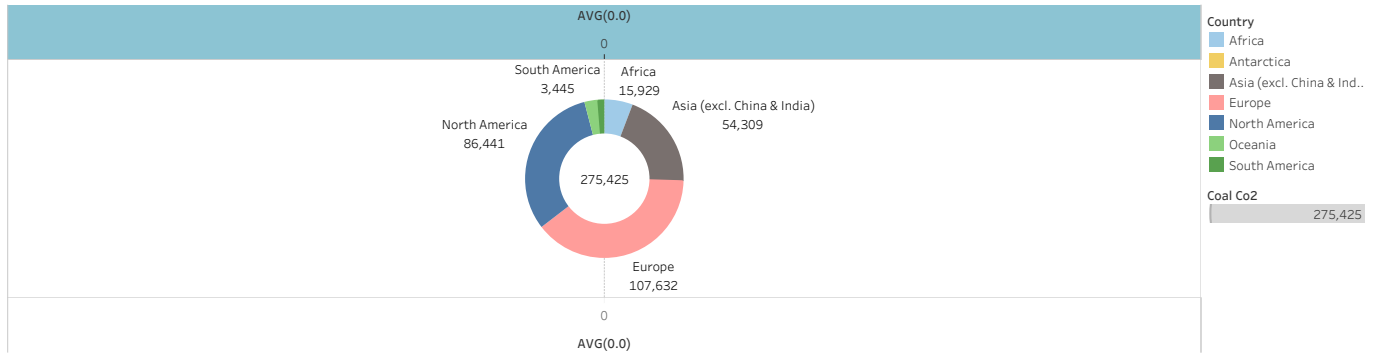
Co2 Emission Story

Countries Emitting Highest Co2	Total Co2 Emission from 1975 to 2020	Total Co2 Emitted by Continents	Co2 Emissions due to Internal Reasons	Co2 Emission due to External Reasons	Continents Contribution to Coal C..	Continents Contribution to Ceme..	Continents Contribution to Gas C..	Continents Contribution to Flari..
--------------------------------	--------------------------------------	---------------------------------	---------------------------------------	--------------------------------------	-------------------------------------	-----------------------------------	------------------------------------	------------------------------------



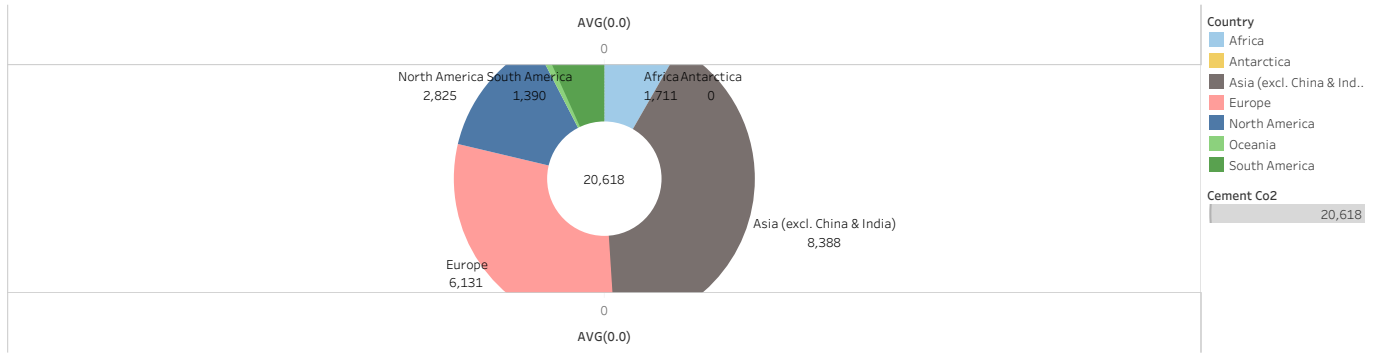
Co2 Emission Story

Total Co2 Emission from 1975 to 2020	Total Co2 Emitted by Continents	Co2 Emissions due to Internal Reasons	Co2 Emission due to External Reasons	Continents Contribution to Coal C..	Continents Contribution to Ceme..	Continents Contribution to Gas C..	Continents Contribution to Flarin..	Continents Contribution to Oil C..
--------------------------------------	---------------------------------	---------------------------------------	--------------------------------------	-------------------------------------	-----------------------------------	------------------------------------	-------------------------------------	------------------------------------



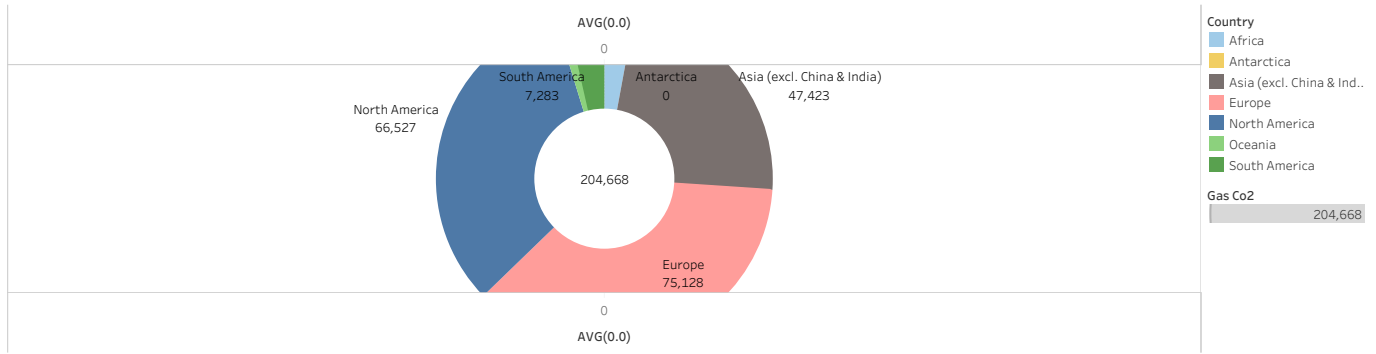
Co2 Emission Story

Total Co2 Emitted by Continents	Co2 Emissions due to Internal Reasons	Co2 Emission due to External Reasons	Continents Contribution to Coal C..	Continents Contribution to Ceme..	Continents Contribution to Gas C..	Continents Contribution to Flarin..	Continents Contribution to Oil Co..	Co2 Emission for the Past 10 years
---------------------------------	---------------------------------------	--------------------------------------	-------------------------------------	-----------------------------------	------------------------------------	-------------------------------------	-------------------------------------	------------------------------------



Co2 Emission Story

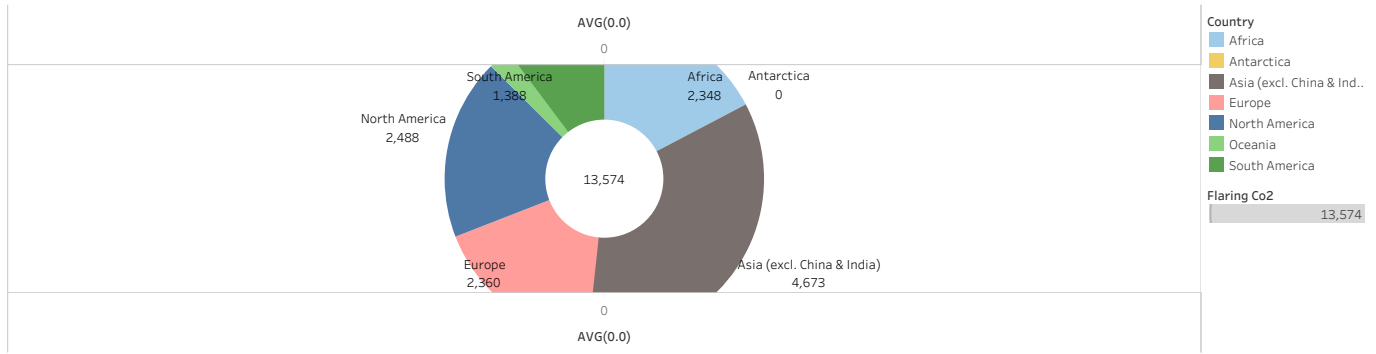
Co2 Emissions due to Internal Reasons	Co2 Emission due to External Reasons	Continents Contribution to Coal C..	Continents Contribution to Ceme..	Continents Contribution to Gas C..	Continents Contribution to Flarin..	Continents Contribution to Oil Co..	Co2 Emission for the Past 10 years	Co2 Emissions India vs United States
---------------------------------------	--------------------------------------	-------------------------------------	-----------------------------------	------------------------------------	-------------------------------------	-------------------------------------	------------------------------------	--------------------------------------





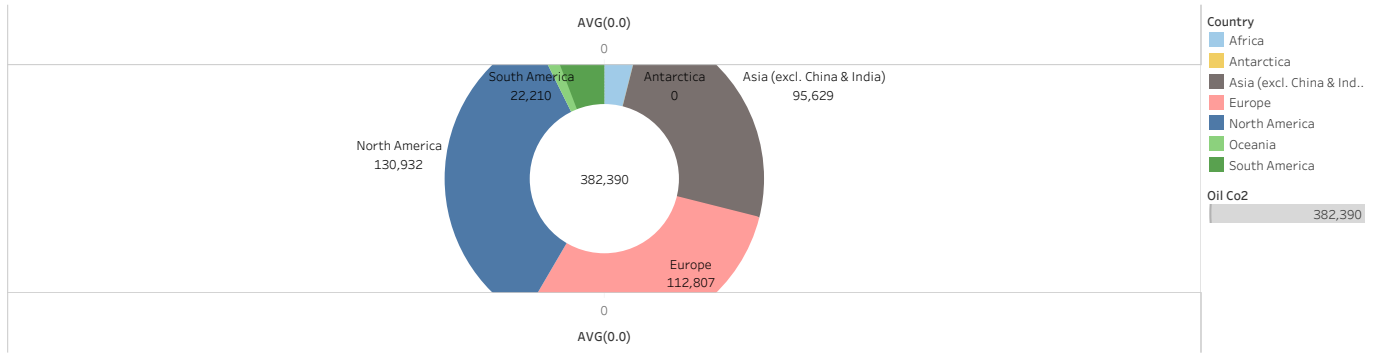
Co2 Emission Story

Co2 Emission due to External Reaso..	Continents Contribution to Coal C..	Continents Contribution to Ceme..	Continents Contribution to Gas C..	Continents Contribution to Flarin..	Continents Contribution to Oil Co..	Co2 Emission for the Past 10 years	Co2 Emissions India vs United States	Overall Contribution by India and China in ..
--------------------------------------	-------------------------------------	-----------------------------------	------------------------------------	-------------------------------------	-------------------------------------	------------------------------------	--------------------------------------	---

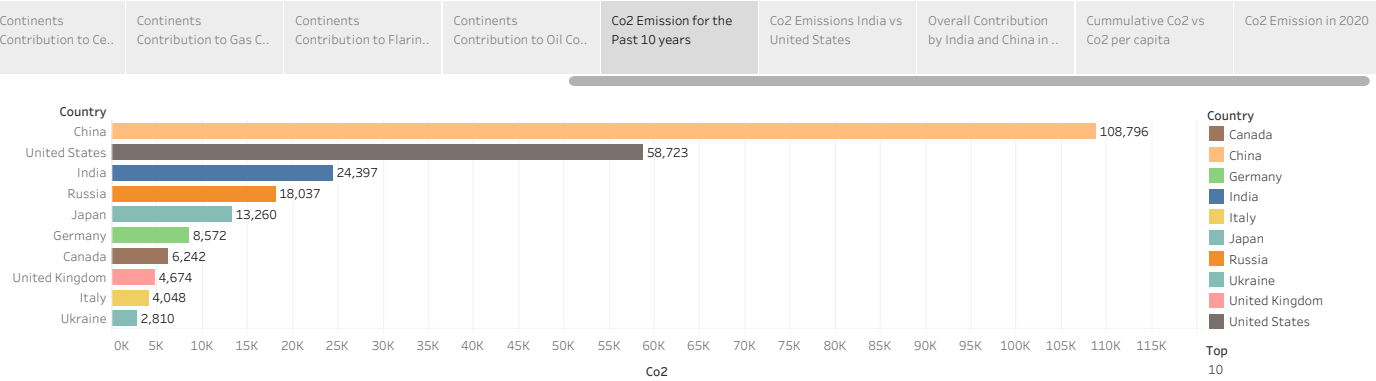


Co2 Emission Story

Continents Contribution to Co..	Continents Contribution to Ceme..	Continents Contribution to Gas C..	Continents Contribution to Flarin..	Continents Contribution to Oil Co..	Co2 Emission for the Past 10 years	Co2 Emissions India vs United States	Overall Contribution by India and China in ..	Cummulative Co2 vs Co2 per capita
------------------------------------	--------------------------------------	---------------------------------------	--	--	---------------------------------------	---	--	--------------------------------------

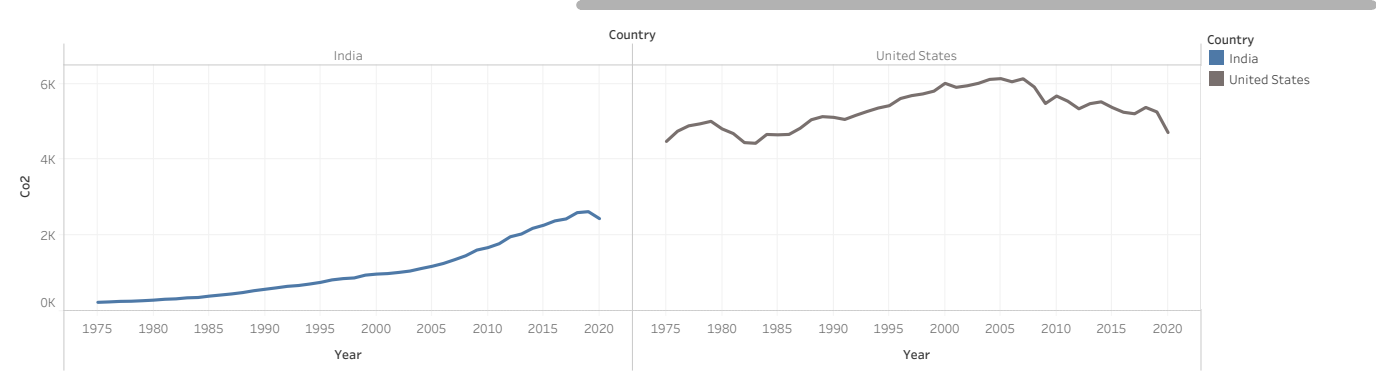


Co2 Emission Story



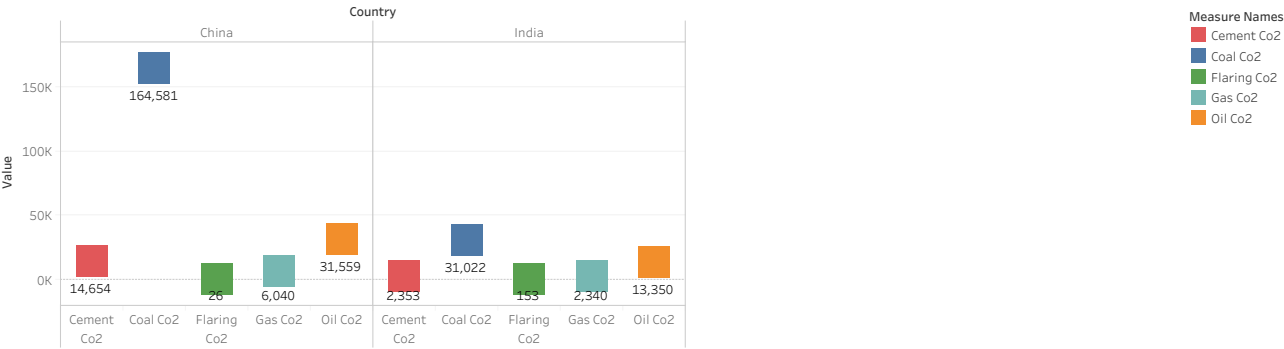
Co2 Emission Story

Continents Contribution to ..	Continents Contribution to Gas C..	Continents Contribution to Flarin..	Continents Contribution to Oil Co..	Co2 Emission for the Past 10 years	Co2 Emissions India vs United States	Overall Contribution by India and China in ..	Cummulative Co2 vs Co2 per capita	Co2 Emission in 2020
----------------------------------	---------------------------------------	--	--	---------------------------------------	---	--	--------------------------------------	----------------------



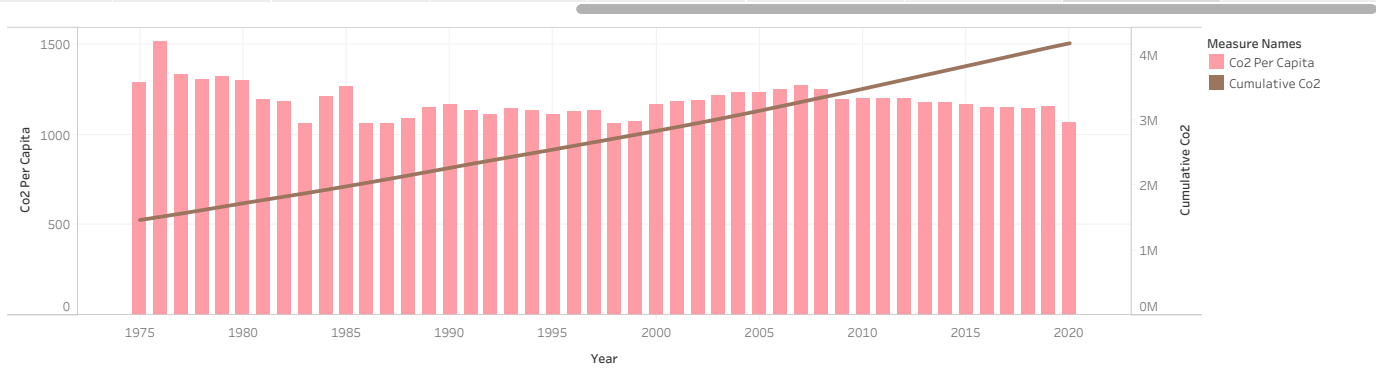
Co2 Emission Story

Continents Contribution to ..	Continents Contribution to Gas C..	Continents Contribution to Flarin..	Continents Contribution to Oil Co..	Co2 Emission for the Past 10 years	Co2 Emissions India vs United States	Overall Contribution by India and China in ..	Cummulative Co2 vs Co2 per capita	Co2 Emission in 2020
----------------------------------	---------------------------------------	--	--	---------------------------------------	---	--	--------------------------------------	----------------------



Co2 Emission Story

Continents Contribution to ..	Continents Contribution to Gas C..	Continents Contribution to Flarin..	Continents Contribution to Oil Co..	Co2 Emission for the Past 10 years	Co2 Emissions India vs United States	Overall Contribution by India and China in ..	Cummulative Co2 vs Co2 per capita	Co2 Emission in 2020
----------------------------------	---------------------------------------	--	--	---------------------------------------	---	--	--------------------------------------	----------------------



Co2 Emission Story

