

Movie Analytics Dashboard

Total Revenue

310,327,319,839

Total Budget

96,416,855,000

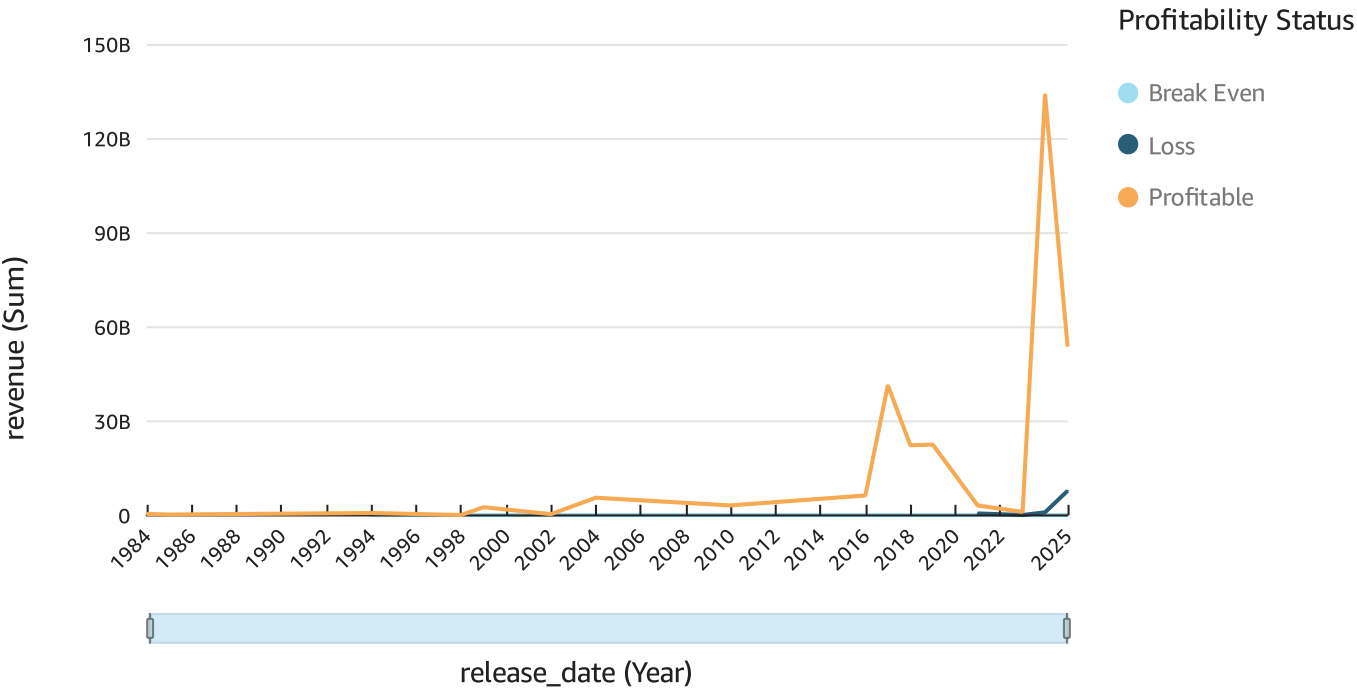
Average ROI

3.58

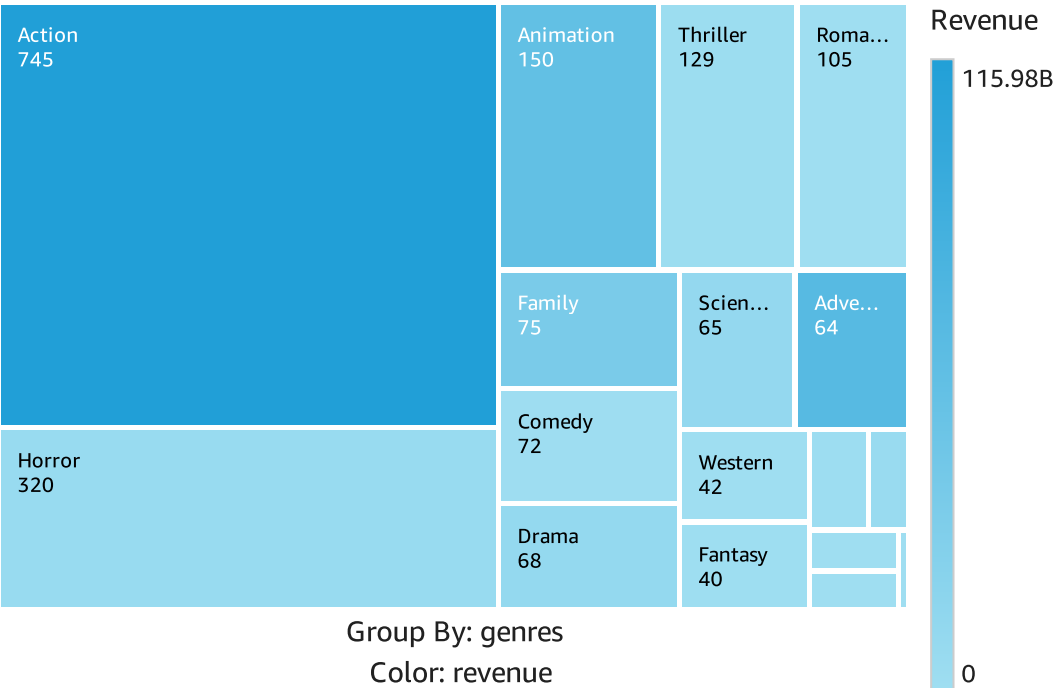
Average Rating

6.41

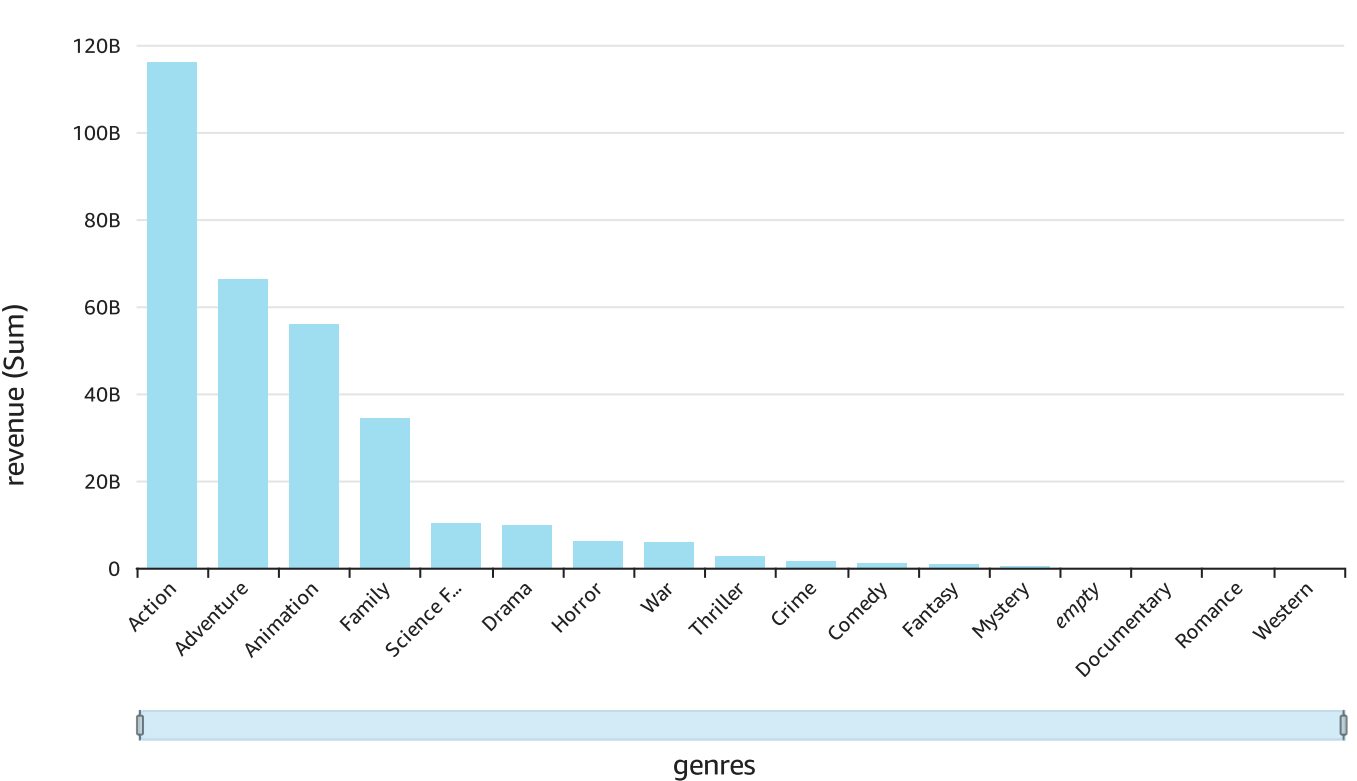
Revenue Trends Over Time



Revenue by Genres



Genre Performance



Genre Analytics Deep Dive

genres	revenue	vote_average	roi
Action	\$115,977,004,757.00	6.48	0.82
Adventure	\$66,096,940,731.00	7.54	7.78
Animation	\$55,877,564,510.00	7.05	2.64
Comedy	\$1,082,819,262.00	5.52	3.24
Crime	\$1,401,152,642.00	7.22	0.29
Drama	\$9,695,803,310.00	6.98	5.11
Family	\$34,222,832,334.00	5.74	1.87
Fantasy	\$748,497,843.00	5.71	-0.22
Horror	\$6,178,132,688.00	5.86	14.13
Mystery	\$302,538,814.00	6.64	5.74
Science Fiction	\$10,171,095,765.00	6.76	0.25
Thriller	\$2,692,457,881.00	6.06	0.77
War	\$5,880,479,302.00	7.41	2.06