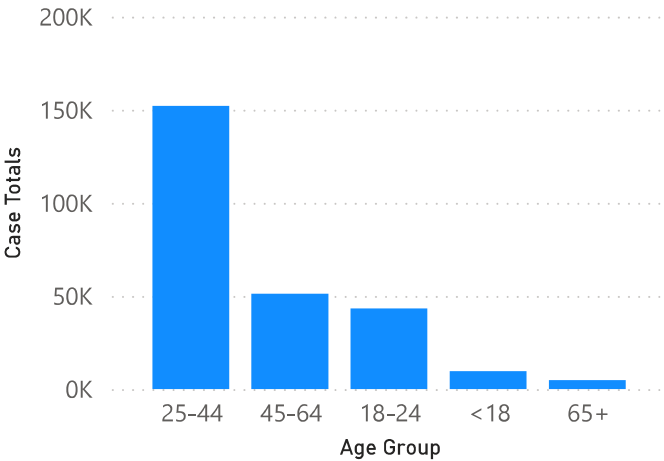


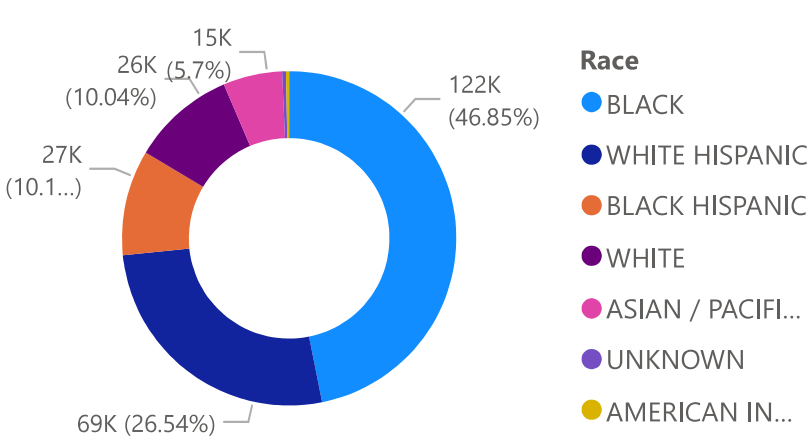


# NEW YORK CITY ARREST DATA 2024

Case Totals by Age Group



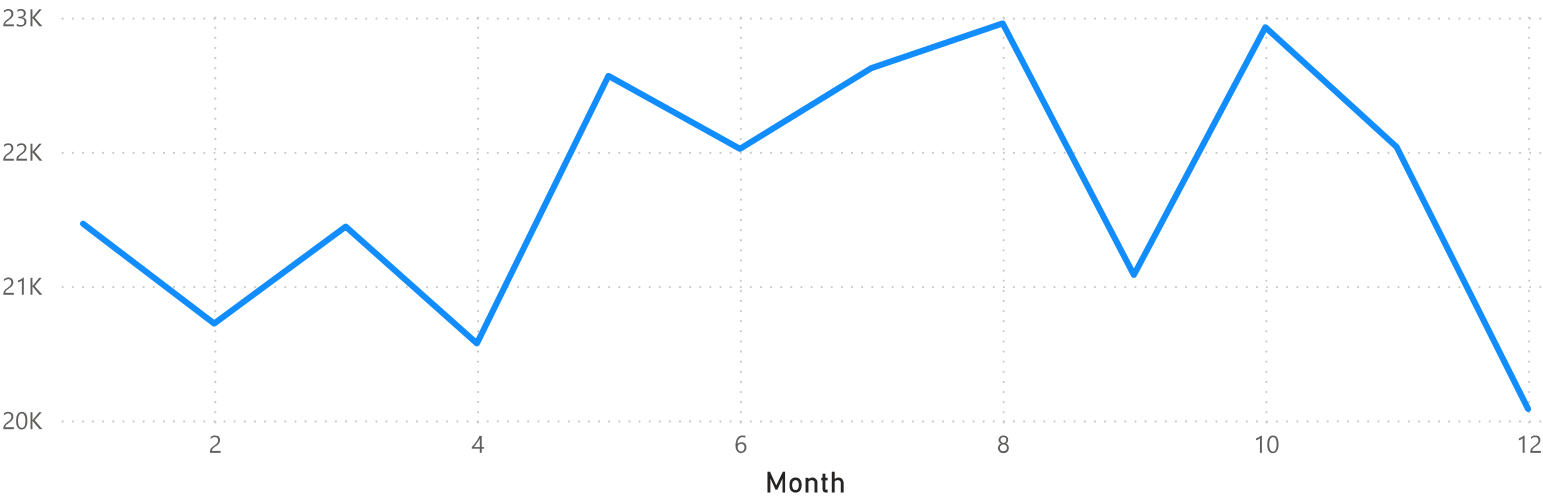
Cases by Race



Cases by Gender



Cases by Month



Offense Type	Sum of Cases	Sum of Percentage
ADMINISTRATIVE CODE	159	0.1%
ADMINISTRATIVE CODES	2	0.0%
ALCOHOLIC BEVERAGE CONTROL LAW	193	0.1%
ANTICIPATORY OFFENSES	69	0.0%
ARSON	121	0.0%
ASSAULT 3 & RELATED OFFENSES	38238	14.7%
BURGLAR'S TOOLS	739	0.3%
BURGLARY	6450	2.5%
CANNABIS RELATED OFFENSES	397	0.2%
CHILD ABANDONMENT/NON SUPPORT 1	84	0.0%
CRIMINAL MISCHIEF & RELATED OF	11854	4.6%
CRIMINAL TRESPASS	2769	1.1%
DANGEROUS DRUGS	18519	7.1%
DANGEROUS WEAPONS	10780	4.1%
DISORDERLY CONDUCT	375	0.1%
DISRUPTION OF A RELIGIOUS SERV	6	0.0%
ESCAPE 3	12	0.0%
FELONY ASSAULT	22606	8.7%
FOR OTHER AUTHORITIES	1390	0.5%
FORGERY	4961	1.9%
FORTUNE TELLING	1	0.0%
FRAUDS	1020	0.4%
FRAUDULENT ACCOSTING	44	0.0%
GAMBLING	352	0.1%
GRAND LARCENY	11804	4.5%
GRAND LARCENY OF MOTOR VEHICLE	2086	0.8%
Total	260503	100.0%