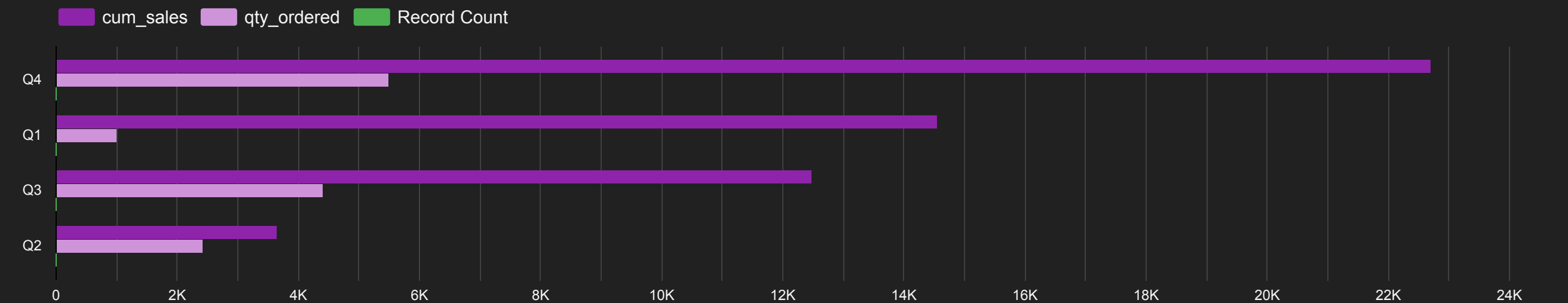


Sales Prediction

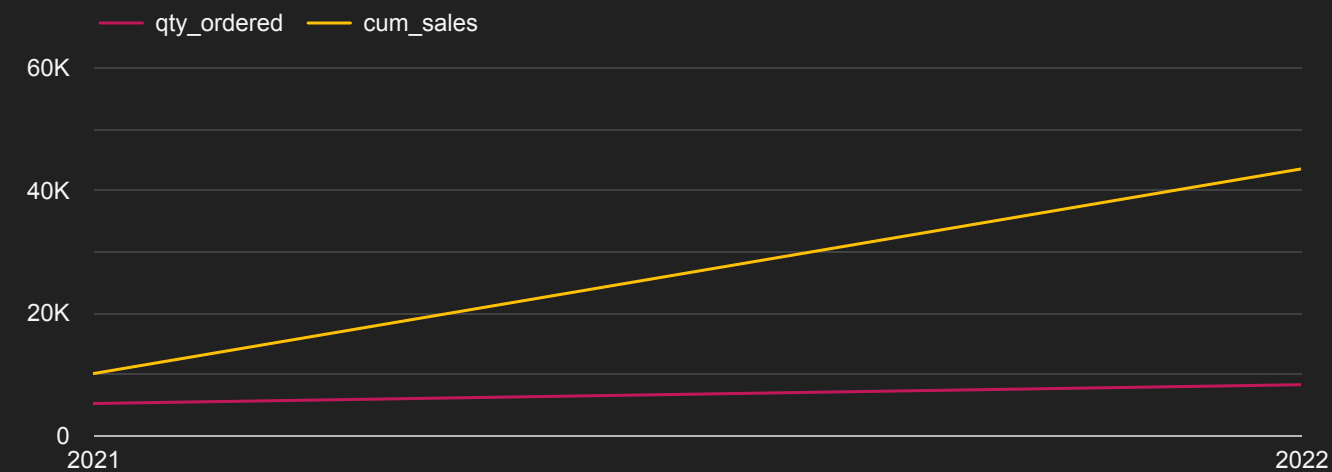
year ▾

quarter ▾

quantity ordered v/s quarter



qty_ordered and cum_sales



	year	quarter	qty_ordered	sales_quartile	cum_sales ▾
1.	2022	Q4	497	Q1	<div></div>
2.	2022	Q3	2970	Q4	<div></div>
3.	2022	Q2	2521	Q4	<div></div>
4.	2022	Q1	2213	Q3	<div></div>
5.	2021	Q4	2197	Q3	<div></div>
6.	2021	Q3	1713	Q2	<div></div>
7.	2021	Q2	508	Q1	<div></div>
8.	2021	Q1	714	Q2	<div></div>

Sales Breakdown by discount range

Total (discount_amount)

33,200,039.7

Total orders

5,764

Total Rvenue(after_discount)

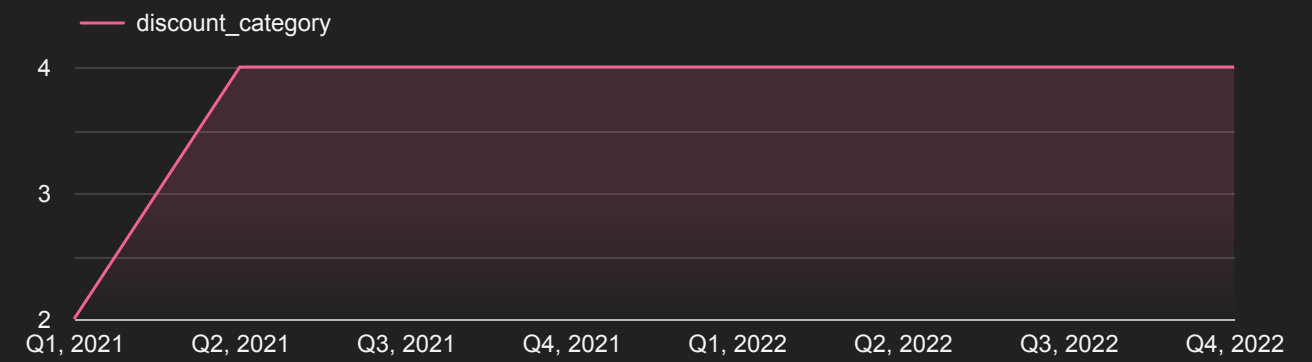
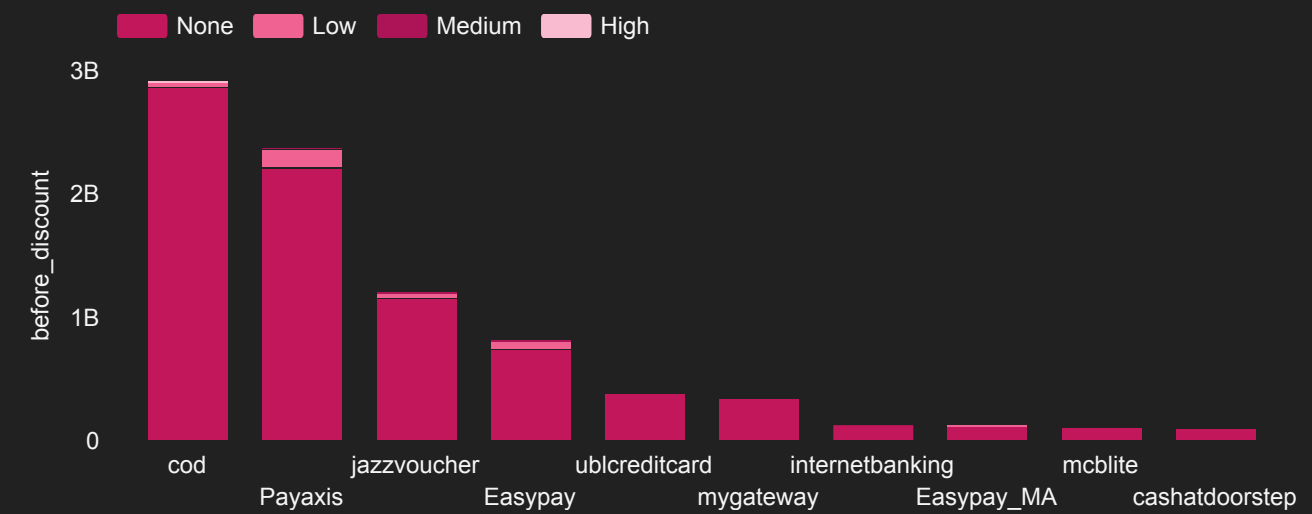
8,515,253,661.42

Total Revenue (before_discount)

8,548,453,652.8

Profit estimated

3,953,452,557.42



	discount_range	discou...	id ▾	before_di...	after_discount	discount_percent
1.	No Discount	None				
2.	0–10%	Low				
3.	10–20%	Low				
4.	20–30%	Medium				
5.	Above 50%	High				
6.	30–50%	Medium				
7.	30–50%	High				

