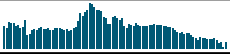








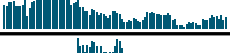


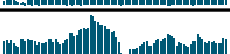
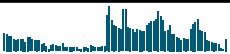



					STOCK WATCHLIST WITH LIVE DATA										
Name	Open	High	Low	Previous Close	LPT [Last Trading Price]	Change	Change %	Volume	52 High	52 Low	Market Cap	PE	5 DAY %	30 DAY %	100 DAY CHART
IRFC	144.35	152.50	141.51	144.35	152.25	+7.90	+5.47%	43,656,448	229.00	65.75	1,984 CR	31 x	-1.99%	-15.81%	
BAJFINANCE	7,264.85	7,295.40	7,160.05	7,269.40	7,215.00	-54.40	-0.75%	903,805	8,173.00	6,187.80	4,446 CR	30 x	-6.34%	+5.12%	
TATAMOTORS	916.00	924.80	893.85	927.85	924.80	-3.05	-0.33%	21,177,886	1,179.00	613.70	3,385 CR	8 x	-4.19%	-14.15%	
ICICIBANK	1,241.00	1,247.80	1,229.75	1,233.90	1,236.70	+2.80	+0.23%	12,219,259	1,362.35	899.00	105 CR	19 x	-2.96%	+0.84%	
WIPRO	531.55	533.80	520.30	531.45	528.25	-3.20	-0.60%	5,751,402	579.90	375.05	33 CR	25 x	-3.38%	+2.15%	
RELIANCE	2,745.95	2,802.00	2,730.20	2,741.45	2,798.95	+57.50	+2.10%	8,510,404	3,217.60	2,220.30	18,922 CR	28 x	-4.46%	-6.73%	
HDFCBANK	1,630.00	1,656.80	1,622.00	1,617.80	1,651.25	+33.45	+2.07%	14,867,203	1,794.00	1,363.55	150 CR	18 x	-4.34%	+0.82%	
RAILTEL	392.75	419.60	385.30	394.75	417.00	+22.25	+5.64%	4,422,387	617.80	202.50	134 CR	52 x	-8.15%	-16.60%	
ZOMATO	266.00	280.90	262.60	266.10	279.80	+13.70	+5.15%	68,958,719	298.25	101.00	2,427 CR	413 x	+2.06%	+9.28%	
SBIN	772.25	784.40	772.25	770.65	781.00	+10.35	+1.34%	8,560,960	912.00	543.20	6,971 CR	10 x	-2.00%	-4.28%	
BANKBARODA	243.00	248.69	240.85	242.67	247.50	+4.83	+1.99%	14,466,416	299.70	187.85	1,280 CR	7 x	-0.57%	-1.47%	
YESBANK	21.26	21.62	21.10	21.26	21.60	+0.34	+1.60%	92,773,547	32.85	15.70	676 CR	45 x	-3.66%	-10.07%	
SUZLON	68.10	74.20	66.10	70.93	73.88	+2.95	+4.16%	135,896,990	86.04	26.30	1,005 CR	116 x	-7.35%	-4.67%	
INFY	23.14	23.22	23.08	22.91	23.21	+0.30	+1.29%	483,283	23.48	16.04	97 CR	30 x	+3.66%	+1.80%	
BAC	40.05	40.15	39.89	39.96	40.03	+0.07	+0.18%	1,894,968	44.44	24.96	311 CR	14 x	+2.07%	+0.91%	
TCS	10.08	10.43	9.31	10.25	9.50	-0.75	-7.32%	6,125	37.80	7.50	0 CR	#N/A	+4.74%	-39.10%	