

# Blinkit

India's Last Minute App

## FILTER PANEL

### Outlet Location Type

All

### Outlet Size

All

### Item Type

All



\$1M

TOTAL SALE



\$141

AVG SALES



9K

NO OF ITEMS



3.92

AVG RATING



Total Sales

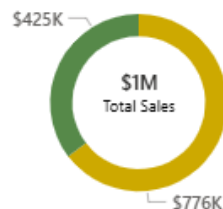
Average Sales

No of items

Average Rating

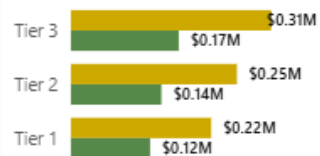
### Fat Content

Low Fat Regular

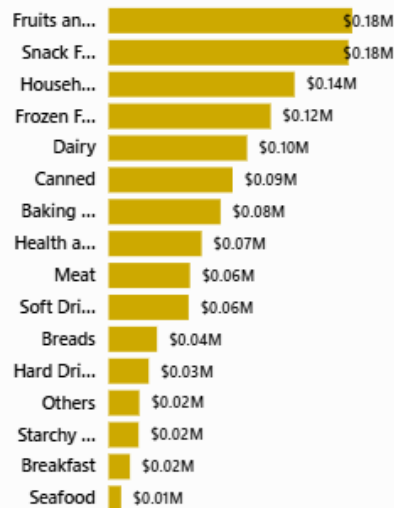


### Fat Content by Outlet

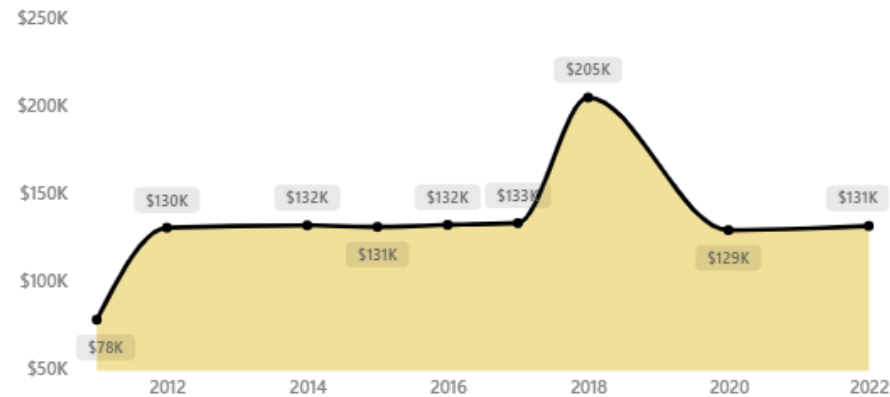
Low Fat Regular



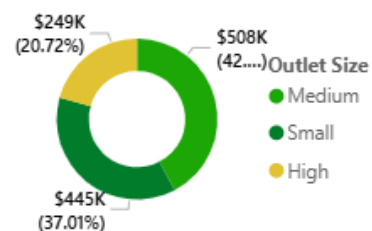
### ITEM TYPE



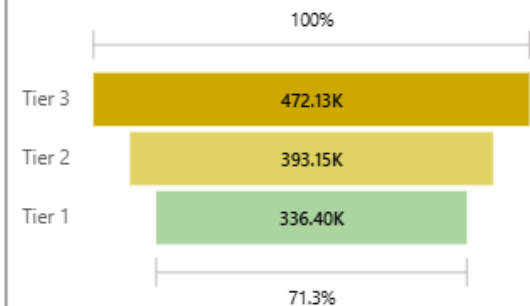
### OUTLET ESTABLISHMENT



### OUTLET SIZE



### OUTLET LOCATION



Outlet Type	Total Sales	No of items	Average Sales	Average Rating	Item Visibility
Grocery Store	\$1,51,939	1083	\$140	4	0.10
Supermarket Type1	\$7,87,550	5577	\$141	4	0.06
Supermarket Type2	\$1,31,478	928	\$142	4	0.06
Supermarket Type3	\$1,30,715	935	\$140	4	0.06