

BANK LOAN REPORT | SUMMARY



SUMMARY

OVERVIEW

DETAILS

Purpose

All

Grade

All

State

All

TOTAL LOAN APPLICATION

38.6K

TOTAL FUNDED AMOUNT

\$409.3M

TOTAL AMOUNT RECIEVED

\$446.5M

AVG INTEREST RATE

12.8%

AVG DTI

12.2%

GOOD LOAN ISSUED



Good Loan Applications

33K

Good Loan Funded Amount

\$343.9M

Good Loan Recieved Amount

\$409.3M

BAD LOAN ISSUED



Bad Loan Applications

5K

Bad Loan Funded Amount

\$65.4M

Bad Loan Recieved Amount

\$37.2M

LOAN STATUS

Loan Status	Total Loan Application	Total Funded Amount	Total Amount Recieved	Avg Interest Rate	Average DTI
Current	1098	\$1,88,66,500	\$2,41,99,914	15.10%	14.72%
Charged Off	5313	\$6,54,30,775	\$3,72,23,732	13.89%	14.01%
Fully Paid	32165	\$32,49,92,755	\$38,50,84,364	12.53%	11.76%
Grand Total	38576	\$40,92,90,030	\$44,65,08,010	12.79%	12.15%

BANK LOAN REPORT | OVERVIEW



SUMMARY

OVERVIEW

DETAILS

Select Measure

Total Loan Application

Good VS Bad Loan

All

Grade

All

State

All

TOTAL LOAN APPLICATION

38.6K

TOTAL FUNDED AMOUNT

\$409.3M

TOTAL AMOUNT RECIEVED

\$446.5M

AVG INTEREST RATE

12.8%

AVG DTI

12.2%

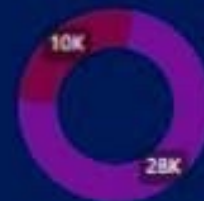
Total Loan Application by Home Ownership

Ownership RENT MORTGAGE OWN OTHER NONE



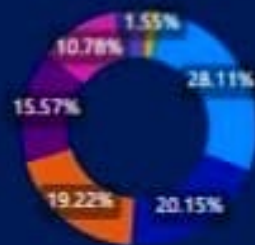
Total Loan Application by Term

Term 36 months 60 months

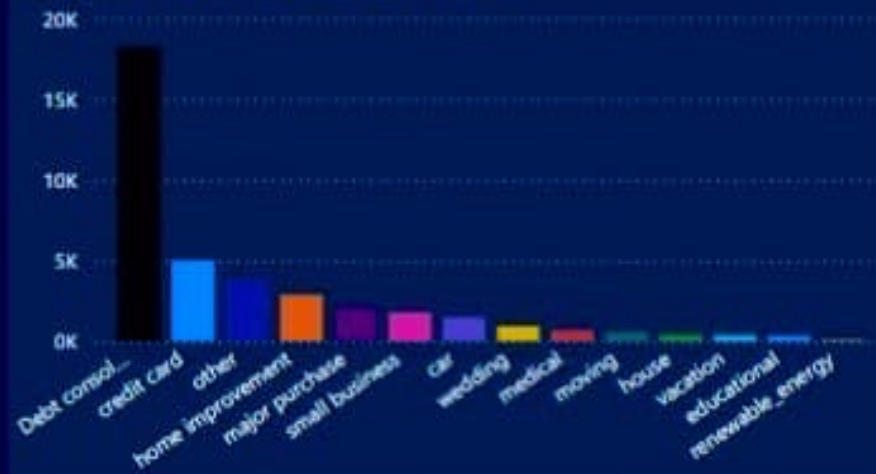


Total Funded Amount by Grade

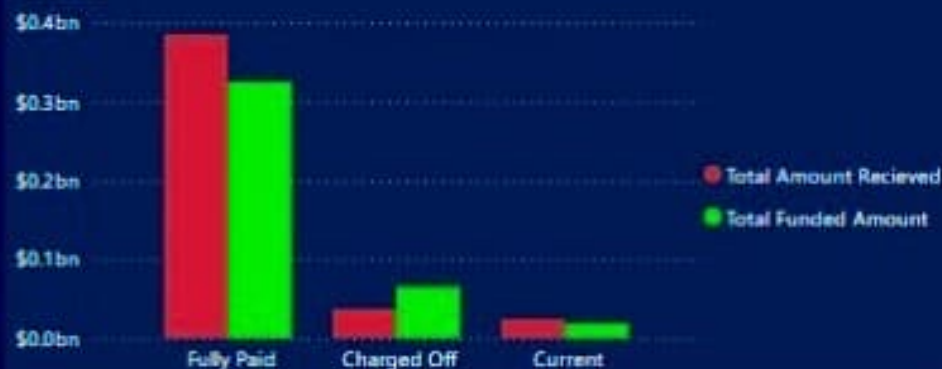
Grade B C A D E F G



Total Loan Application by Purpose



Total Amount Recieved and Total Funded Amount by Loan Status



BANK LOAN REPORT | DETAILS



SUMMARY

OVERVIEW

DETAILS

TOTAL LOAN APPLICATION

38.6K

TOTAL FUNDED AMOUNT

\$409.3M

TOTAL AMOUNT RECIEVED

\$446.5M

AVG INTEREST RATE

12.8%

AVG DTI

12.2%

ID	Purpose	Home Ownership	State	Grade	Sub Grade	Loan Type	Total Funded Amount	Interest Rate	Installment	Total Amount Recieved
1000321	car	MORTGAGE	NJ	D	D3	BAD LOAN	\$6,000	17.27%	149.99	\$6,472
1001581	car	MORTGAGE	TX	A	A1	GOOD LOAN	\$6,000	6.03%	182.62	\$6,493
1001743	car	RENT	CA	C	C2	GOOD LOAN	\$2,550	14.27%	87.49	\$3,018
1002790	car	RENT	NV	B	B1	GOOD LOAN	\$4,200	9.91%	135.35	\$4,872
1003699	car	OWN	MN	B	B2	GOOD LOAN	\$5,150	10.65%	111.08	\$5,845
1004019	car	MORTGAGE	NY	A	A1	GOOD LOAN	\$6,000	6.03%	182.62	\$6,569
1004136	car	MORTGAGE	GA	B	B1	GOOD LOAN	\$5,000	9.91%	161.13	\$5,800
1004390	car	MORTGAGE	IL	A	A2	GOOD LOAN	\$5,000	6.62%	153.52	\$5,182
1005153	car	RENT	GA	B	B2	GOOD LOAN	\$3,000	10.65%	97.72	\$3,027
1006327	car	RENT	FL	C	C1	GOOD LOAN	\$4,500	13.49%	103.53	\$5,570
1006769	car	MORTGAGE	PA	A	A3	BAD LOAN	\$4,000	7.51%	124.45	\$2,479
1006771	car	MORTGAGE	NC	B	B2	GOOD LOAN	\$5,000	10.65%	107.85	\$5,802
1007711	car	RENT	AR	D	D5	BAD LOAN	\$4,800	18.25%	122.55	\$3,308
1008040	car	MORTGAGE	VA	B	B2	GOOD LOAN	\$4,000	10.65%	86.28	\$5,033
1008323	car	MORTGAGE	AR	A	A3	GOOD LOAN	\$6,000	7.51%	186.67	\$6,714
1008369	car	RENT	LA	D	D4	GOOD LOAN	\$9,975	17.58%	251.03	\$10,540
1008388	car	RENT	CA	B	B4	GOOD LOAN	\$15,000	12.42%	336.86	\$18,173
1008709	car	MORTGAGE	PA	C	C1	GOOD LOAN	\$4,000	13.49%	135.73	\$4,871
1010097	car	MORTGAGE	MI	A	A1	GOOD LOAN	\$1,500	6.03%	45.66	\$1,529
1010828	car	MORTGAGE	VA	C	C4	GOOD LOAN	\$5,000	15.27%	119.66	\$5,064

Good VS Bad Loan

All

Grade

All

State

All