

Credit Card Transaction Report

Revenue

57M

Total Interest

8M

Transaction Amount

46M

Transaction Count

667K

Card_Category	Sum of Revenue	Sum of Total_Trans_Amt	Sum of Interest_Earned
Platinum	1135608	953314	161629
Gold	2533682	2091362	384755
Silver	5659109	4647596	821923
Blue	47188612	37840749	6614173
Total	56517011	45533021	7982480

Q4

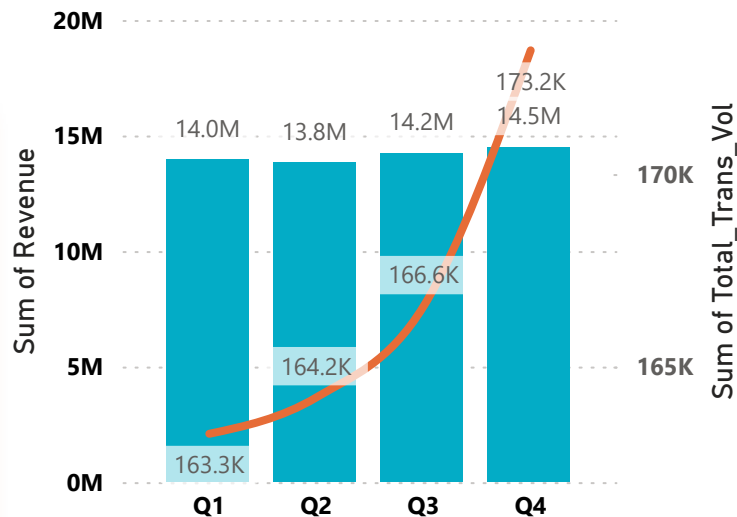
Q3

Q2

Q1

Qtr Revenue and Total Trans Count

Sum of Revenue Sum of Total_Trans_Vol



Week_Start_Date

All

F

M

Low

Mid

High

Gold

Silver

Blue

Platin...

Revenue by Use Chip

Swipe

36M

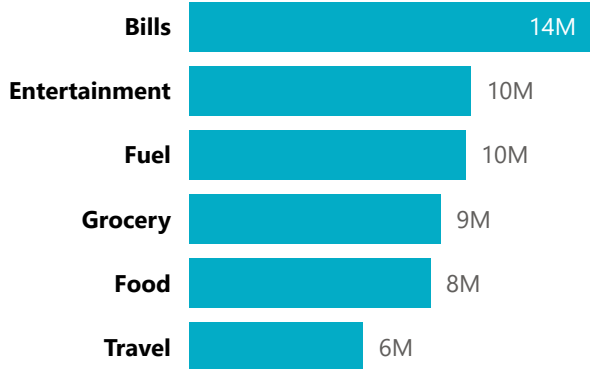
Chip

17M

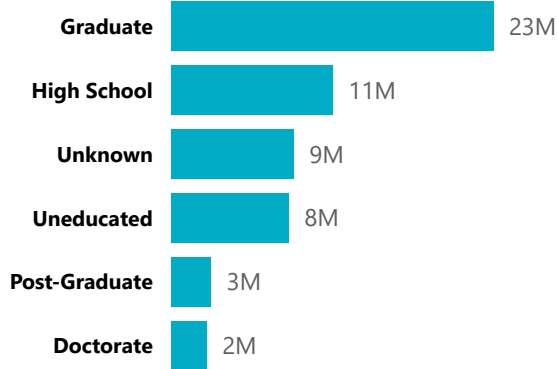
Online

4M

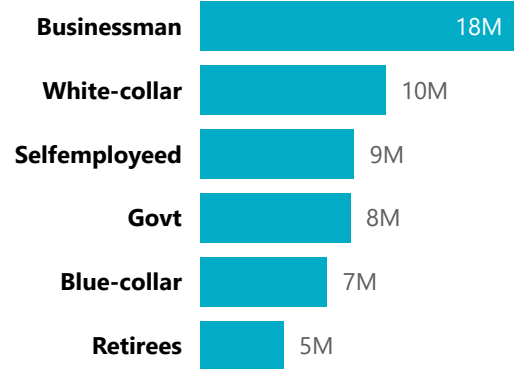
Revenue by Expenditure Type



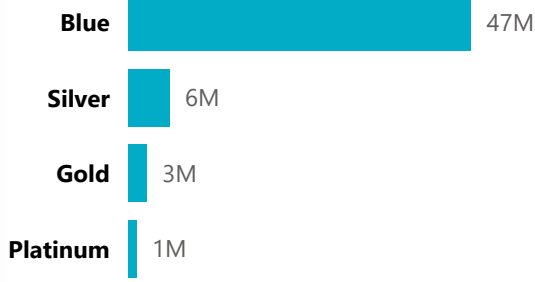
Revenue by Education



Revenue by Customer Job



Revenue by card Category



Credit Card Customer Report

Revenue

57M

Trans. Amount

46M

Total Income

588M

CSS

3.19

Q4

Q3

Q2

Q1

Week_Start_Date

All

Swipe

Online

Chip

Gold

Silver

Blue

Platin...

M

31M

F

26M

Revenue by Age Group

20-30

30-40

40-50

50-60

60+

4M

6M

11M

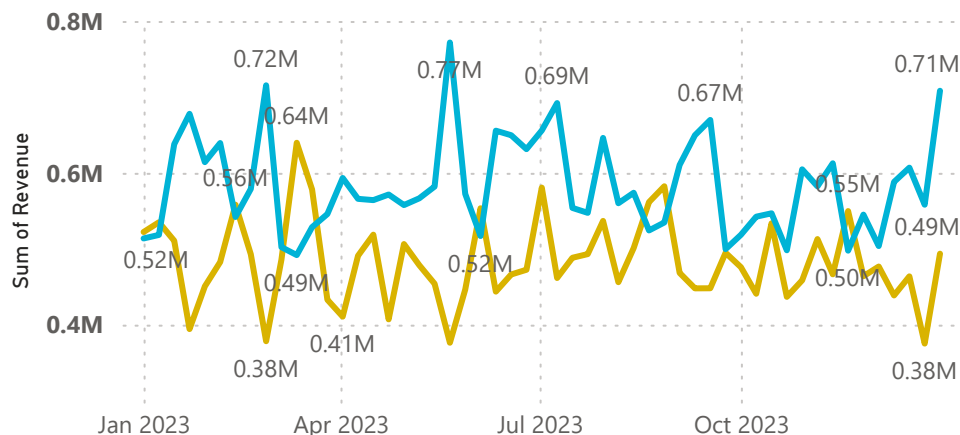
9M

10M

14M

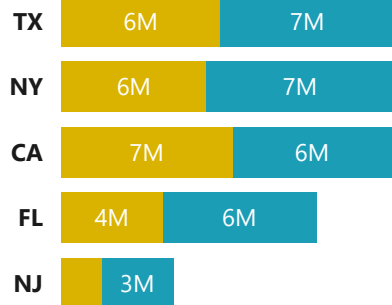
10M

Revenue by Week




Customer_Job	Sum of Revenue	Sum of Income	Sum of Interest_Earned
Blue-collar	7040606	73516911	967751
Businessman	17697472	190350431	2584604
Govt	8335534	90834727	1182231
Retirees	4617448	49619308	641692
Selfemployed	8542826	77659931	1141510
White-collar	10283124	105618475	1464691
Total	56517011	587599783	7982480

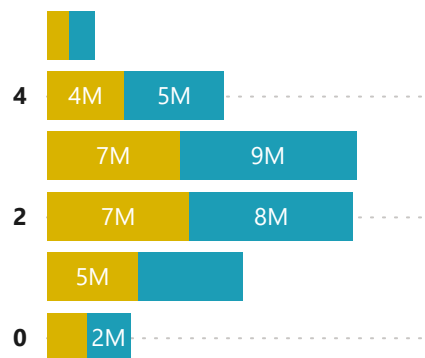
Top 5 States



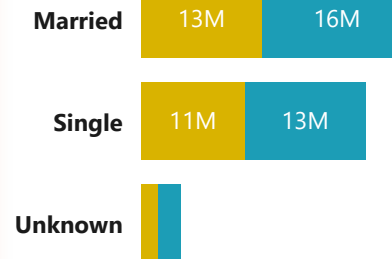
Salary Group



Dependent Count



marital Status



Education Level

