

Pizza Categories

All

Pizza Size

All

Quantity

All

Order by Year

All

Order by Week

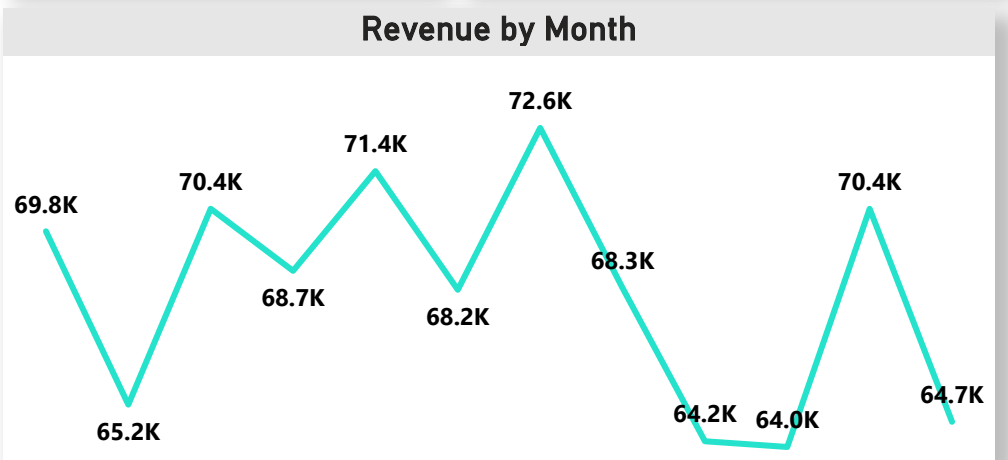
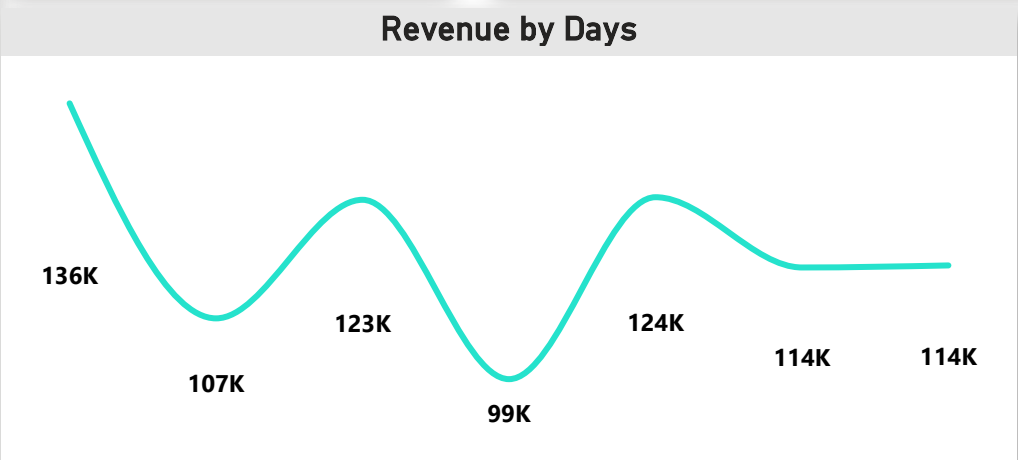

All

Order's Placed by Quarter

All



Pizza Sales Dashboard



Revenue by Name

Name	Total Sales
The Vegetables + Vegetables Pizza	24,374.75
The Thai Chicken Pizza	43,434.25
The Spinach Supreme Pizza	15,277.75
The Spinach Pesto Pizza	15,596.00
The Spinach and Feta Pizza	23,271.25
The Spicy Italian Pizza	34,831.25
The Southwest Chicken Pizza	34,705.75
Total	8,17,860.05

