

Credit Card Customer Report

Q4

Q3

Q2

Q1

Week Start Date

All

Revenue

55.3M

Income

576M

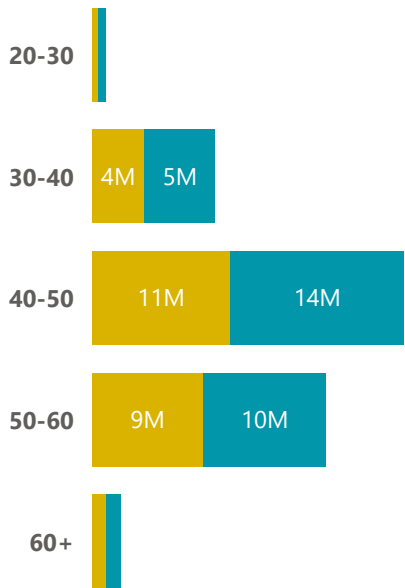
Interest Earned

7.84M

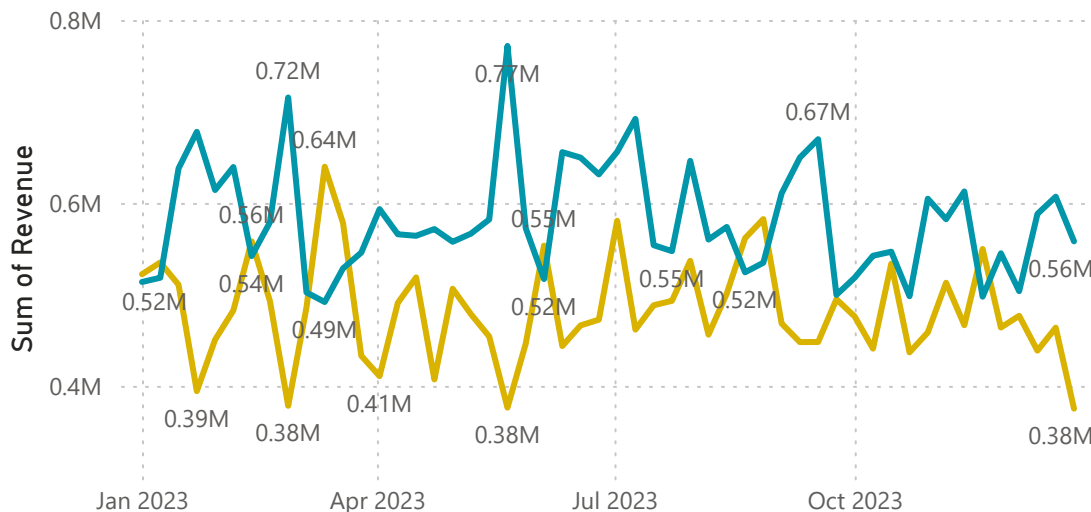
Cust Satisfac

3.19

Age Group

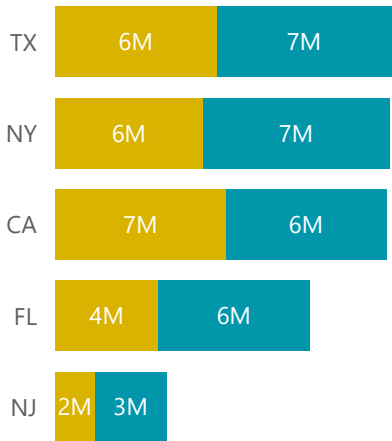


Revenue By week

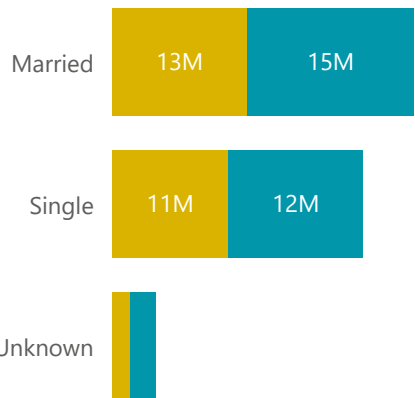


Customer Job	Revenue	Income	Amount
Blue-collar	69,04,278.57	72262158	5488838
Businessman	1,73,87,832.31	186959919	14285412
Govt	81,11,701.37	88773989	6507875
Retirees	45,35,184.24	48675030	3623120
Selfemployed	82,61,757.81	75313288	6395026
White-collar	1,01,14,655.93	103930055	8221742
Total	5,53,15,410.23	575914439	44522013

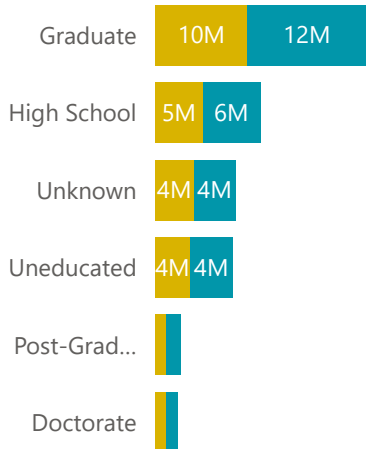
Top5 States



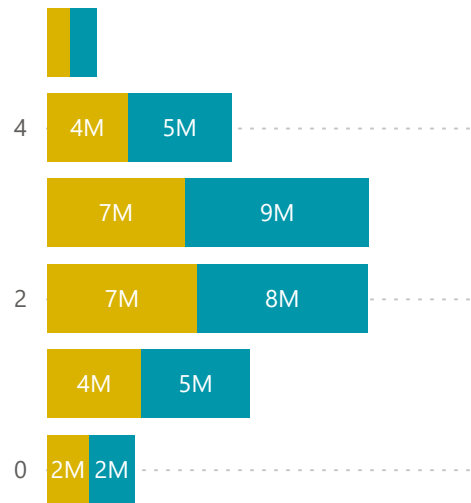
Revenue by Marital Status



Revenue by Educaion



Revenue by Dependent



Revenue by Income Group

