

BANK LOAN REPORT | SUMMARY



Total Loan Application

38.6K

MTD 4.3K MoM 6.9%

Total Funded Amount

\$435.8M

MTD \$54.0M MoM 13.0%

Total Amount Received

\$473.1M

MTD \$58.1M MoM 15.8%

Avg Interest Rate

12.0%

MTD 12.4% MoM 3.5%

Avg DTI

13.3%

MTD 13.7% MoM 2.7%

Summary

Overview

Details

PURPOSE

All

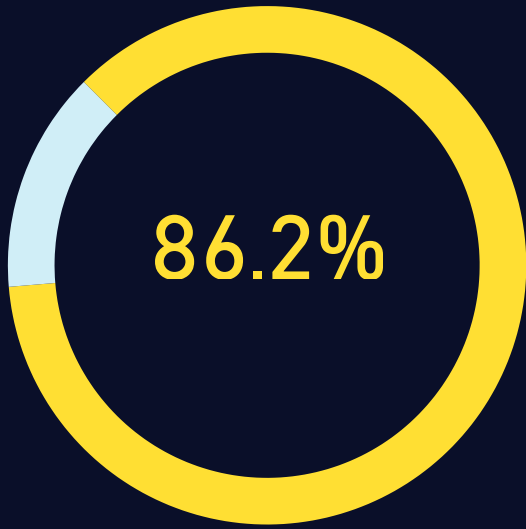
GRADE

All

STATE

All

GOOD LOAN ISSUED



Good loan Application

33K

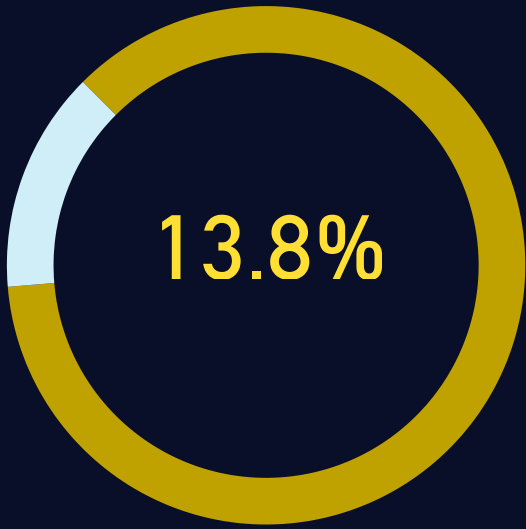
Good loan Funded amount

\$370.2M

Good loan received amount

\$435.8M

BAD LOAN ISSUED



Bad loan Application

5K

Bad loan Funded amount

\$65.5M

Bad loan received amount

\$37.3M

LOAN STATUS

Loan Status	Total Loan Application	Total Funded Amount	Total Amount Received	MTD Funded Amount	MTD Amount Received	Avg Int Rate	Avg DTI
Current	1098	\$1,88,66,500	\$2,41,99,914	\$39,46,625.0	\$49,34,318.0	15.10%	14.72%
Charged Off	5333	\$6,55,32,225	\$3,72,84,763	\$87,32,775.0	\$53,24,211.0	13.88%	14.00%
Fully Paid	32145	\$35,13,58,350	\$41,15,86,256	\$4,13,02,025.0	\$4,78,15,851.0	11.64%	13.17%
Grand Total	38576	\$43,57,57,075	\$47,30,70,933	\$5,39,81,425.0	\$5,80,74,380.0	12.05%	13.33%

BANK LOAN REPORT | OVERVIEW



Total Loan Application

38.6K

MTD
4.3K

MoM
6.9%

Total Funded Amount

\$435.8M

MTD
\$54.0M

MoM
13.0%

Total Amount Received

\$473.1M

MTD
\$58.1M

MoM
15.8%

Avg Interest Rate

12.0%

MTD
12.4%

MoM
3.5%

Avg DTI

13.3%

MTD
13.7%

MoM
2.7%

Summary

Overview

Details

Select Measure

Total Loan Applica... ▾

PURPOSE

All ▾

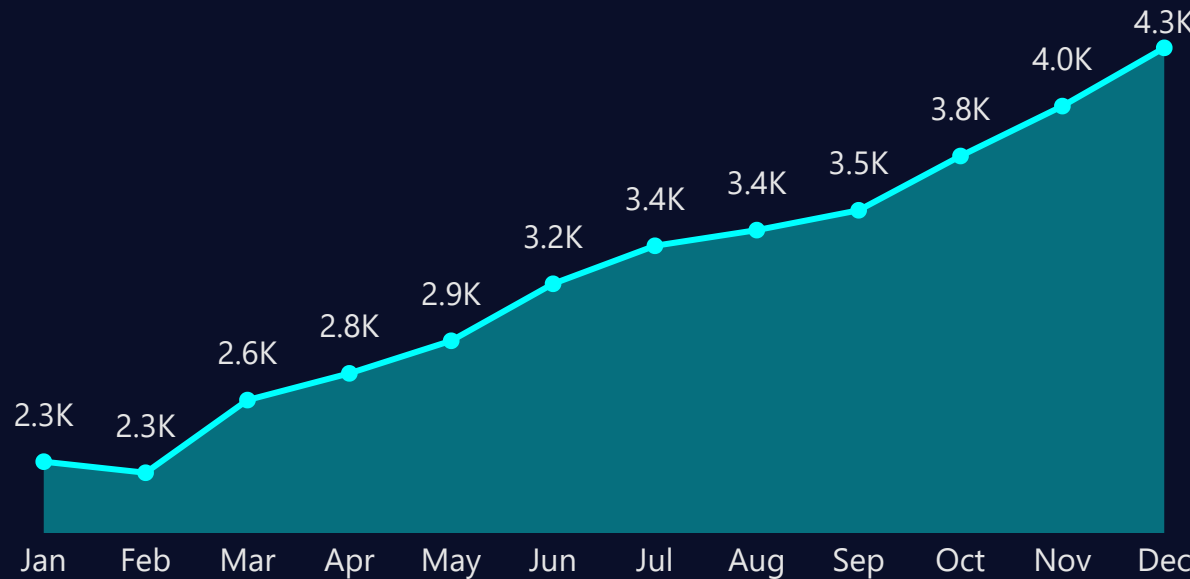
GRADE

All ▾

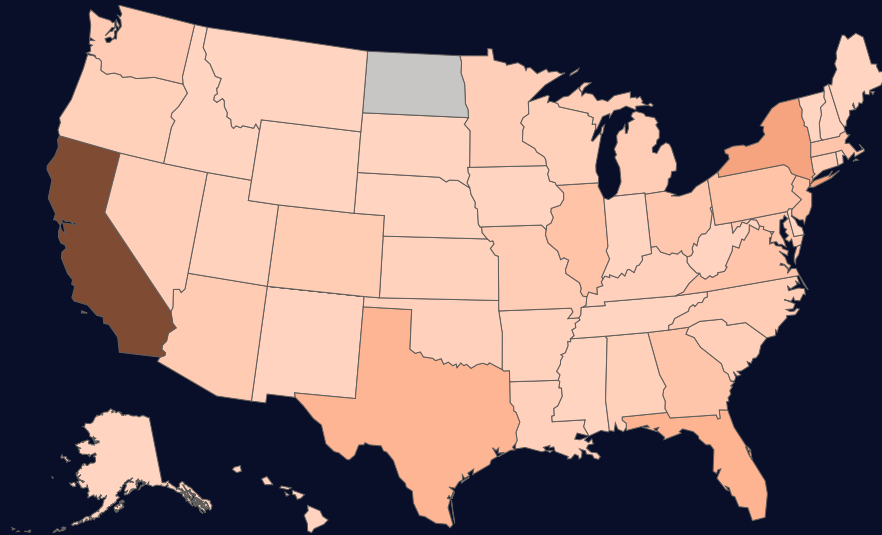
Good vs Bad Loan

All ▾


Total Loan Application by Month



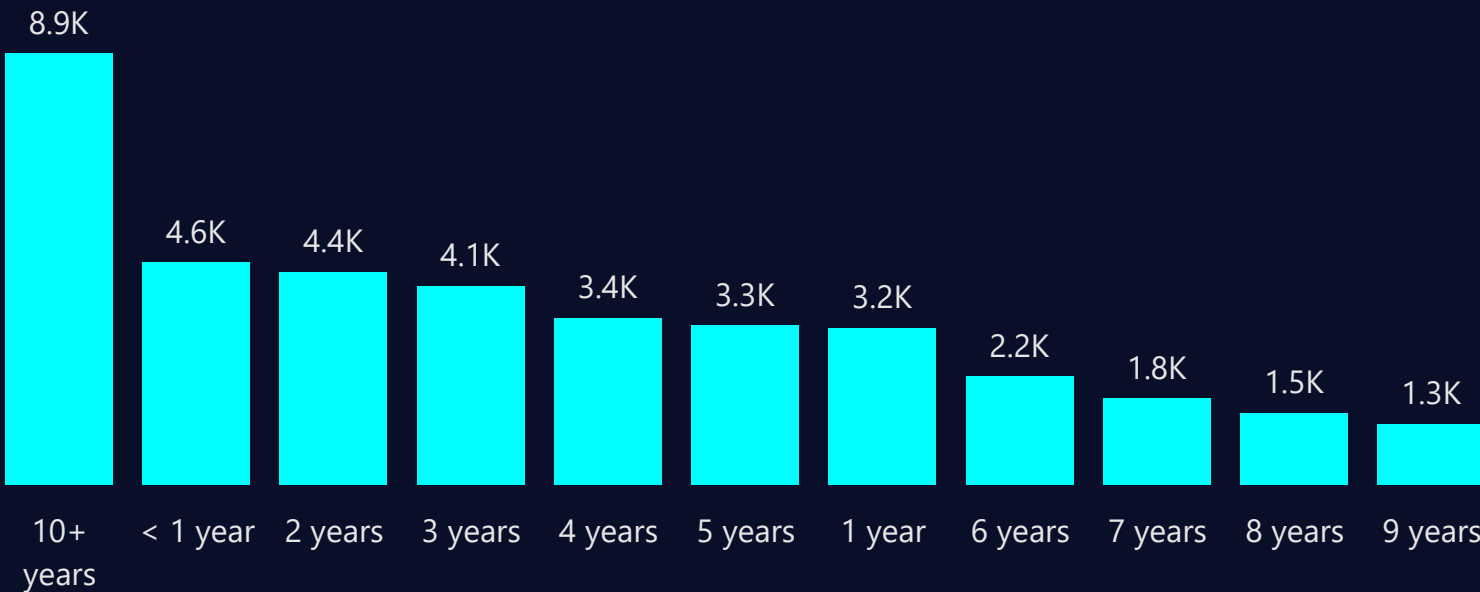
Total Loan Application by State



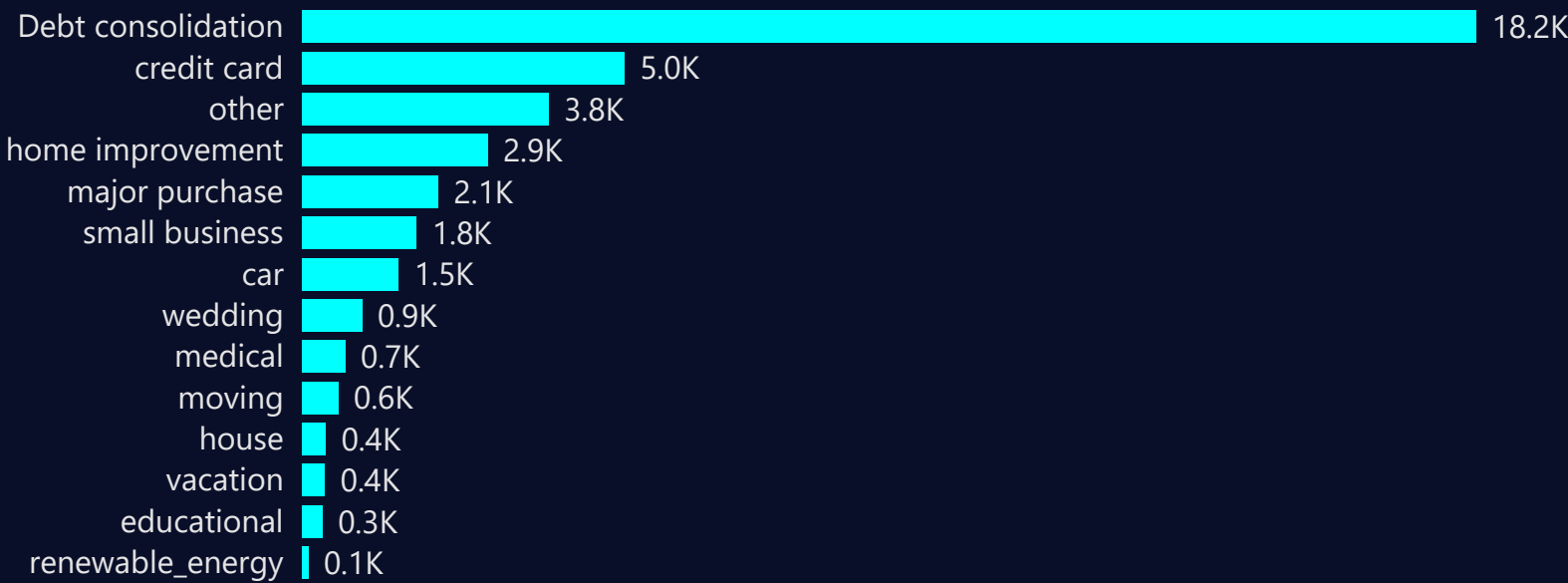
Total Loan Application by Home ownership



Total Loan Application by Employee Length



Total Loan Application by Purpose



BANK LOAN REPORT | DETAILS



Total Loan Application

38.6K

MTD
4.3K

MoM
6.9%

Total Funded Amount

\$435.8M

MTD
\$54.0M

MoM
13.0%

Total Amount Received

\$473.1M

MTD
\$58.1M

MoM
15.8%

Avg Interest Rate

12.0%

MTD
12.4%

MoM
3.5%

Avg DTI

13.3%

MTD
13.7%

MoM
2.7%

Summary

Overview

Details

PURPOSE

All

GRADE

All

Good vs Bad Loan

All

Id	Purpose	Home Ownership	Grade	Sub Grade	Issue Date	Funded Amount	Interest Rate	Installment	Amount Received
54734	Debt consolidation	RENT	B	B4	09 August 2021	\$25,000	0.12	829.10	\$29,330
55742	credit card	RENT	B	B5	08 May 2021	\$7,000	0.11	228.22	\$8,216
57245	Debt consolidation	OWN	C	C2	10 March 2021	\$1,200	0.13	40.50	\$1,458
57416	Debt consolidation	RENT	C	C3	09 November 2021	\$10,800	0.14	366.86	\$13,208
58915	Debt consolidation	RENT	B	B3	08 April 2021	\$7,500	0.10	162.34	\$5,844
59006	credit card	MORTGAGE	C	C5	09 September 2021	\$3,000	0.14	102.92	\$3,705
61390	credit card	MORTGAGE	A	A5	10 February 2021	\$4,000	0.08	125.13	\$4,452
61419	Debt consolidation	RENT	D	D2	10 February 2021	\$5,600	0.15	194.02	\$6,475
62102	Debt consolidation	RENT	B	B1	10 April 2021	\$3,200	0.10	103.08	\$3,414
65426	car	MORTGAGE	B	B1	09 August 2021	\$4,000	0.11	131.22	\$2,755
65640	home improvement	MORTGAGE	C	C2	08 May 2021	\$5,000	0.11	87.19	\$3,154