

← Credit Card Transaction Report: Tanuj

Q1

Q2

Q3

Q4

Week_Start_Date

All

F

M

high

low

mid

Blue

Gold

Platinum

Silver

Total Revenue

55.3M

Total Interest

7.8M

Transaction Amount

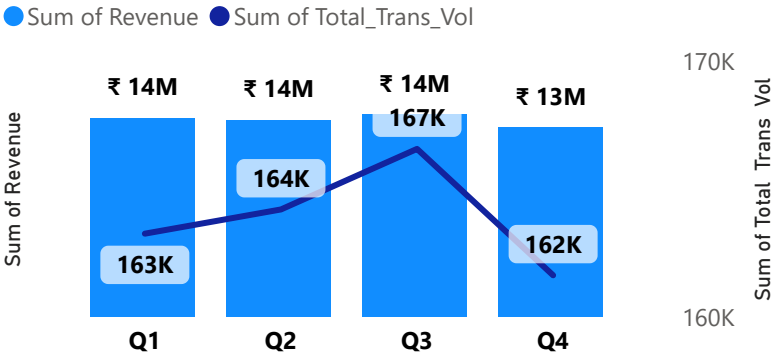
45M

Transaction Count

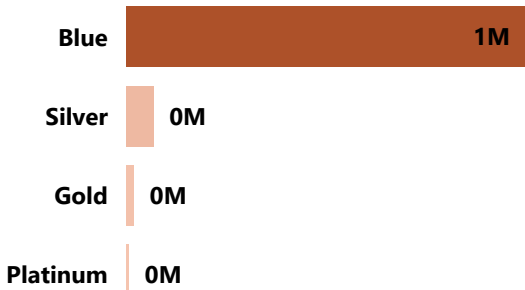
656K

Card_Category	Sum of Revenue	Sum of Interest_Earned	Sum of Annual_Fees
Blue	₹ 4,61,39,397.74	64,95,887.74	2685635
Gold	₹ 24,54,072.16	3,73,784.16	56210
Platinum	₹ 11,35,608.05	1,61,629.05	20665
Silver	₹ 55,86,332.28	8,12,081.28	187505
Total	₹ 5,53,15,410.23	78,43,382.23	2950015

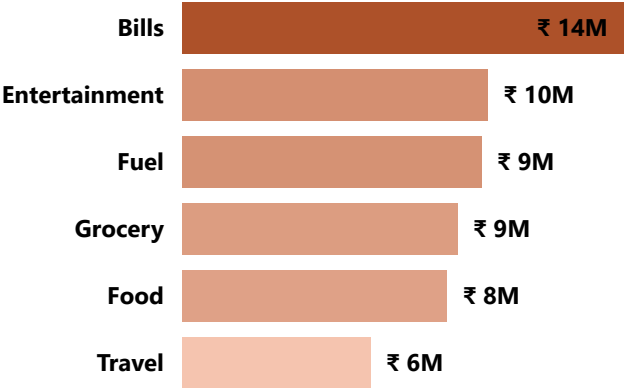
Sum of Revenue and Sum of Total_Trans_Vol by Qtr



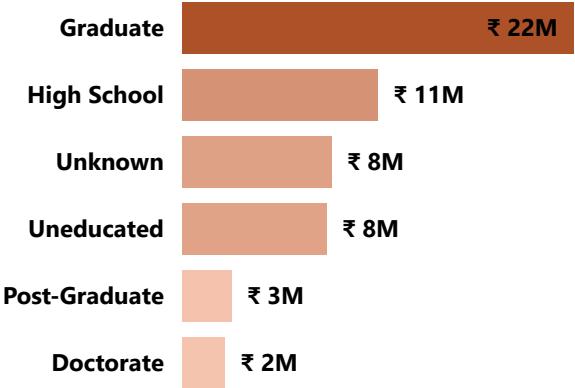
Customer Acq. Cost



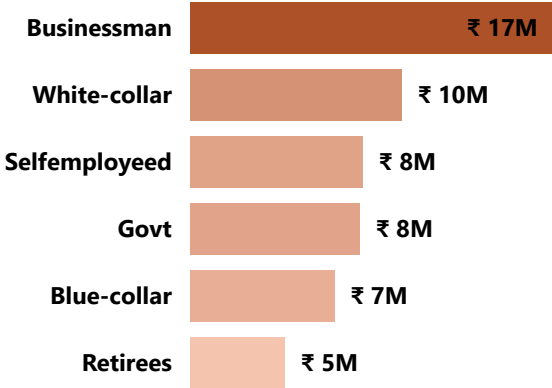
Revenue by Exp Type



Revenue by Education



Revenue by Customer Job



Revenue by Use Chip

