

Employee ID

1470

Type of Attrition

2

Avg. Age

36

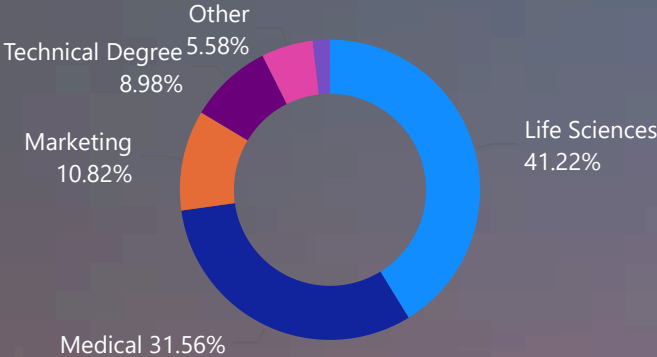
Salary Slap

10k-15k

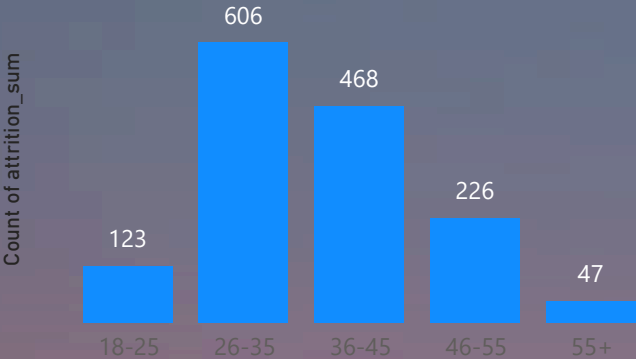
Avg Year

7.0

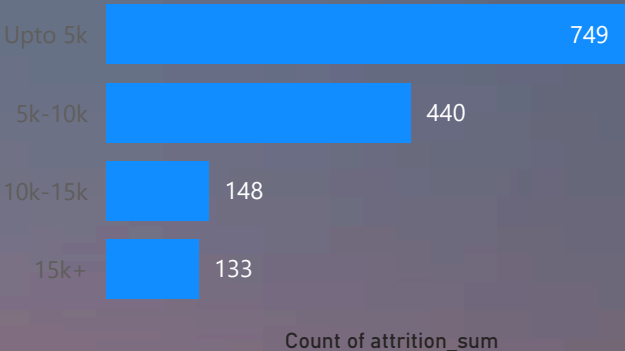
Attrition by Education



Attrition by Age

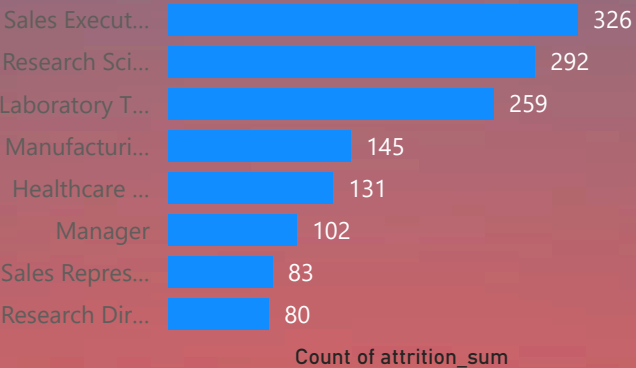


Attrition by Age



JobRole	1	2	3	4	Total
Healthcare Representative	62	50	106	106	324
Human Resources	18	23	17	19	77
Laboratory Technician	67	59	97	98	321
Manager	88	91	120	140	439
Manufacturing Director	60	79	122	94	355
Research Director	57	65	109	87	318
Research Scientist	66	67	105	113	351
Sales Executive	164	126	210	259	759
Total	594	581	917	942	3034

Attrition by Age



Line Graph

