

Hospital Data Analysis

812.92K

Current Year Patie...

1.10M

Past Year Patients

Adult Child

- ☐ Adult
☒ Child

Case Type

- ☐ Day Case
☐ Inpatient
☐ Outpatient

Specialty Group

- ☐ Blood
☐ Bones
☐ ...

Archive Date

1/31/2018 12/31/2020

35.01

Avg Patients

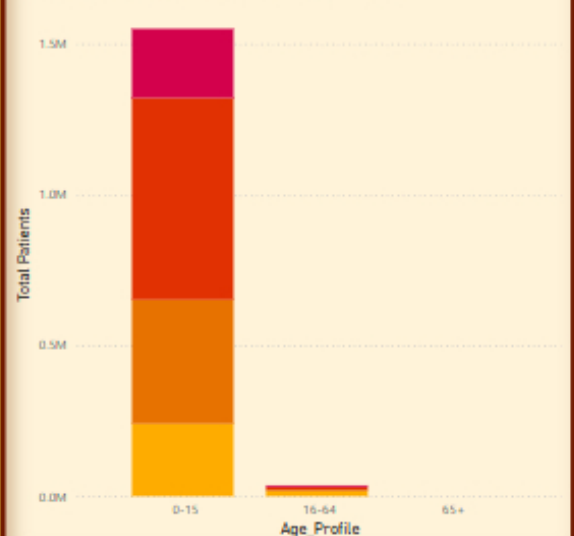
Total Patients by Adult_Child



Adult Child
● Child

Total Patients by Age_Profile and Specialty Group

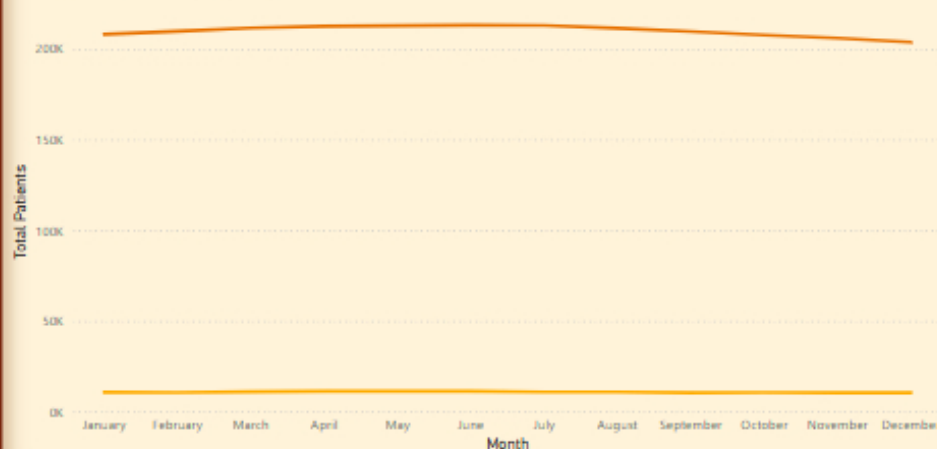
Specialty Group ● Bones ● Child Care ● ENT ● Eyes



Ahmednagar Name	Child Adult_Child	79,689 Total Patients
Akola Name	Child Adult_Child	73,709 Total Patients
Amravati Name	Child Adult_Child	68,831 Total Patients
Aurangabad Name	Child Adult_Child	73,107 Total Patients
Beed Name	Child Adult_Child	78,722 Total Patients
Bhandara Name	Child Adult_Child	71,983 Total Patients
Buldhana Name	Child Adult_Child	82,274 Total Patients
Chandrapur Name	Child Adult_Child	69,749 Total Patients
Dhule Name	Child Adult_Child	78,276 Total Patients

Total Patients by Month and Case_Type

Case_Type ● Day Case ● Outpatient



Total Patients by Month and Case_Type

Case_Type ● Outpatient

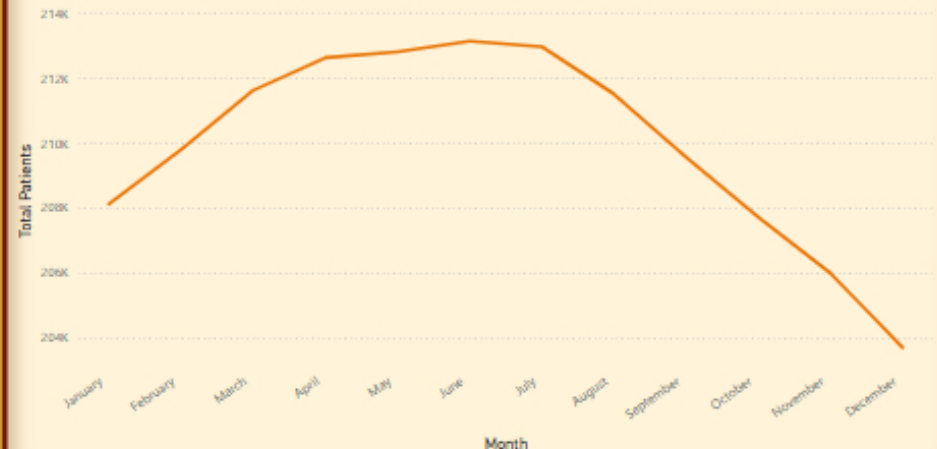


Table Overview

Archive_Date

1/31/2018

12/31/2020

Adult_Child

☐ Adult

☐ Child

Case_Type

☐ Day Case

☐ Inpatient

☐ Outpatient

Specialty Group

☐ Blood

☐ Bones

☐ Brain

Year	Month	Blood	Bones	Brain	Cancer	Child Care	Cosmetic	Dental	Di
Total		224,841	2,830,023	875,713	14,361	425,833	569,502	172,345	
2018	Total	61,806	784,160	242,665	4,470	140,964	171,469	52,582	
	January	5,095	65,268	20,442	397	11,767	14,685	4,571	
	February	4,836	65,093	20,221	406	11,639	14,518	4,666	
	March	4,947	65,156	20,500	401	11,911	14,357	4,680	
	April	5,033	65,136	20,403	387	12,030	14,169	4,766	
	May	5,164	65,517	20,367	334	12,130	14,287	4,414	
	June	5,005	64,916	19,931	319	12,098	14,278	4,279	
	July	5,125	65,116	20,000	348	11,951	14,322	4,350	
	August	5,296	65,077	20,183	365	11,900	14,367	4,135	
	September	5,407	65,215	20,152	363	12,003	14,330	4,171	
	October	5,358	66,011	20,268	396	11,515	14,220	4,196	
	November	5,186	65,901	20,123	363	11,010	14,073	4,212	
	December	5,354	65,754	20,075	391	11,010	13,863	4,142	
2019	Total	86,174	1,123,545	356,219	4,715	176,916	219,372	62,565	
	January	6,534	88,553	27,818	367	15,548	17,554	5,296	
	February	6,813	90,923	28,921	379	16,148	17,953	5,217	
	March	6,885	91,811	28,657	378	16,069	17,719	5,143	
	April	6,932	91,727	29,277	377	16,095	17,849	5,047	
	May	7,116	92,616	29,696	347	15,965	17,878	5,016	
	June	7,158	94,248	30,102	348	15,650	18,423	5,177	

Data Overview

Archive_Date

1/31/2018

12/31/2020

Adult_Child

☐ Adult

☐ Child

Case_Type

☐ Day Case

☐ Inpatient

☐ Outpatient

Specialty_Group

☐ Blood

☐ Bones

☐ Brain

☐ Cancer

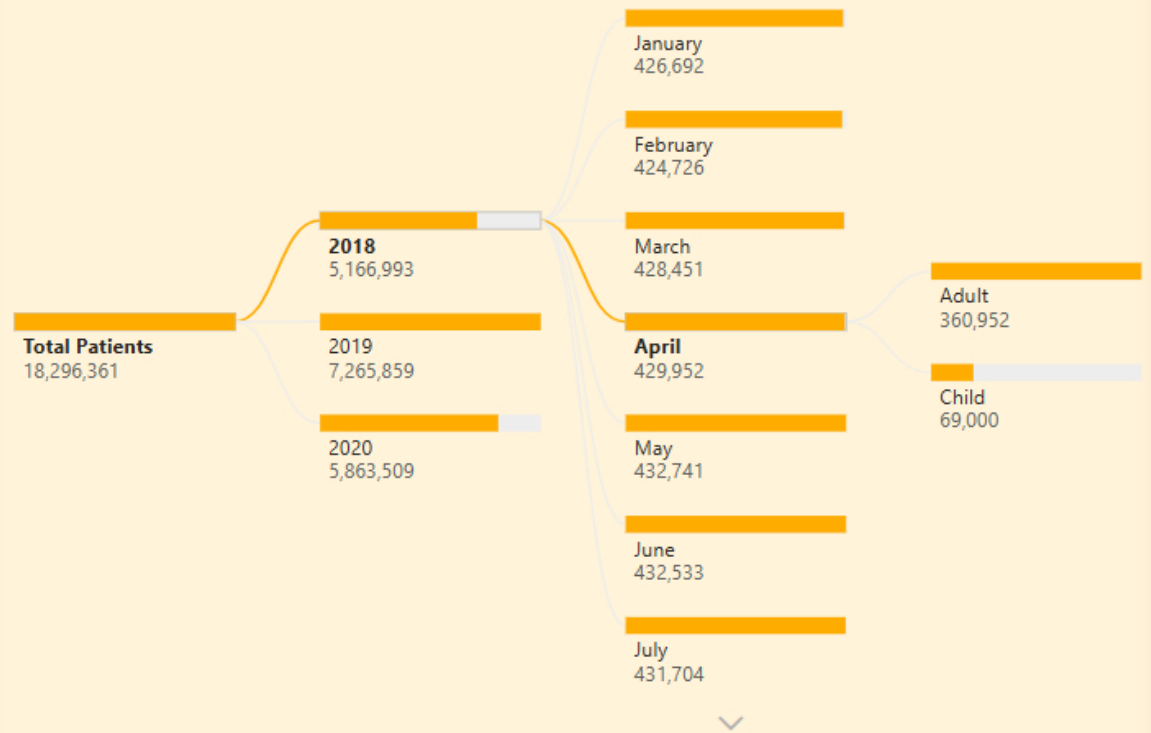
Year

2018

Month

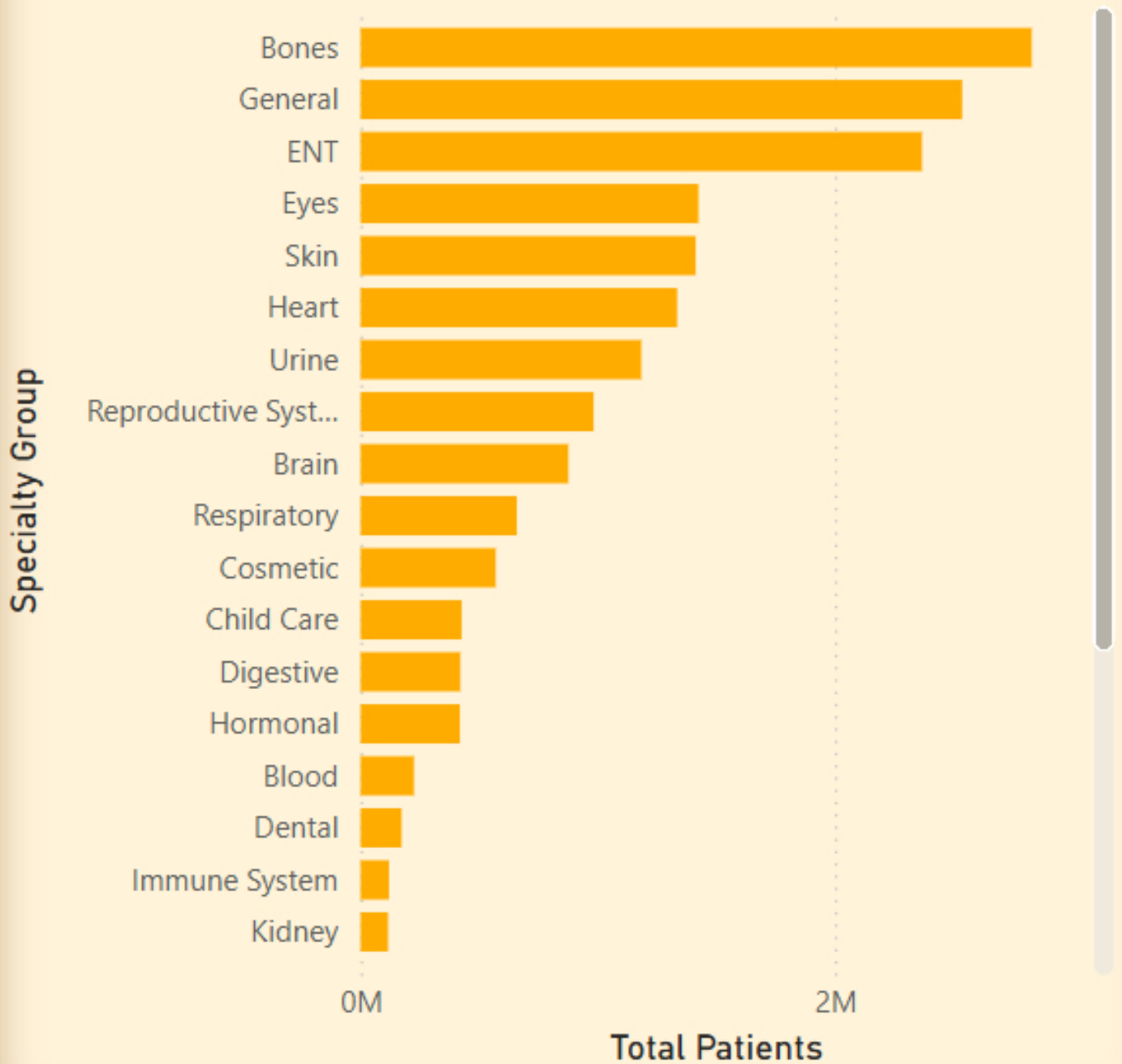
April

Adult_Child



18,296,361

Total Patients by Specialty Group



18,296,361

Total Patients by Specialty Group

100%

Bones

3M

General

3M


ENT

2M

Eyes

1M

50.3%



18,296,361

Total Patients by Adult_Child

● Increase ● Decrease ● Total

