

SUPPLY CHAIN ANALYTICS

Q1

Q2

Q3

Q4

2017

2018

2019

2020

Warehouse Code

All

154.57M

Revenue

96.78M

Cost

57.79M

Profit

7991

Transaction Count

37%

Profit Margin %

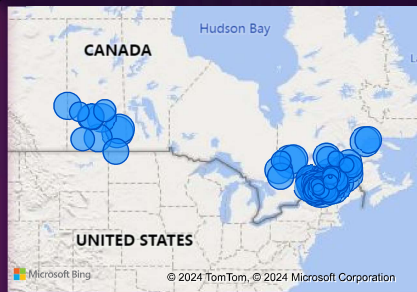
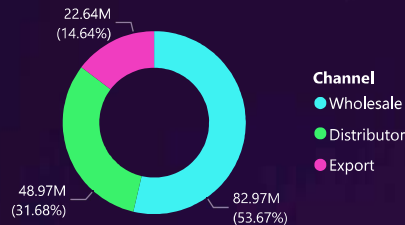
Product Name

All

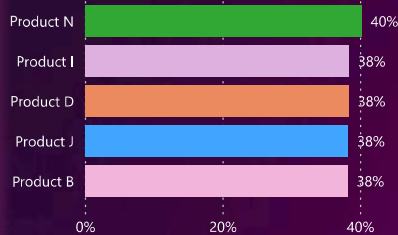
Channel

All

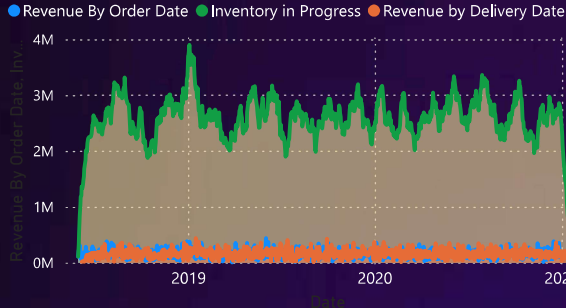
Revenue by Channel




Top 5 Products by Profit %



Inventory Order Level Analysis



Top 5 Products by Quantity



Top 5 Products by Cost



OrderDate	OrderNumber	Warehouse Code	Channel	Days to Ship	Days to Deliver
09/13/2018	SO - 0001000	WARE-NMK1003	Wholesale	20	26
09/13/2018	SO - 0001001	WARE-NMK1003	Export	9	19
09/13/2018	SO - 0001002	WARE-MKL1006	Distributor	11	17
09/13/2018	SO - 0001003	WARE-UHY1004	Distributor	19	25
09/13/2018	SO - 0001004	WARE-NMK1003	Wholesale	6	12
09/13/2018	SO - 0001005	WARE-XYS1001	Wholesale	28	32
09/13/2018	SO - 0001006	WARE-MKL1006	Distributor	4	7
09/13/2018	SO - 0001007	WARE-XYS1001	Distributor	28	30
09/13/2018	SO - 0001008	WARE-PUJ1005	Distributor	27	36
09/14/2018	SO - 0001009	WARE-PUJ1005	Wholesale	6	14
05/31/2018	SO - 000101	WARE-UHY1004	Distributor	14	19
09/14/2018	SO - 0001010	WARE-NMK1003	Wholesale	10	19
09/14/2018	SO - 0001011	WARE-MKL1006	Distributor	19	21
09/14/2018	SO - 0001012	WARE-NMK1003	Distributor	26	34
09/14/2018	SO - 0001013	WARE-PUJ1005	Wholesale	22	29
09/14/2018	SO - 0001014	WARE-NMK1003	Wholesale	25	35
09/14/2018	SO - 0001015	WARE-NBV1002	Wholesale	3	7
09/14/2018	SO - 0001016	WARE-UHY1004	Distributor	13	15
09/14/2018	SO - 0001017	WARE-NMK1003	Wholesale	20	22
09/14/2018	SO - 0001018	WARE-NMK1003	Distributor	17	23

Order in Progress by Warehouse

