

Screen Flow

PET - Home

Logo

Sign Up Now!

User Name

Password

Confirm Password

Create Account

About Contact

Home Page

PET - Sign In

Logo

User Name

Password

Sign In

About Contact

Sign-In Page

Edit Project

Logo

Home > Project Management > PET > Edit

Project Name

Description

Life Cycle Type

Cancel Update

About Contact

Edit Project Page

Project Management Page

PET - Project Management

Logo

Home > Project Management

Help Projects Jason Account Sign Out

Projects

New Project

PET

Indoor Positioning System

Project 3

modify delete

About Contact

View Project

Logo

Home > Project Management > PET

Project Name

Description

Life Cycle Type

Project Phase

Continue

About Contact

View Project Page

View Phase

Logo

Home > Project Management > PET > Requirement

Project Name

Project Phase

Description

Deliverables

Create New Deliverable From Type

About Contact

View Project Phase Page

Create Project Page

Create Project

Logo

Home > Project Management > New Project

Project Name

Description

Life Cycle Type

Cancel Create

About Contact

Edit Deliverable Page

Edit Deliverable - Architecture Document

Logo

Home > Project Management > PET > Requirement > Edit Deliverable

Deliverable Type

Deliverable Name

Description

Complexity

Unit of Measure (UOM)

Estimated Size

Estimated Production Rate

Estimated Effort

Template Upload Confirm

About Contact

Create Deliverable Page (Ad-hoc)

Create Deliverable - New Type

Logo

Home > Project Management > PET > Requirement > New Deliverable

Create New Deliverable

New Deliverable Type (Ad-hoc)

Deliverable Type Description

Deliverable Name

Description

Complexity

Unit of Measure (UOM)

Estimated Size

Estimated Production Rate

Estimated Effort

Upload Confirm

About Contact

Create Deliverable Page

Create Deliverable - Architecture

Logo

Home > Project Management > PET > Requirement > New Deliverable

Create New Architecture Document

Deliverable Type Description

Deliverable Name

Description

Complexity

Unit of Measure (UOM)

Estimated Size

Estimated Production Rate

Estimated Effort

Template Upload Confirm

About Contact

Historical Data Page

Historical Data

Logo

Home > Project Management > PET > Requirement > New Deliverable > Historical Data

Life Cycle

Phase

Complexity

Deliverable Type

Historical Data

	Min	Avg	Max
Size (UOM)	1	3	5
Production Rate (Hours/UOM)	4	5	6

Template Upload Confirm

About Contact

Home Page

←

→

×

🏠

http://www.pet.com

🔍

Logo

Help

Sign In

Sign Up Now!

User Name

Password

Confirm Password

Create Account

About

Contact

Sign-In Page

X

PET - Sign In

http://www.pet.com

Logo

Help

Sign Up

User Name

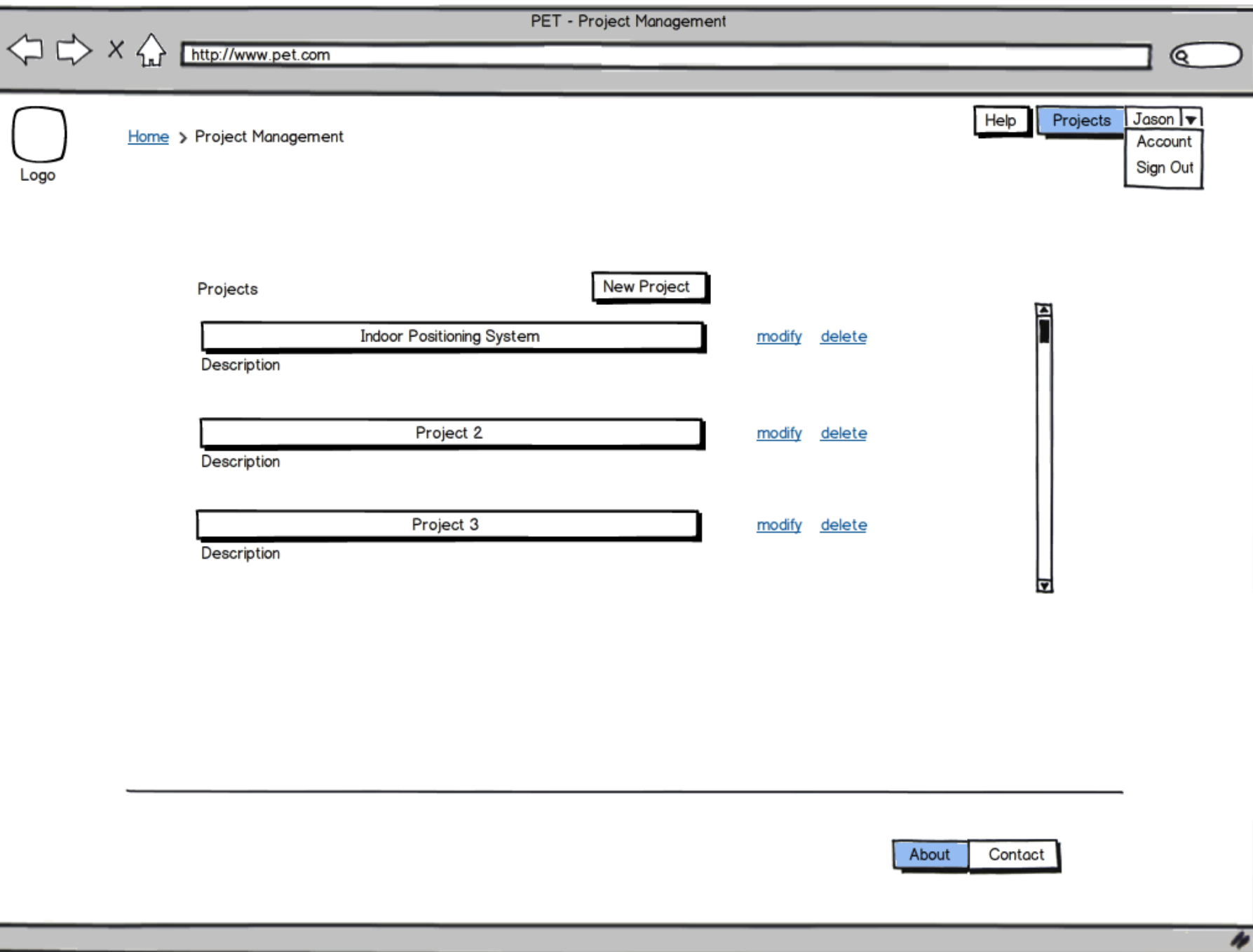
Password

Sign In

About

Contact

Project Management Page



Create Project Page

← → × 🏠

Create Project

http://www.pet.com 🔍

📄
Logo

[Home](#) > [Project Management](#) > New Project

Help

Projects

Jason ▼
Account
Sign Out

Project Name

Write your project name here

Description

Write your project description here

Life Cycle Type

Choose your life cycle type here ▼

Waterfall
Agile
...

[Cancel](#) [Create](#)

About

Contact

View Project Page

View Project

←

→

×

🏠

http://www.pet.com

🔍

Logo

[Home](#)

>

[Project Management](#)

>

PET

Help

Projects

Jason ▾

Account

Sign Out

Project Name

PET

Description

The description of the project goes here...

Life Cycle Type

Waterfall

Project Phase

Requirement ▾

Design

Testing

...

[Continue](#)

About

Contact

Edit Project Page

← → × 🏠

http://www.pet.com

🔍

🖼️
Logo

[Home](#) > [Project Management](#) > [PET](#) > Edit

Help

Projects

Jason ▼
Account
Sign Out

Project Name

PET

Description

PET is a project that ...

Life Cycle Type

Waterfall ▼

[Cancel](#) [Update](#)

About

Contact

View Project Phase Page

View Phase



http://www.pet.com



Logo

[Home](#) > [Project Management](#) > [PET](#) > Requirement

Help

Projects

Jason ▼

Account

Sign Out

Project Name PET

Project Phase Requirement

Description Requirement is a phase of the life cycle Waterfall, and it describes

Deliverables	Name	Type		
	Arch.doc	Architecture Document	Edit	Delete
	dummy.doc	Architecture Document	Edit	Delete
	dummy.doc	Architecture Document	Edit	Delete

Create New
Deliverable From
Type

[Architecture Document](#)
[Requirement Document](#)
[User Narration](#)

[Create your own deliverable type](#)

About

Contact

Create Deliverable Page

Create Deliverable - Architecture

←

→

×

🏠

http://www.pet.com

🔍

🔲

Logo

[Home](#) > [Project Management](#) > [PET](#) > [Requirement](#) > New Deliverable

Help

Projects

Jason ▾

Account

Sign Out

Create New Architecture Document

Deliverable Type

Description

Architecture document is a type of document that blah blah blah blah blah

Devliverable Name

Input your deliverable name here

Description

Write your description of this deliverable.

Complexity

Low ▾

Medium

High

Unit of Measure (UOM)

Pages

Estimated Size

8

UOM

Estimated Production Rate

5

Hours / UOM

Estimated Effort

40

Hours / Person

[Historical Data](#)

[Template](#)

[Upload](#)

[Confirm](#)

About

Contact

Create Deliverable Page (Ad-hoc)

Create Deliverable - New Type

← → × ↗

http://www.pet.com

Q

Logo

[Home](#) > [Project Management](#) > [PET](#) > [Requirement](#) > New Deliverable

Help

Projects

Jason ▼

Account

Sign Out

Create New Deliverable

New Deliverable Type (Ad-hoc)

Input new deliverable type name here

Deliverable Type Description

Input new deliverable type description here
...

Deliverable Name

Input your deliverable name here

Description

Write your description of this deliverable.

Complexity

Low ▼

Medium

High

Unit of Measure (UOM)

Pages

Estimated Size

8

UOM

Estimated Production Rate

5

Hours / UOM

Estimated Effort

40

Hours / Person

[Upload](#) [Confirm](#)

About

Contact

Edit Deliverable Page

Edit Deliverable - Architecture Document



http://www.pet.com



Logo

[Home](#) > [Project Management](#) > [PET](#) > [Requirement](#) > Edit Deliverable

Help

Projects

Jason ▼

Account

Sign Out

Edit Deliverable - Architecture Document

Deliverable Type
Description

Architecture document is a type of document
that

Complexity

Low ▼
Medium
High

[Historical Data](#)

Deliverable Name

Input your deliverable name here

Unit of Measure
(UOM)

Pages

Description

Write your description of this deliverable.

Estimated Size

8

UOM

Estimated
Production Rate

5

Hours / UOM

Estimated Effort

40

Hours / Person

[Template](#)

[Upload](#)





[Confirm](#)

About


Contact


Historical Data Page

Historical Data



http://www.pet.com




Logo

[Home](#) > [Project Management](#) > [PET](#) > [Requirement](#) > [New Deliverable](#) > Historical Data

Help

Projects

Jason ▼
Account
Sign Out

Life Cycle

Waterfall

Phase

Requirement

Complexity

Medium

Deliverable Type

Architecture Document

Historical Data

	Min.	Avg.	Max.
Size (UOM)	1	3	5
Production Rate (Hours/UOM)	4	5	6

[Template](#)

[Upload](#)

[Confirm](#)

About

Contact