

发布修改活动 label 都只传二级标签就行，返回的标签：前面是二级标签，后面是一级标签

1. 查看自己发布的所有活动简要信息

```
1 {
2   "status": 1,
3   "msg": "",
4   "data": [
5     {
6       "id": 13,
7       "name": "第一届电子设计大赛",
8       "institution": "计算机科协",
9       "lable": "电子设计;竞赛",
10      "createtime": 1510825087000
11    },
12    {
13      "id": 14,
14      "name": "第二届电子设计大赛",
15      "institution": "计算机科协",
16      "lable": "电子设计;竞赛",
17      "createtime": 1510825189000
18    },
19    {
20      "id": 15,
21      "name": "第三届电子设计大赛",
22      "institution": "计算机科协",
23      "lable": "电子设计;竞赛",
24      "createtime": 1510825193000
25    }
26  ]
27 }
```

2. 查看活动详细信息

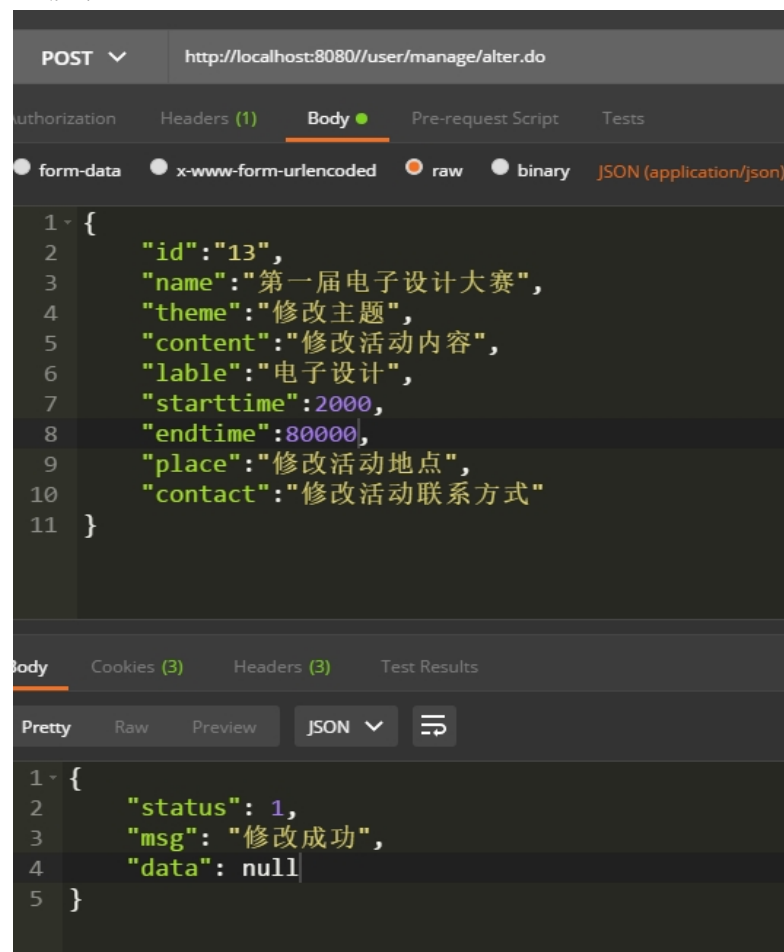
```
{
  "id": 13
}
```

Cookies (3) Headers (3) Test Results

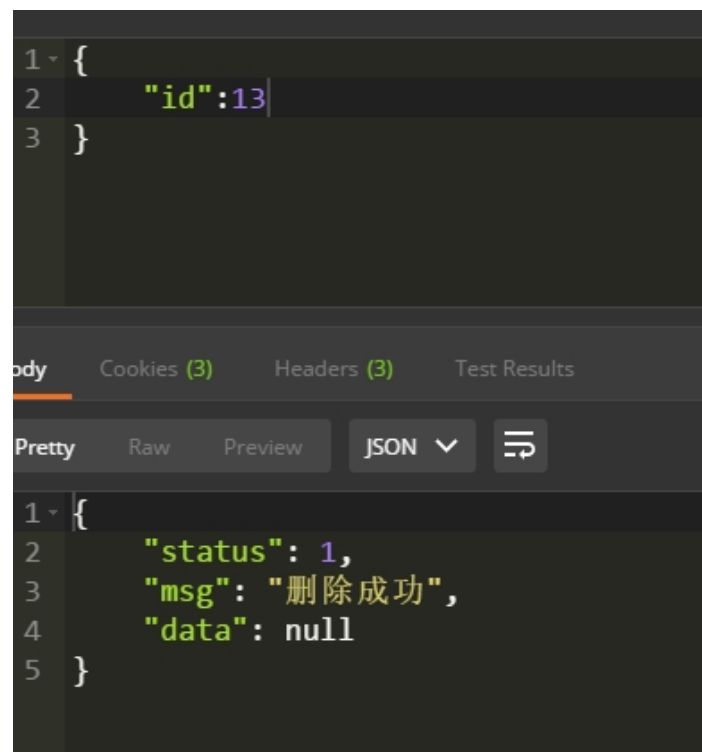
Raw Preview JSON

```
{
  "status": 1,
  "msg": "",
  "data": {
    "id": 13,
    "userid": 0,
    "name": "第一届电子设计大赛",
    "categoryid": 0,
    "theme": "修改主题",
    "content": "修改活动内容",
    "contact": "修改活动联系方式",
    "place": "修改活动地点",
    "starttime": 2000,
    "endtime": 80000,
    "updatetime": 0,
    "createtime": 0,
    "institution": "计算机科协",
    "lable": "电子设计;竞赛"
  }
}
```

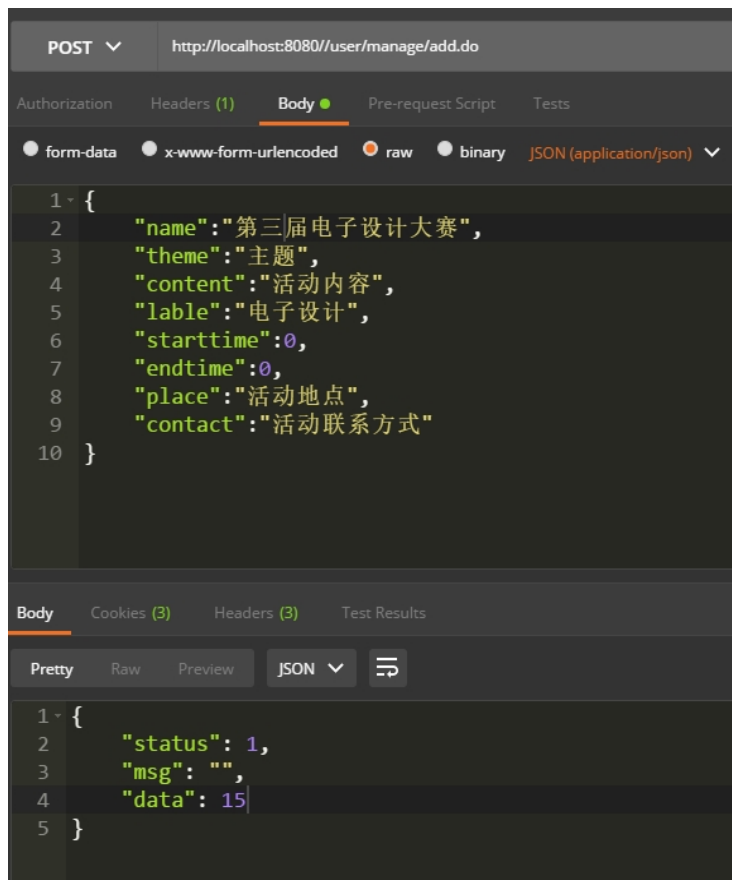
3. 修改活动



4 删除活动



5. 发布活动 Data 为活动的 id 号



查看所有活动分类



