

hotel

☐ City Hotel

☐ Resort Hotel

country

All

reservation_status_date

1/2/2018

9/11/2020

\$104.47

Average of adr

367.7...

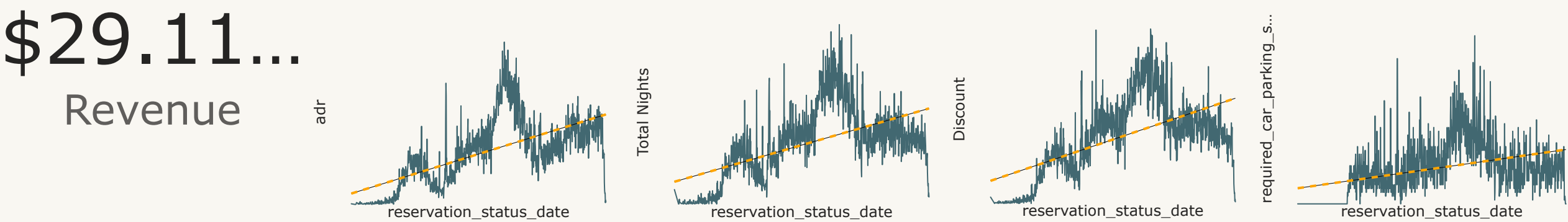
Total Nights

25.81%

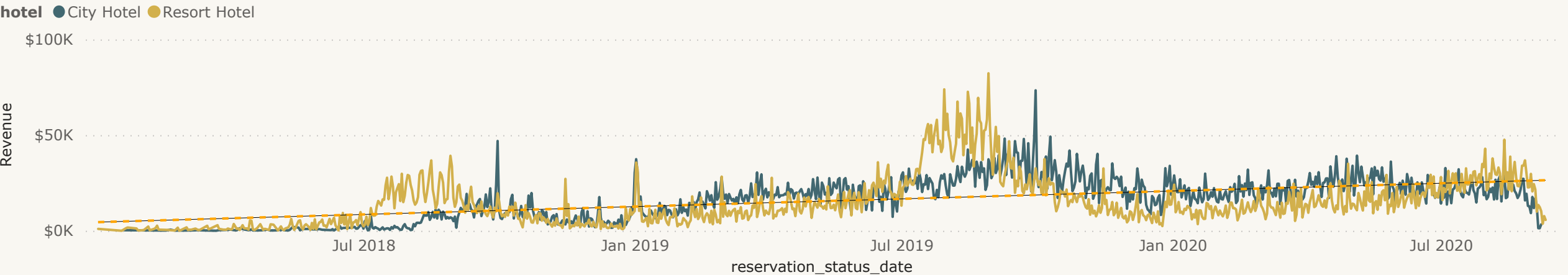
Average of Discount

8.69K

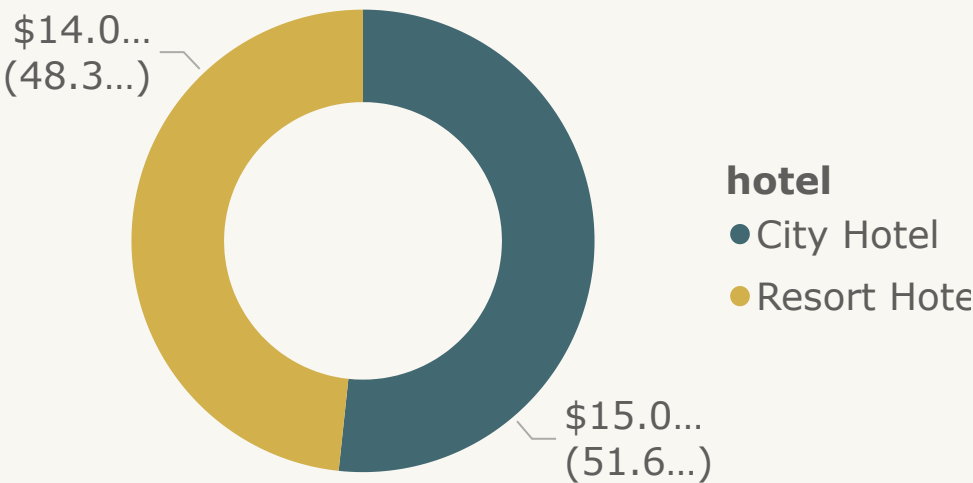
Car Spaces



Revenue by reservation_status_date and hotel



Revenue by hotel



	Year	Revenue	Parking Spaces	Cars/Night	Maximum Parking Spaces
☐	2020	\$9,892,119.84	2,248.00	2.05%	8.00
	Resort Hotel	\$4,429,879.31	1,716.00	3.51%	8.00
	City Hotel	\$5,462,240.54	532.00	0.88%	3.00
☐	2019	\$15,497,129.45	5,161.00	2.50%	3.00
	City Hotel	\$8,244,503.87	1,384.00	1.29%	3.00
	Resort Hotel	\$7,252,625.59	3,777.00	3.80%	2.00
☐	2018	\$3,725,019.55	1,283.00	2.49%	2.00
	Resort Hotel	\$2,386,342.79	1,098.00	3.43%	2.00
	City Hotel	\$1,338,676.75	185.00	0.95%	1.00
	Total	\$29,114,268.85	8,692.00	2.36%	8.00