



# MAKING A WEBSITE FROM CHAT GPT

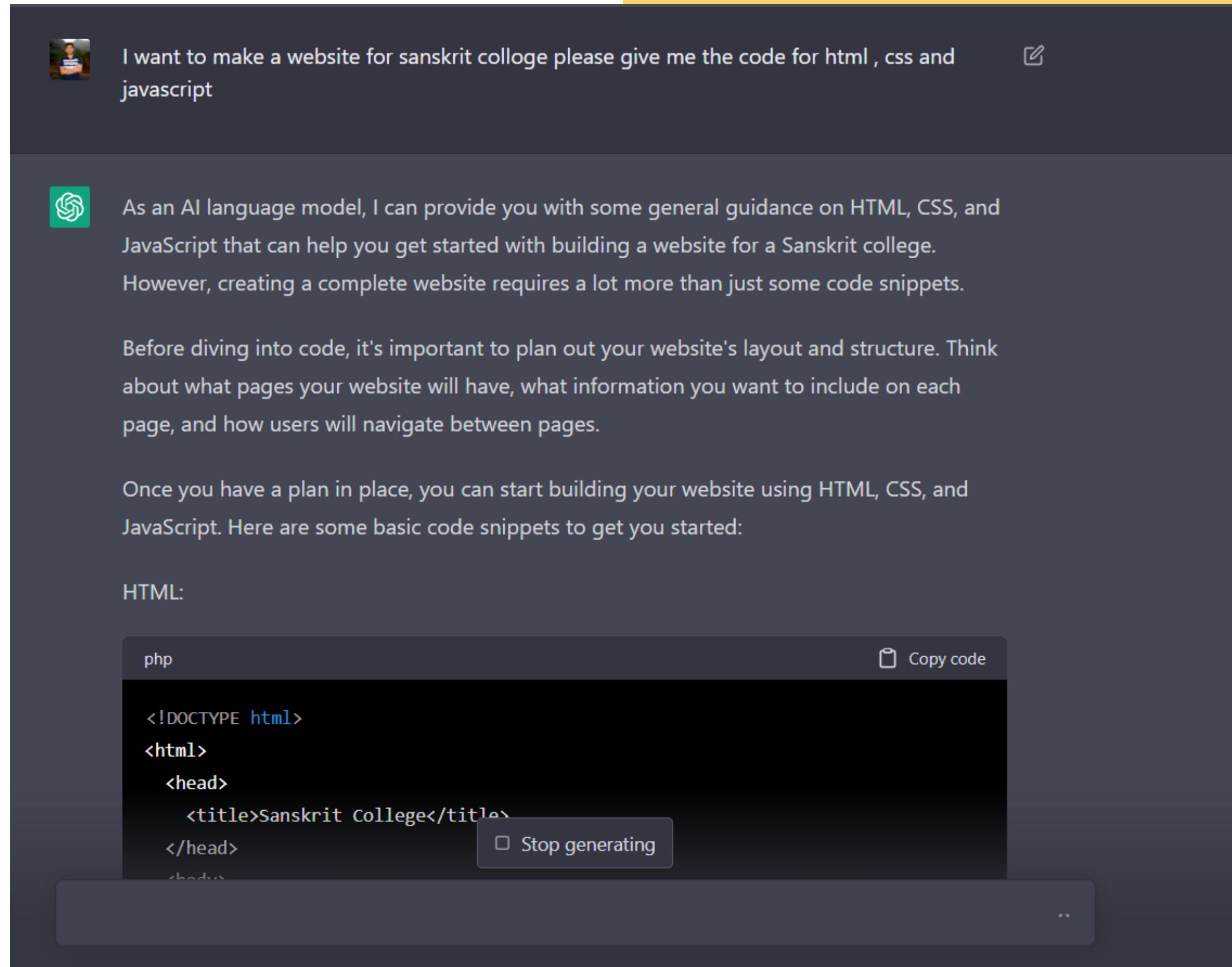
by tarun prakash

ANDHRA UNIVERSITY COLLEGE E OF ENGINEERING





# CHAT GPT

Asking chat gpt about how to code a website.

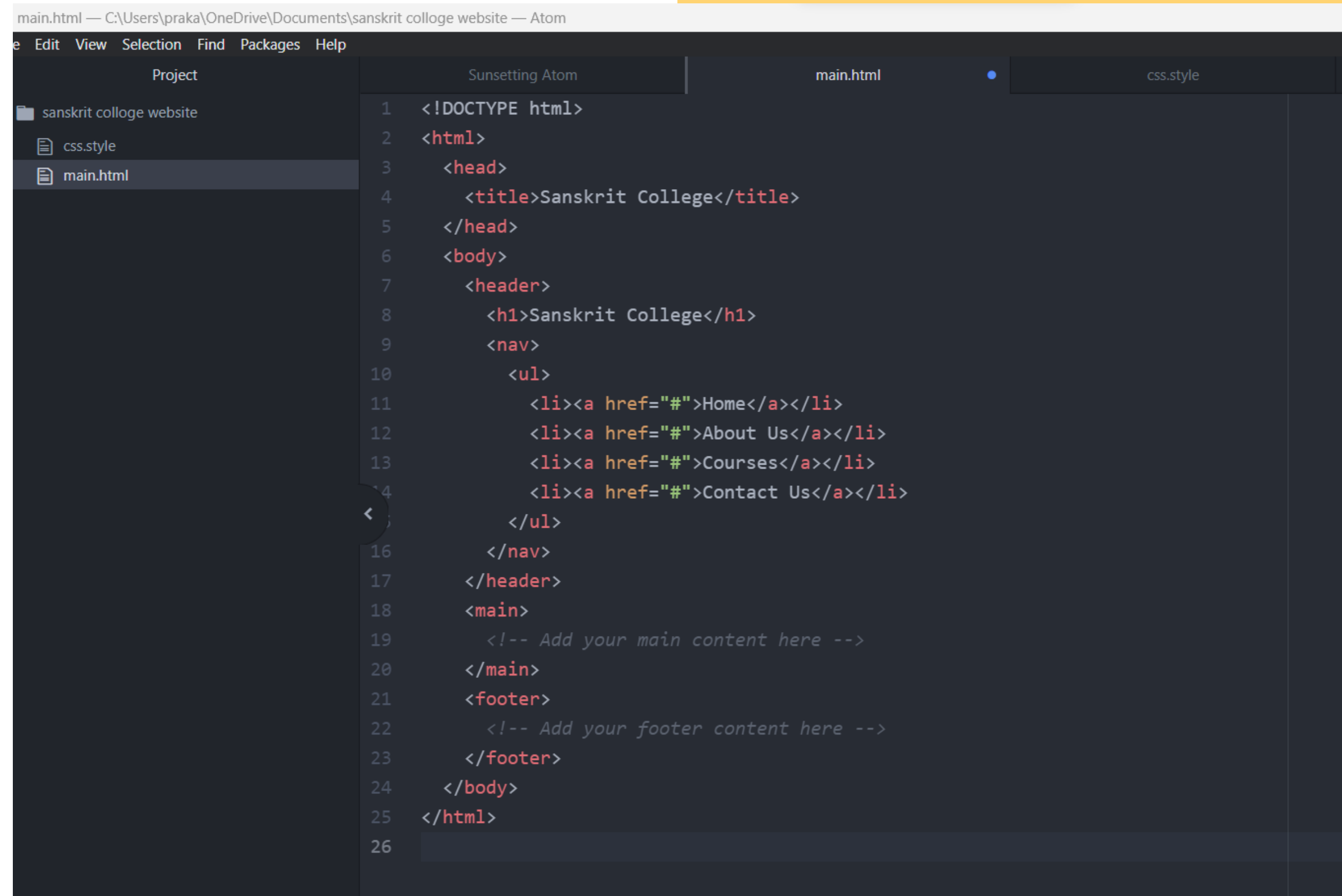


# CREATING FILE FOR THE WEBSITE

| Documents > sanskrit colloge website  |                  |                   |      |  | Search sanskrit coll... |  |
|---|------------------|-------------------|------|--|-------------------------|--|
| Name  | Date modified    | Type              | Size |  |                         |  |
|  css.style | 26-02-2023 18:59 | STYLE File        | 0 KB |  |                         |  |
|  main      | 26-02-2023 18:59 | Chrome HTML Do... | 0 KB |  |                         |  |

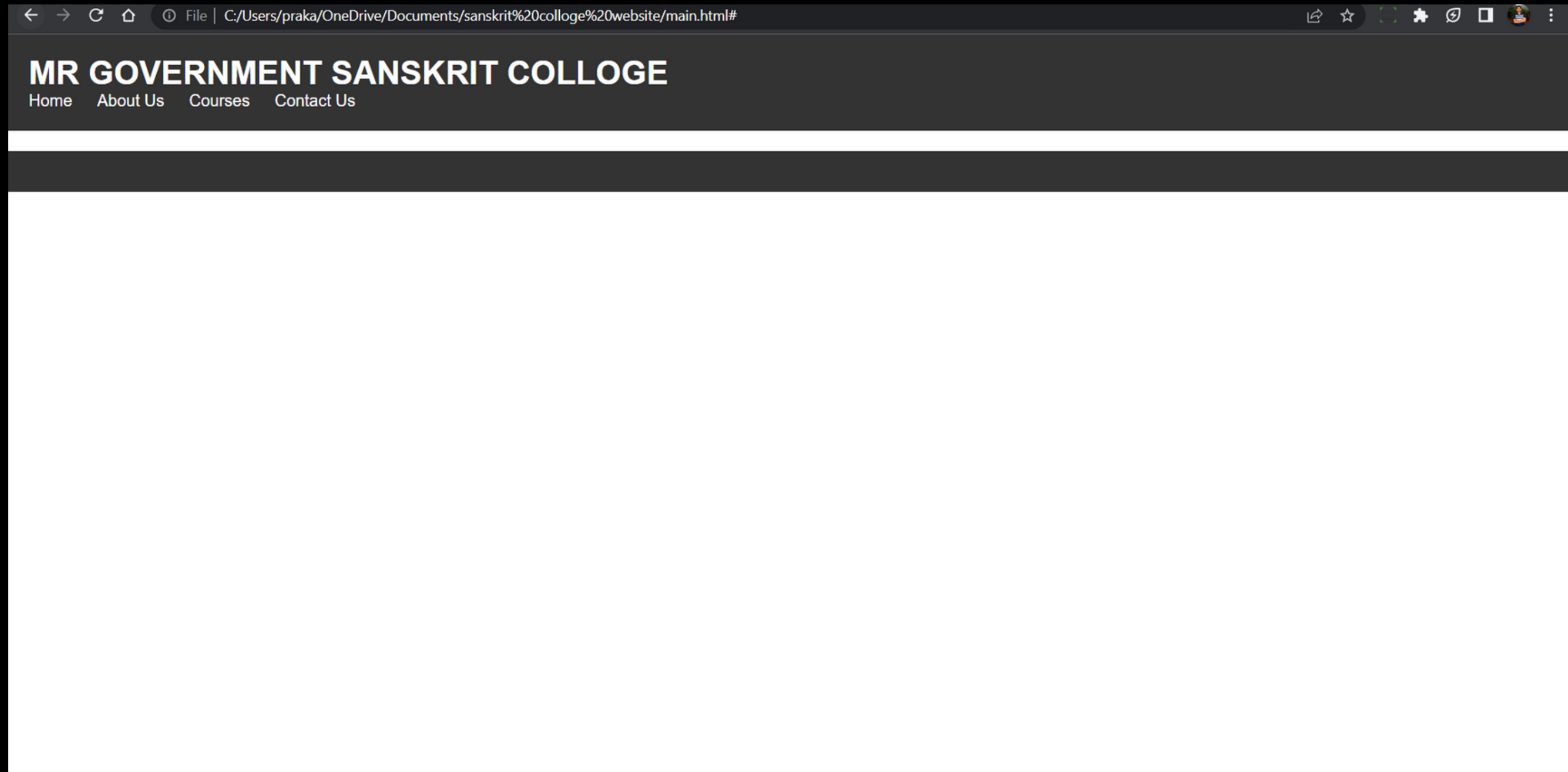
# ATOM

Atom is the software which is used in editing the website .we pasted the code from the chat gpt.

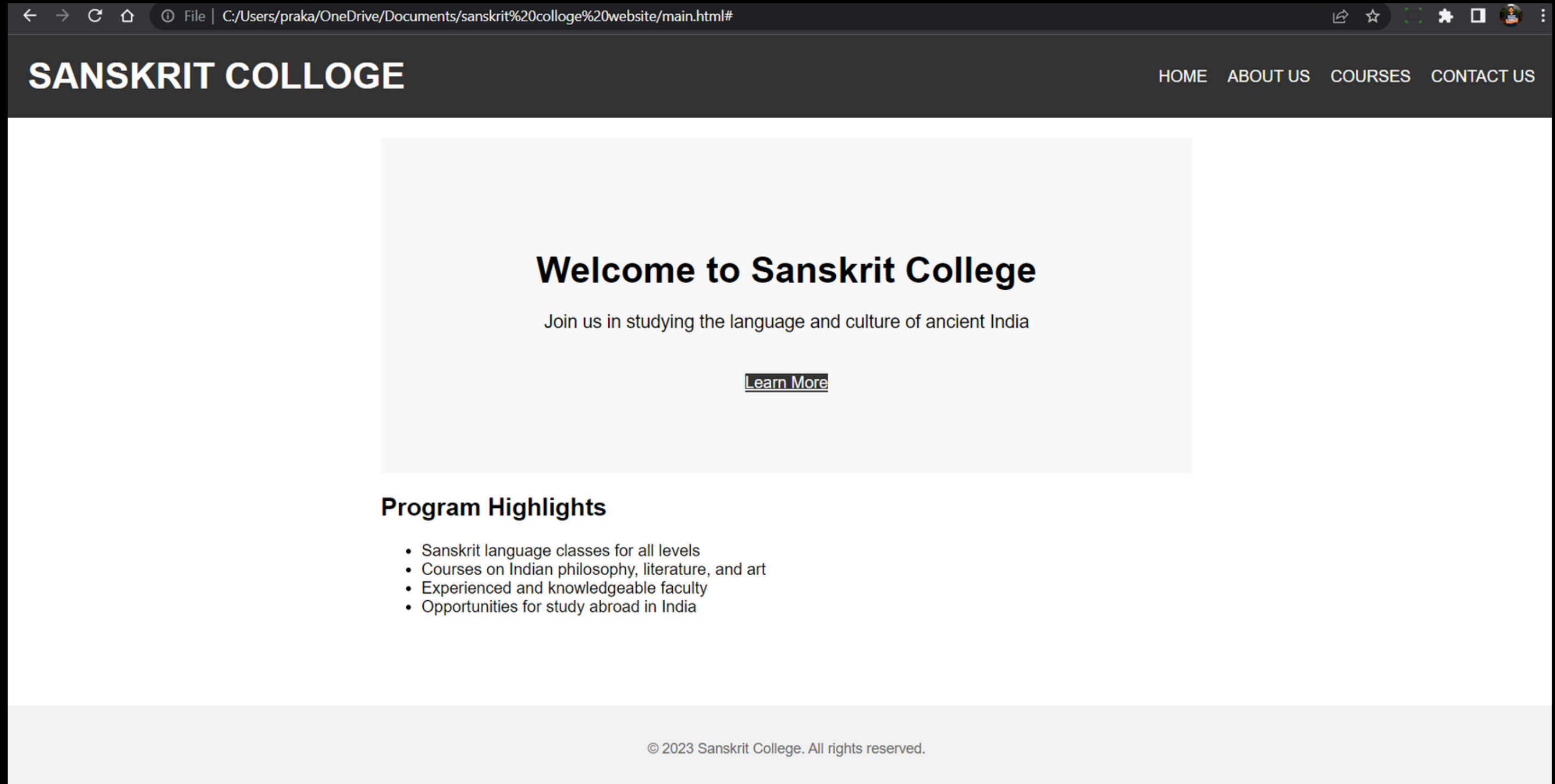


```
main.html — C:\Users\praka\OneDrive\Documents\sanskrit colloge website — Atom
File Edit View Selection Find Packages Help
Project
  sanskrit colloge website
    css.style
    main.html
Sunsetting Atom
main.html
css.style
1 <!DOCTYPE html>
2 <html>
3   <head>
4     <title>Sanskrit College</title>
5   </head>
6   <body>
7     <header>
8       <h1>Sanskrit College</h1>
9       <nav>
10        <ul>
11          <li><a href="#">Home</a></li>
12          <li><a href="#">About Us</a></li>
13          <li><a href="#">Courses</a></li>
14          <li><a href="#">Contact Us</a></li>
15        </ul>
16      </nav>
17    </header>
18    <main>
19      <!-- Add your main content here -->
20    </main>
21    <footer>
22      <!-- Add your footer content here -->
23    </footer>
24  </body>
25 </html>
26
```

# PRESENT WEBSITE



# EDITED WEBSITE



# Uploading it into github

The screenshot shows the GitHub interface for a repository named 'sanskritcolloge' owned by 'tarunprakashporam'. The repository is public. The main navigation bar includes links for Pull requests, Issues, Codespaces, Marketplace, and Explore. The repository's main branch is 'main', with 1 branch and 0 tags. A commit history table shows three commits: 'Update README.md' (035590a, now), 'Update README.md' (now), and two commits for 'main.html' and 'style.css' (both 1 minute ago). The README file is selected, showing the repository name 'sanskritcolloge' and a description: 'Its national science day competition based on chat gpt'. The presentation link is provided as 'https://www.canva.com/design/DAFbrRCEbDA/Wb084WQulmJPwbyi4R90Jw/edit?utm\_content=DAFbrRCEbDA&utm\_campaign=designshare&utm\_medium=link2&utm\_source=sharebutton'. The right sidebar contains sections for 'About' (national science day competition based on chat gpt), 'Releases' (No releases published), 'Packages' (No packages published), and 'Languages'.

Search or jump to... / Pull requests Issues Codespaces Marketplace Explore

tarunprakashporam / sanskritcolloge Public

Pin Unwatch 1 Fork 0 Star 0

<> Code Issues Pull requests Actions Projects Wiki Security Insights Settings

main 1 branch 0 tags

Go to file Add file <> Code

tarunprakashporam Update README.md 035590a now 3 commits

|           |                              |              |
|-----------|------------------------------|--------------|
| README.md | Update README.md             | now          |
| main.html | yeah I committed the changes | 1 minute ago |
| style.css | yeah I committed the changes | 1 minute ago |

README.md

## sanskritcolloge

Its national science day competition based on chat gpt

the presentation link is [https://www.canva.com/design/DAFbrRCEbDA/Wb084WQulmJPwbyi4R90Jw/edit?utm\\_content=DAFbrRCEbDA&utm\\_campaign=designshare&utm\\_medium=link2&utm\\_source=sharebutton](https://www.canva.com/design/DAFbrRCEbDA/Wb084WQulmJPwbyi4R90Jw/edit?utm_content=DAFbrRCEbDA&utm_campaign=designshare&utm_medium=link2&utm_source=sharebutton)

### About

Its national science day competition based on chat gpt

- Readme
- 0 stars
- 1 watching
- 0 forks

### Releases

No releases published  
[Create a new release](#)

### Packages

No packages published  
[Publish your first package](#)

### Languages

The link for the website is here:

CLINK ON THE LINK FOR THE WEBSITE



Thank you