



Bicycle Rental Service Provision Report

CAPACITY

Year, Quarter, Month, Year, Quarter, Month

▼

2013

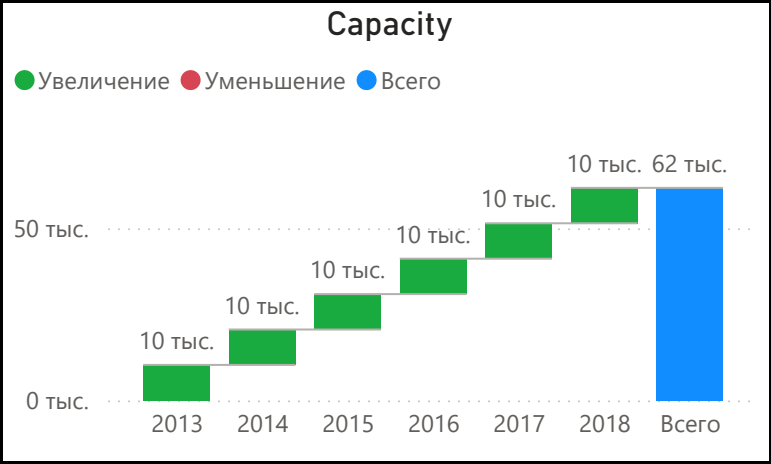
2014

2015

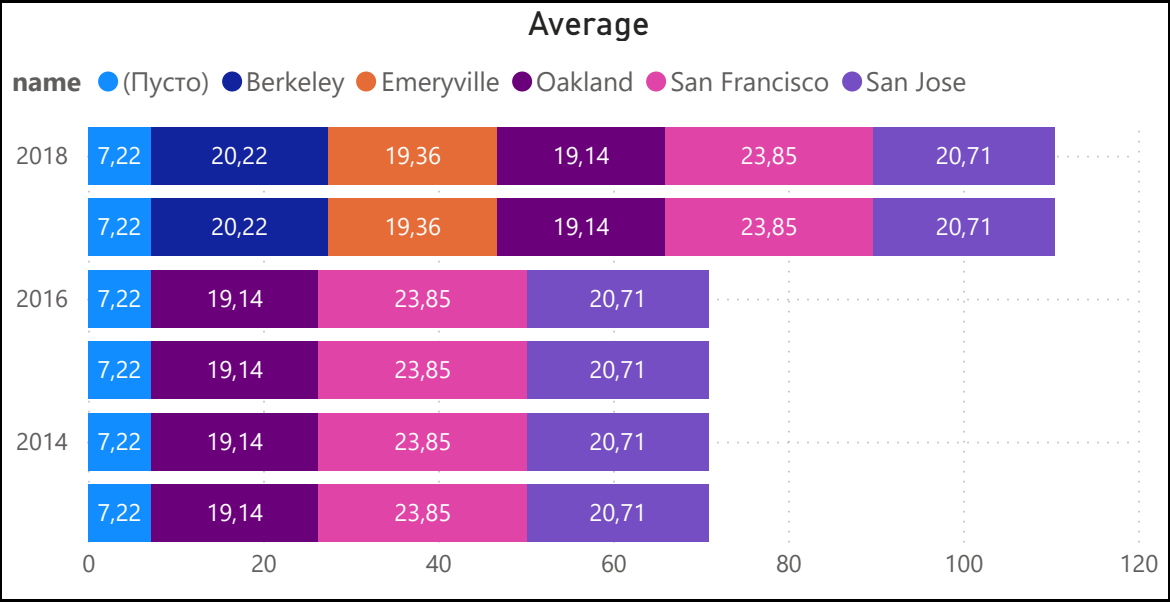
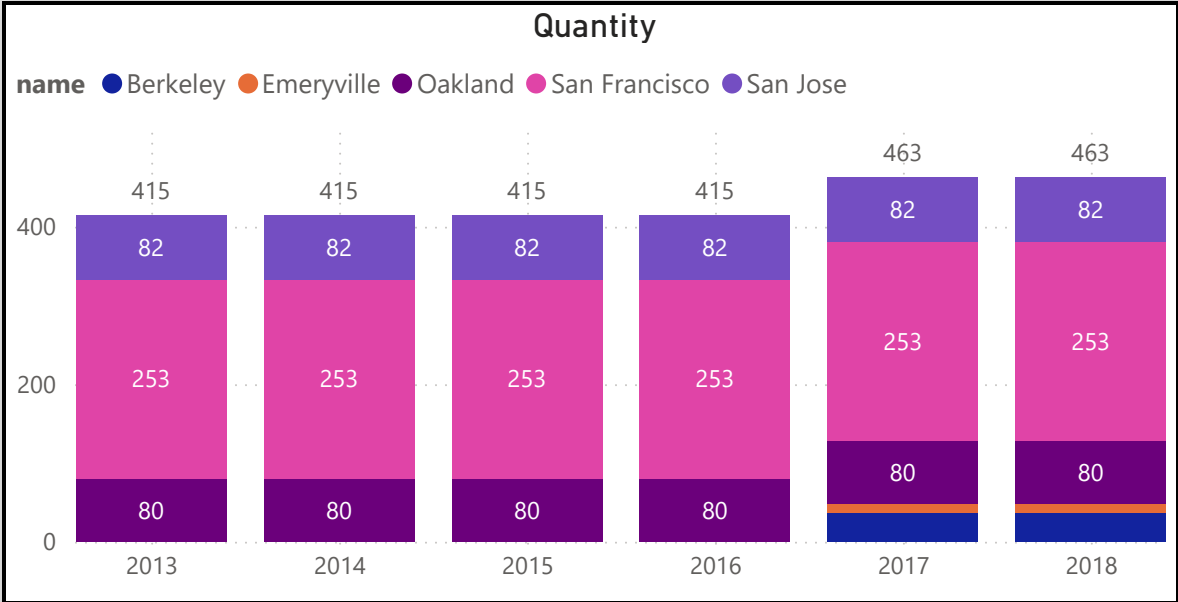
2016

2017

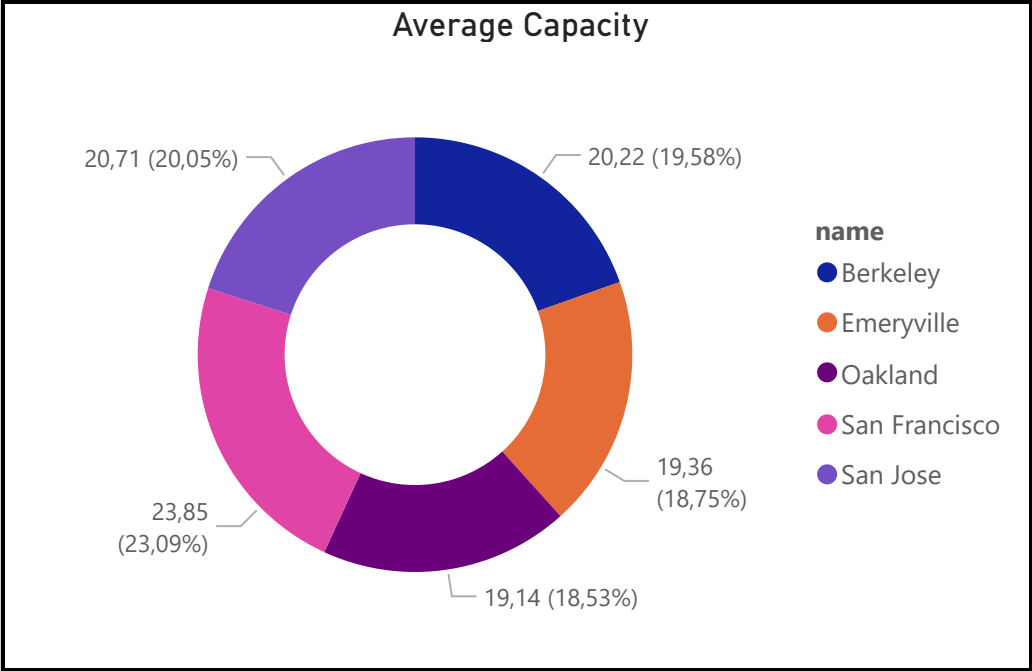
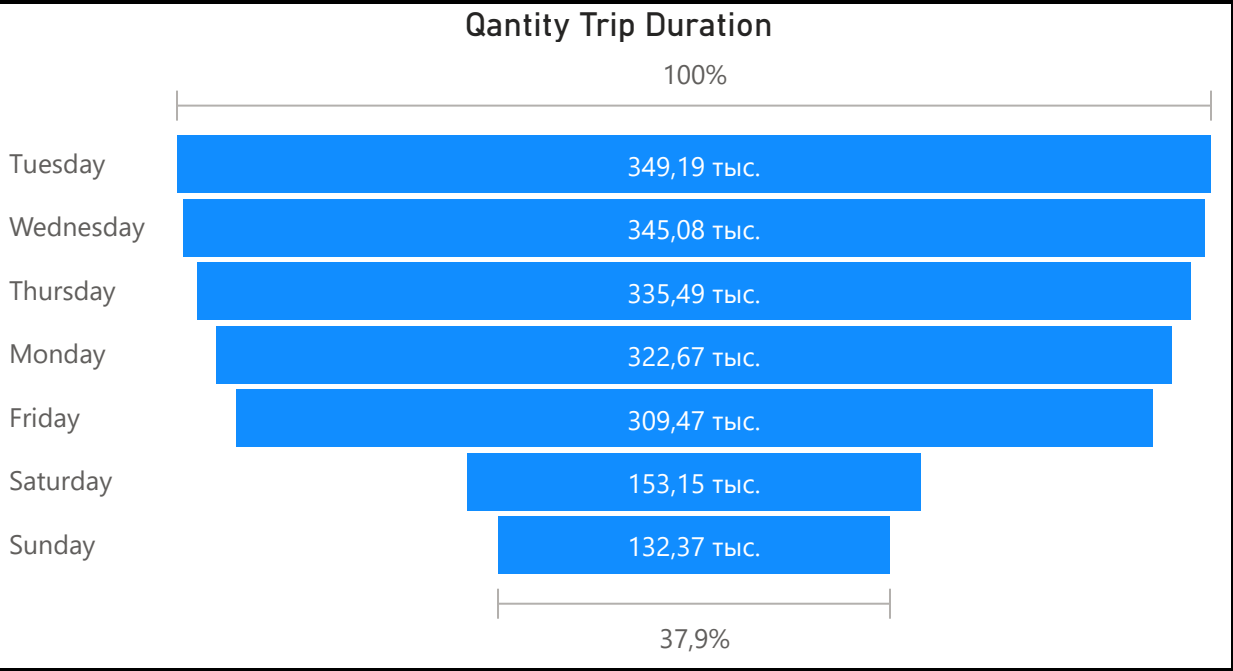
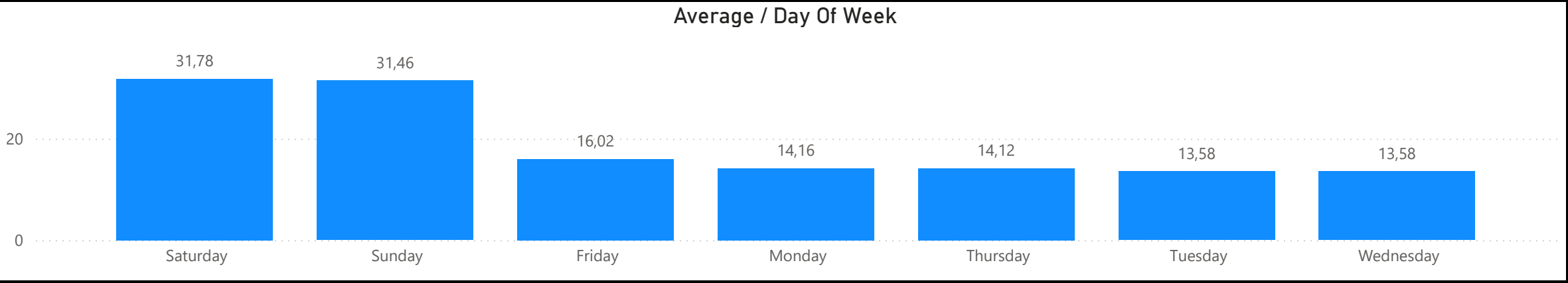
Region	2013	2014	2015	2016	2017	2018	Bcero
Berkeley					37	37	37
Emeryville					11	11	11
Oakland	80	80	80	80	80	80	80
San Francisco	253	253	253	253	253	253	253
San Jose	82	82	82	82	82	82	82
Bcero	463	463	463	463	463	463	463



QANTITY



TIMELINE



Quantity Per Hour

Region

San Jose

StartHour	Friday	Monday	Saturday	Sunday	Thursday	Tuesday	Wednesday	Bcero
0	76	81	127	135	70	66	56	611
1	60	29	75	77	47	53	49	390
2	29	40	37	46	29	23	36	240
3	26	29	28	29	20	18	15	165
4	30	32	37	12	33	32	44	220
5	28	37	5	18	18	31	27	164
6	109	123	23	10	133	136	103	637
7	309	350	55	63	374	354	386	1891
8	375	469	105	110	518	487	533	2597
9	361	449	181	200	389	395	383	2358
10	277	315	255	289	345	313	334	2128
11	314	290	277	364	375	318	271	2209
12	351	383	330	430	378	391	356	2619
13	373	398	342	441	331	314	393	2592
14	353	338	384	479	384	390	357	2685
15	335	297	390	383	293	317	380	2395
16	426	457	408	399	527	531	489	3237
17	637	776	347	330	695	722	710	4217
18	503	550	336	317	496	551	575	3328
19	337	369	300	271	422	454	403	2556
20	245	299	238	228	284	293	281	1868
21	201	291	258	201	214	235	238	1638
22	210	160	247	189	180	193	193	1372
23	188	144	183	98	141	151	151	1056
Bcero	6153	6706	4968	5119	6696	6768	6763	43173

Year	Month	Count_Trip	name
2013	January	43173	San Jose
2013	February	43173	San Jose
2013	March	43173	San Jose
2013	April	43173	San Jose
2013	May	43173	San Jose
2013	June	43173	San Jose
2013	July	43173	San Jose
2013	August	43173	San Jose
2013	September	43173	San Jose
2013	October	43173	San Jose
2013	November	43173	San Jose
2013	December	43173	San Jose
2014	January	43173	San Jose
2014	February	43173	San Jose
2014	March	43173	San Jose
2014	April	43173	San Jose
2014	May	43173	San Jose
2014	June	43173	San Jose
2014	July	43173	San Jose
2014	August	43173	San Jose
2014	September	43173	San Jose
2014	October	43173	San Jose
2014	November	43173	San Jose
Bcero		43173	

Year, Month

 $\wedge \square 2013$ ☐ January☐ February☐ March☐ April☐ May☐ June☐ July☐ August☐ September☐ October☐ November☐ December

2014

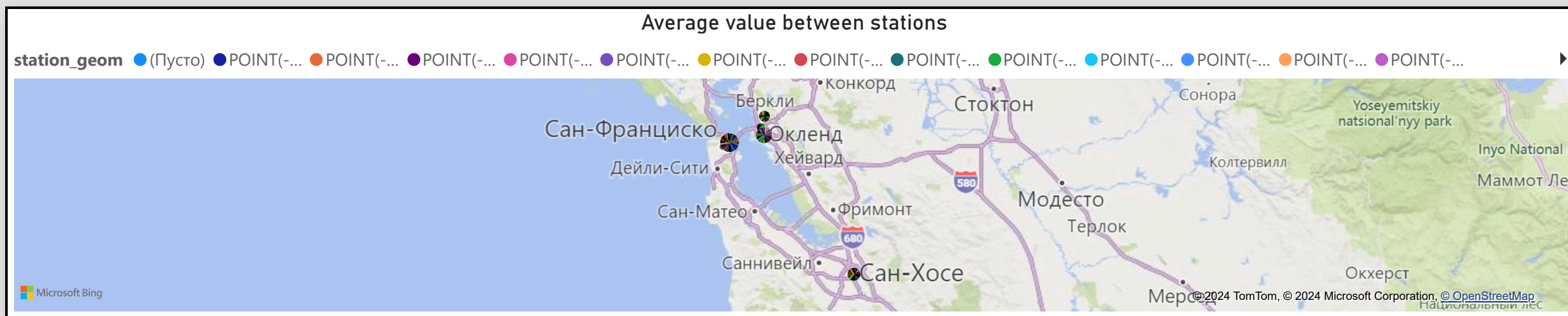
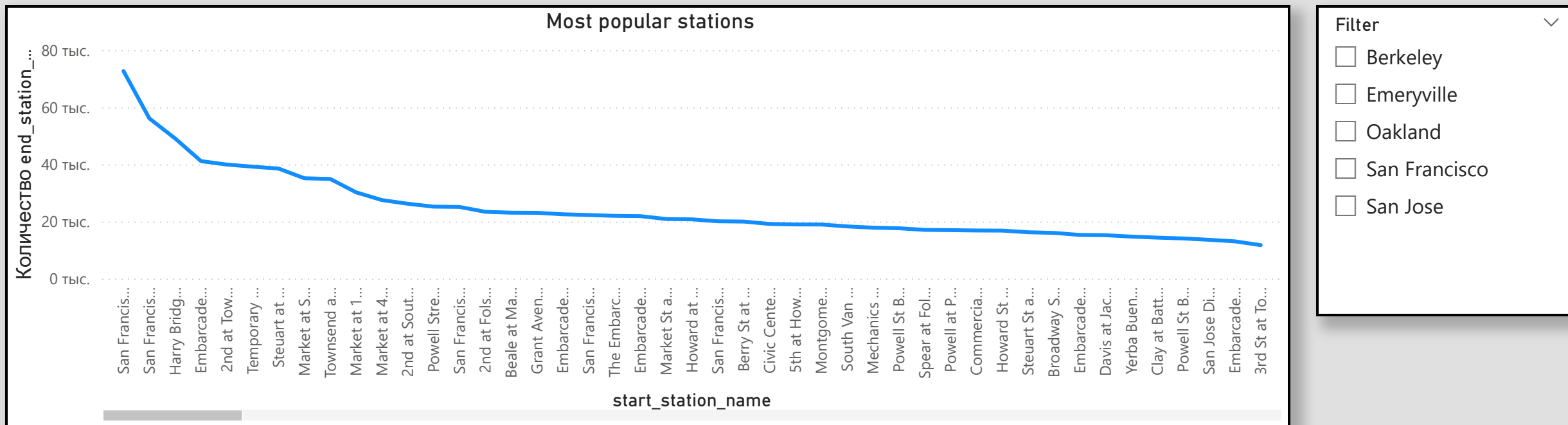
2015

2016

2017

 2018

Geo Data



Gender Data

member_gender

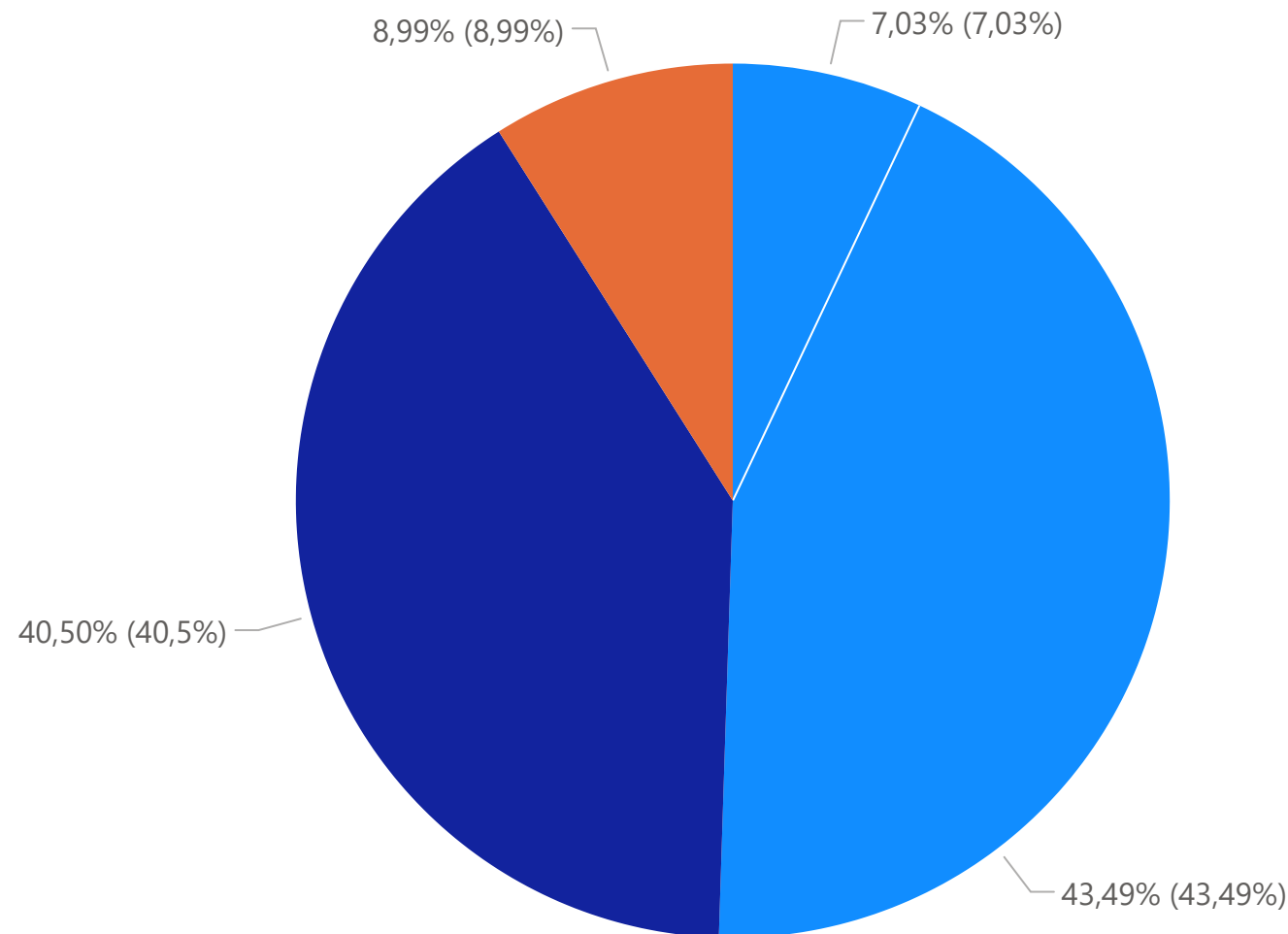


☐ Female

☐ Male

☐ Other

Trip Duration by Gender



subscriber_type

nan

Subscriber

Customer