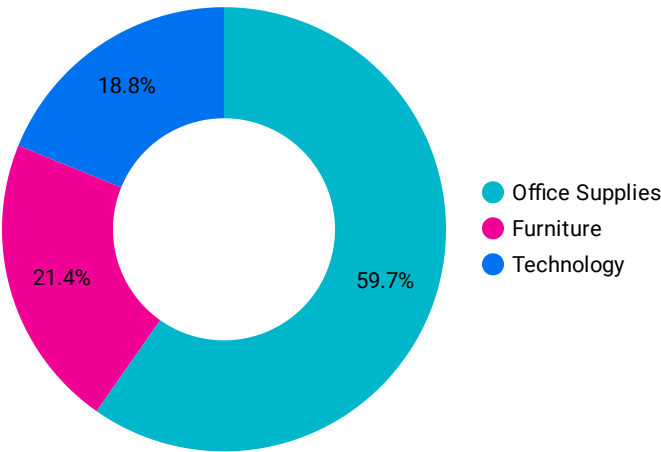
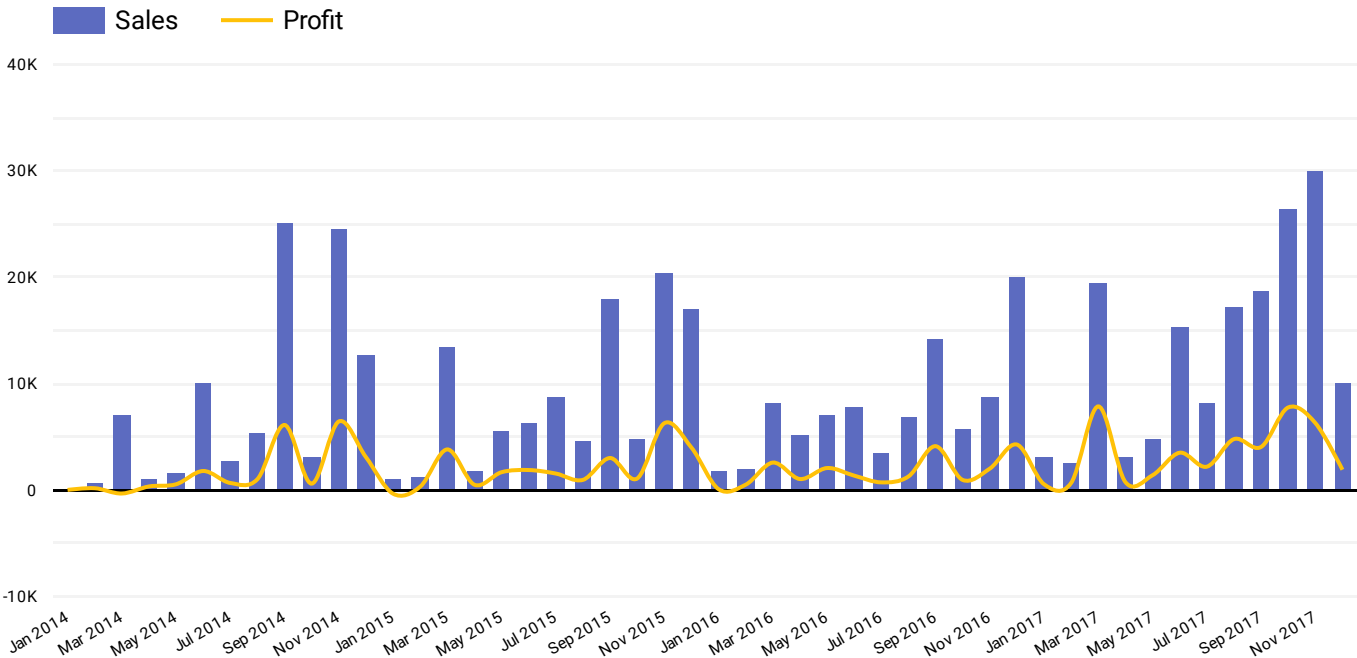


Overview of Sales Report 2014-2017

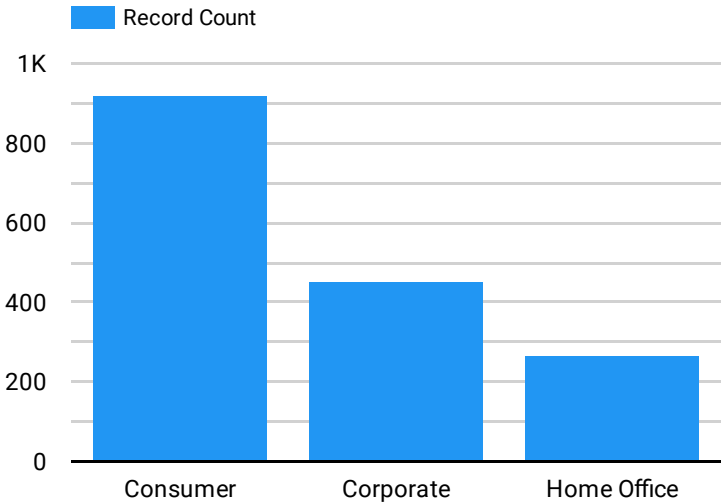
Record Count	Total Sales	Total Profit	% Profit	Total Quantity
1,634	449.5K	107.4K	23.9%	6,107
No data	No data	No data	No data	No data

Select date range ▾

State: Washington, New York (2) ▾

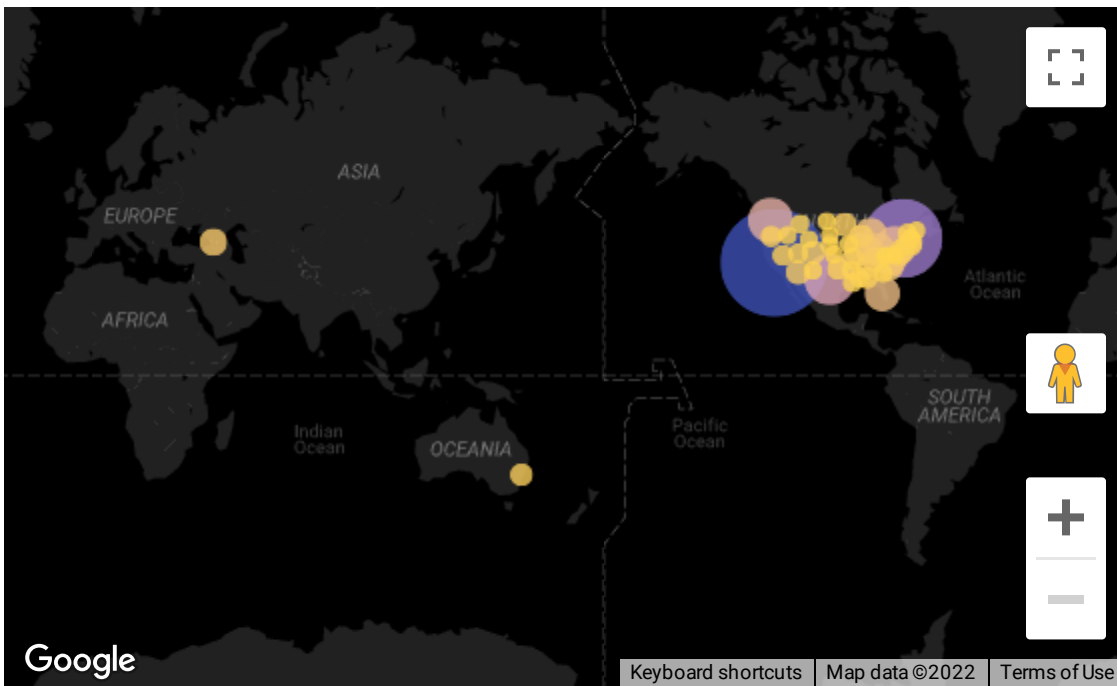


	Customer Na...	Posta...	State	City	Record Count ...	Sales	Profit
1.	Seth Vernon	10035	New York	New York City	14	7,359.92	1,571.8
2.	Ann Chong	10009	New York	New York City	12	2,255.87	297.82
3.	Naresj Patel	10024	New York	New York City	10	3,385.61	800.08
4.	Peter Fuller	10035	New York	New York City	10	7,678.23	543.28
5.	Denny Blanton	10011	New York	New York City	9	496.63	141
6.	Christina DeMoss	10024	New York	New York City	8	796.04	118.91
7.	Resi Pölking	98103	Washingt...	Seattle	8	561.73	201.55
8.	Greg Tran	98105	Washingt...	Seattle	7	1,169.45	297.41
9.	Sergey Goronits	10000	New York	New York City	7	2,622.88	402.66



Overview of Sales Report 2014-2017

Segment



Sales

919.91 • ● 457,687.63

Sales

919.91 457,687.63

