

# Credit Card Customer Report

Q4

Q3

Q2

Q1

Week\_Start\_Date

All

Revenue

55M

Total Interest

8M

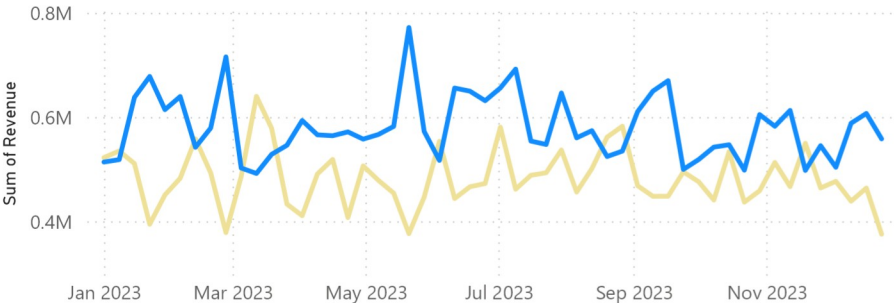
Total Income

576M


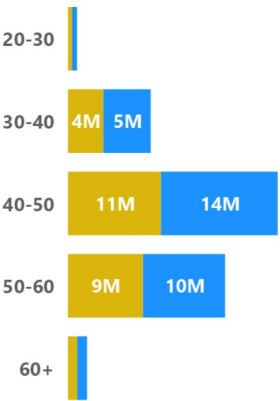
CSS

3.19

Revenue Vs Gender



Age Group



Med

Low

High

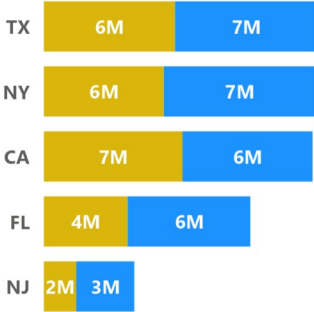
Swipe

Online


Chip

Customer_Job	Sum of Revenue	Sum of Total_Trans_Amt	Sum of Income
Businessman	1,73,87,832.31	14285412	186959919
White-collar	1,01,14,655.93	8221742	103930055
Selfemployeed	82,61,757.81	6395026	75313288
Govt	81,11,701.37	6507875	88773989
Blue-collar	69,04,278.57	5488838	72262158
Retirees	45,35,184.24	3623120	48675030
Total	5,53,15,410.23	44522013	575914439

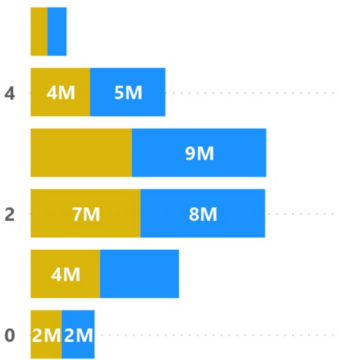
Top 5 States



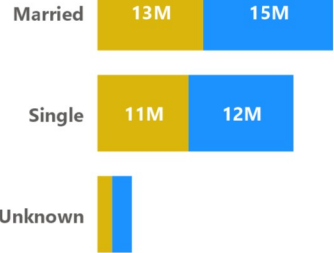
Salary Group



Dependent Count



Salary Group



Education Level

