
CS 008 Introduction to World Wide Web Design

Anthony Blasi and Tim Clancy

Final Project

Tony's Kitchen

Version <1.0>

Final Project	Version <1.0>
Software Requirements Specifications	5/5/14

Table Of Contents

Time Log	3
Software Requirements Specifications	8
Introduction	8
Purpose	8
Definitions, acronyms, and abbreviations	8
Overall Description.....	8
Story Board.....	9
Specific requirements.....	5


Final Project	Version <1.0>
Software Requirements Specifications	5/5/14

Time Log			
Estimated time to complete assignment =>			<u> 12 </u> Hours
Date	Time Spent (in hours)	Description	Author
4/28/14	2	Set up story board and document	Anthony Blasi and Tim Clancy
4/29/14	5	Created form and menu	Anthony Blasi and Tim Clancy
5/1/14	3	Created history and nutrition	Anthony Blasi and Tim Clancy
5/2/14	3	Created main and pics	Anthony Blasi and Tim Clancy
5/3/14	3	Added CSS to the pages	Anthony Blasi and Tim Clancy
5/4/14	2	Added some more CSS to pages	Anthony Blasi and Tim Clancy
5/4/14	1.5	Fine tuned some of the html for efficiency	Anthony Blasi and Tim Clancy
5/5/14	2	Added some finishing touches	Anthony Blasi and Tim Clancy
	18	<=Total Time Spent	


Final Project	Version <1.0>
Software Requirements Specifications	5/5/14

Story Board


Final Project	Version <1.0>
Software Requirements Specifications	5/5/14



Final Project	Version <1.0>
Software Requirements Specifications	5/5/14



Final Project	Version <1.0>
Software Requirements Specifications	5/5/14



Final Project	Version <1.0>
Software Requirements Specifications	5/5/14

Software Requirements Specifications

Introduction

The reason why we created this website was for our fake restaurant Tony's Kitchen. We want everyone to be able to look at our website and see the history of the restaurant, the menu and to be able to order online.

Purpose

The purpose of my website is to show everyone our fake restaurant Tony's Kitchen. It will advertise our food with pictures and descriptions. One page will have a menu, to where the user can explore the menu and then if they like what they see, they can order it right then and there.

Definitions, acronyms, and abbreviations

HTML – Hypertext markup language

CSS – Cascading Style Sheets

W3 Validation – refers to both Html and CSS validation tool provided by the W3c.org. the html validator is located at:

<http://validator.w3.org/>

with the CSS validator located at:

<http://jigsaw.w3.org/css-validator/>

Overall Description

My website will contain 6 different pages for the user to navigate through. These pages will give you some details about Tony, show you the menu, allow you to order online, give you some nutritional facts, show you some pictures and give you the history behind Tony's Kitchen. There is a navigation bar to get to all of these areas. Not only is the websites main purpose to have people order their food online and see the menu, you can also look up the history of the restaurant and Tony himself.

Final Project	Version <1.0>
Software Requirements Specifications	5/5/14

Story Board

Specific Requirements

1. *Main Background color:* forest green
2. *Form Background color:* gold
3. *Header:* an image that says Tony's Kitchen
4. *Nav:* Includes links to all the other pages on my site
5. *Form:* includes 4 radio buttons, 3 check boxes, 6 text boxes and emails the chef the order.