

Challenges with Large Transverse Momentum in Semi-Inclusive Deeply Inelastic Scattering

J. O. Gonzalez-Hernandez,^{1,2,3,*} T. C. Rogers,^{1,4,†} N. Sato,^{4,‡} and B. Wang^{1,4,5,§}

¹*Department of Physics, Old Dominion University, Norfolk, VA 23529, USA*

²*Dipartimento di Fisica, Università di Torino, Via P. Giuria 1, 10125 Torino, Italy*

³*INFN-Sezione Torino, Via P. Giuria 1, 10125 Torino, Italy*

⁴*Jefferson Lab, 12000 Jefferson Avenue, Newport News, VA 23606, USA*

⁵*Zhejiang Institute of Modern Physics, Department of Physics, Zhejiang University, Hangzhou 310027, China*

(Dated: 13 August 2018)

We survey the current phenomenological status of semi-inclusive deep inelastic scattering at moderate hard scales and in the limit of very large transverse momentum. As the transverse momentum becomes comparable to or larger than the overall hard scale, the differential cross sections should be calculable with fixed order pQCD methods, while small transverse momentum (TMD factorization) approximations should eventually break down. We find large disagreement between HERMES and COMPASS data and fixed order calculations done with modern parton densities, even in regions of kinematics where such calculations should be expected to be very accurate. Possible interpretations are suggested.

I. INTRODUCTION

Transverse momentum spectra are of theoretical interest for many reasons, and processes with an electromagnetic hard scale like Drell-Yan scattering (DY) and semi-inclusive deep inelastic scattering (SIDIS) are ideal clean probes of the underlying hadronic correlation functions. In many efforts dedicated specifically to probing the details of hadronic structure, the hard scales involved are relatively low or moderate, making a distinction between the different regions delicate.

In this article, we will focus on SIDIS,

$$l(l) + \text{Proton}(P) \rightarrow l'(l') + \text{Hadron}(P_H) + X,$$

wherein a single identified hadron with momentum P_H is observed in the final state. The virtuality of the space-like momentum $q \equiv l' - l$ is used to define a hard scale $Q \equiv \sqrt{-q^2}$ for the process. For us, the phrase “transverse momentum” is q_T , the transverse momentum of the virtual photon in a frame where P and P_H are back-to-back. (See Sec. II for a detailed overview of our notation.) When the SIDIS cross section is differential in both q_T and z , it displays the relative contributions from different underlying physical mechanisms for transverse momentum generation. For the purposes of this article, we are interested in cases where z is large enough to be in the current fragmentation region, wherein it can be associated with a fragmentation function (FF). Then there are a further three transverse momentum subregions, each with its own physical interpretation:

1. When the transverse momentum is very small (between 0 and a scale or order a hadron mass), it is usually understood to have been generated by non-perturbative processes intrinsic to the incoming proton or outgoing measured hadron. This is the transverse momentum dependent (TMD) factorization region, and it has attracted major attention in recent years due to its connection to intrinsic non-perturbative properties of partons inside hadrons. (See Refs. [1–4] for the CSS formalism, and Refs [5] for the updated version of TMD factorization by Collins. See a recent review, Ref. [6], by one of us, which contains more references. For approaches rooted in soft-collinear effective theory, see especially Refs. [7–13].) TMD factorization theorems apply to the limit of $q_T \ll Q$ since neglected terms are suppressed by powers of q_T^2/Q^2 .
2. At still small but somewhat larger transverse momenta, there is a regime where $\Lambda_{\text{QCD}}^2 \ll q_T^2 \ll Q^2$. The ratio q_T^2/Q^2 continues to be small, so the same TMD factorization methods of region 1 continue to apply. However,

* joseosvaldo.gonzalez@to.infn.it

† trogers@jlab.org

‡ nsato@jlab.org

§ bowenw@jlab.org

$\Lambda_{\text{QCD}}^2/q_T^2$ is also small, so the transverse momentum in this region may be described largely by perturbative or semi-perturbative techniques, often in the form of resummed logarithms of transverse momentum. The general concepts of TMD parton distribution functions (PDFs) and TMD FFs remains valid, and the transition between regions 1 and 2 happens naturally as part of a general TMD factorization formalism. Therefore, it is reasonable in many contexts to just treat them as a single region, as is usually done.

3. However, at even larger transverse momenta where $q_T \gtrsim Q$ the q_T^2/Q^2 -suppressed terms that are neglected in TMD factorization are not necessarily negligible. (Indeed, the logarithms induced by the small q_T/Q approximations can create large errors in the very large q_T regions.) In this region, the transverse momentum is probably best understood not as an intrinsic property of the hadrons, but instead as something produced directly in a process-dependent hard collision. Fortunately, in this situation there are two valid and comparable hard scales, Q and q_T , so fixed order calculations with pure collinear factorization should be very reliable. This most direct pQCD approach begins to fail if q_T is too small to play the role of a hard scale comparable to Q , and this shows up in fixed order calculations as terms that diverge as $q_T/Q \rightarrow 0$. In that limit, one must return to the methods of regions 1 or 2.

Since regions 2 and 3 both deal with the limit of $q_T \gg \Lambda_{\text{QCD}}$, they both might reasonably be referred to as “large transverse momentum” regions. However, it is important to keep the distinction between them clear, particularly for this paper. The former uses the $q_T/Q \ll 1$ approximations of TMD factorization while the latter does not. In this paper, “large transverse momentum” will always refer specifically to region 3. See [14] for more details on the matching between different types of behavior at large and small transverse momentum and [15] for an early phenomenological perspective.

SIDIS is fully understood only after each of these three subregions is understood on its own and only after it is clear how they match onto one another for the full range of kinematical scales from small to large Q . Most especially, identifying properties of transverse momentum dependence that are truly intrinsic to specific hadrons requires that they be disentangled from those that are generated in process-specific hard collisions. This can be delicate, especially at the smaller values of Q typical of SIDIS experiments, because the three regions enumerated above begin to be squeezed into an increasingly small range of q_T (see [16, 17]).

Of course, the above classification of transverse momentum regions is not specific to SIDIS. In fact, the more common introduction to the subject of transverse momentum dependence in pQCD and its physical origins usually begins by considering processes like DY scattering. In the standard introduction, region 3 styles of calculation appear to be the more manageable and straightforward kinematical scenario, given that all scales are both large and comparable so that asymptotic freedom applies and there are none of the diverging logarithms associated with $q_T \rightarrow 0$ limit. (See, for example, chapter 5.6 of [18] and chapter 9.1 of [19].) As long as both the l^+l^- mass Q and the center-of-mass transverse momentum q_T are comparably large, one expects these calculations to be at least very roughly consistent with measurements.

Away from very large hard scales (such as weak boson mass scales, $Q \gtrsim 80$ GeV) the number of more recent phenomenological studies designed specifically to test region 3 calculations on their own merits is surprisingly small. But understanding the transition to the $q_T \sim Q$ region is important for clarifying the general nature of transverse momentum dependence in processes like SIDIS, especially for more moderate values of Q where the transition between regions is not obvious. Furthermore, these are highly constrained calculations since the only input objects that involve prior fitting – the PDFs and FFs – are those taken from collinear factorization. Thus, they yield highly unambiguous predictions with no fitting parameters.

However, as we will show, region 3 calculations that use modern PDF and FF sets do not in general produce even roughly successful predictions in SIDIS, even for values of x , z , Q^2 and transverse momentum where the expectation is that fixed order calculations should be very reliable.

We will discuss further the delineation between different regions in Sec. II, where we will also explain our notation. In Sec. III, we will show examples of large transverse momentum behavior compared with existing data and find that for moderate x , moderate z , Q of a few GeVs, and $q_T \gtrsim Q$, existing data are poorly described by both leading order or next-to-leading order calculations. In Sec. IV, we comment on our observations.

II. FACTORIZATION AND REGIONS OF PARTONIC KINEMATICS

We will express quantities in terms of the conventional kinematical variables $z \equiv P_H \cdot P / (P \cdot q)$ and $x \equiv Q^2 / 2P \cdot q$. $P_{H,T}$ is the Breit frame transverse momentum of the produced hadron, and P and q are the four-momenta of the incoming target hadron and the virtual photon respectively. We assume that x and $1/Q$ are small enough that both the proton, final state hadron, and lepton masses can be dropped in phase space factors. As mentioned in the

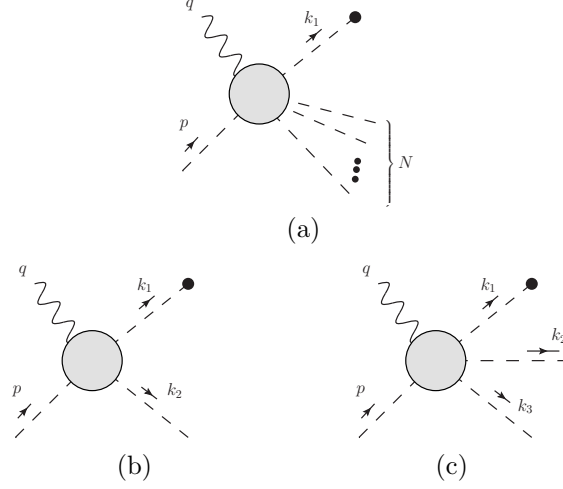


FIG. 1. Momentum labeling in amplitudes for $2 \rightarrow N$ partonic scattering kinematics. The dashed lines represent partons of unspecified type and flavor. The dot on the end of k_1 is to indicate this is the parent parton of the detected hadron. The other momenta are integrated in SIDIS. All final state lines are meant to represent energetic but mutually highly non-collinear massless partons. If two lines become nearly collinear, it should be understood that they merge into a single line. If a line becomes soft, it is simply to be removed. In both cases $2 \rightarrow N$ kinematics reduce to $2 \rightarrow N - 1$ kinematics. (a) is a general $2 \rightarrow N$ amplitude. For perturbatively large $P_{H,T}$, $N \geq 1$ and the lowest order contribution is $O(\alpha_s)$, corresponding to the $2 \rightarrow 2$ kinematics in (b). We will consider in addition the $2 \rightarrow 3$ kinematics in (c), which appear at $O(\alpha_s^2)$.

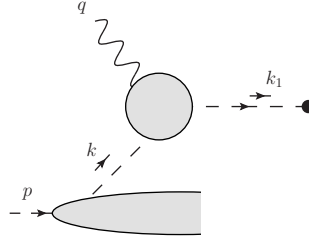


FIG. 2. Figure 1(a) reduces to this handbag structure when $|k^2| \sim \Lambda_{\text{QCD}}^2$. The k line becomes part of the target parton, and the lower blob is part of a PDF in the square-modulus amplitude integrated over final states.

introduction, it is useful to express transverse momentum in terms of

$$\mathbf{q}_T = -\frac{\mathbf{P}_{H,T}}{z}. \quad (1)$$

In a frame where the incoming and outgoing hadrons are back-to-back, \mathbf{q}_T is the transverse momentum of the virtual photon.

The factorization theorem that relates the hadronic and partonic differential cross sections in SIDIS at large $\mathbf{P}_{H,T}$ is

$$4P_H^0 E' \frac{d\sigma}{d^3\mathbf{l}' d^3\mathbf{P}_H} = \int_x \frac{d\xi}{\xi} \int_z \frac{d\zeta}{\zeta^2} \left(4k_1^0 E' \frac{d\hat{\sigma}_{ij}}{d^3\mathbf{l}' d^3\mathbf{k}_1} \right) f_{i/P}(\xi; \mu) d_{H/j}(\zeta; \mu) + O(\Lambda_{\text{QCD}}^2/q_T^2). \quad (2)$$

The $1/\xi$ is from the partonic flux factor, and the $1/\zeta^2$ is from the conversion between \mathbf{k}_1 and \mathbf{P}_H . The indices i and j denote, respectively, the flavors of the initial parton in the proton and of the outgoing fragmenting parton. The incoming and outgoing parton momenta p and k_1 satisfy $p = \xi P$ and $k_1 = P_H/\zeta$. (Indices i and j for incoming and outgoing partons p_i and $k_{1,j}$ will not be shown explicitly on the momenta but are understood). $f_{i/P}(\xi; \mu)$ and $d_{H/j}(\zeta; \mu)$ are the collinear parton distribution and fragmentation functions respectively, with a renormalization group

scale μ . It is also useful to define partonic variables

$$\hat{x} \equiv \frac{Q^2}{2p \cdot q} = \frac{x}{\xi}, \quad \hat{z} \equiv \frac{k_1 \cdot p}{p \cdot q} = \frac{z}{\zeta}, \quad k_{1T} \equiv \frac{P_{H,T}}{\zeta}. \quad (3)$$

Note that at large transverse momentum, the cross section starts at order $O(\alpha_s)$ which is finite and well-behaved for $q_T > 0$. The possible kinematical scenarios at $q_T \sim Q$ for the partonic sub cross section in the integrand on the right-hand side of Eq. (2) are sketched in Fig. 1. The dashed lines represent generic parton momenta in that all are assumed to be massless and highly non-collinear, but the exact identities of the partons are left unspecified.

The large q_T factorized cross section in Eq. (2) has power corrections suppressed by $1/q_T^2$, or $1/Q^2$ when $q_T = O(Q)$. Those corrections are not negligible in the small q_T limit. In that limit, the cross section is best described in terms of TMD factorization, wherein the power corrections are $O(q_T^2/Q^2)$. The first term in Eq. (2) contains contributions that would be counted as power suppressed in the $q_T/Q \rightarrow 0$ limit, so Eq. (2) cannot generally be inferred from the high transverse momentum behavior of TMD factorization results.

Since transverse momentum is frame dependent, characterizing its size requires some clarification. We must ask what criteria need to be satisfied generally for a transverse momentum to be considered large or small in light the outline of regions in Sec. I. For this, define

$$k \equiv k_1 - q. \quad (4)$$

The k momentum would be the target parton momentum in the small transverse momentum limit where $k^2 \approx 0$ and the parton model $2 \rightarrow 1$ subprocess $\gamma^* q \rightarrow q$ applies. (See Fig. 2.) Note that in Fig. 1(a), however, all the final state particles are at wide angles relative to one another, so internal propagators are off shell by order Q^2 . It will also be useful to define

$$k_X \equiv p + q - k_1. \quad (5)$$

Note that in Fig. 1(b) $k_X^2 = 0$.

Within the blob in Fig. 1(a), two basic forms of propagator denominators may arise:

$$\frac{1}{k^2 + O(\Lambda_{\text{QCD}}^2)}, \quad (6)$$

$$\frac{1}{k^2 + O(Q^2)}. \quad (7)$$

In Eq. (6), the $O(\Lambda_{\text{QCD}}^2)$ terms are very small mass scales associated with non-perturbative physics. Equation (7) involves either the virtual photon vertex or emissions corresponding to (the wide-angle) k_X . Note that $k \cdot q \sim q \cdot p = O(Q^2)$. These propagator denominators illustrate the sort of power counting arguments necessary to justify the relevant factorization approximations in each region of partonic kinematics outlined in the introduction. For instance, when $|k^2| \approx \Lambda_{\text{QCD}}^2$, the k -line is nearly on-shell and collinear to the target proton. So it should then be considered part of the proton blob, and the relevant physical picture becomes the handbag topology in Fig. 2 with k now playing the role of the target parton. The $q_T^2/Q^2 \ll 1$ approximations that lead to TMD factorization apply here. Namely, the k^2 in Eq. (7) can be neglected relative to the $O(Q^2)$ terms, although no small k^2 approximations are appropriate for Eq. (6).

When $|k^2| \approx Q^2$, the $O(\Lambda_{\text{QCD}}^2)$ terms can be neglected in Eq. (6) and all of the blob in Fig. 1(a) can be calculated in pQCD with both Q^2 and k^2 acting as hard scales. Of course, it is then no longer appropriate to neglect k^2 relative to Q^2 terms in Eq. (7), so this is the large transverse momentum region 3.

Explicit diagrammatic calculations, keeping small masses, easily confirm that the coefficients of the $O(Q^2)$ and $O(\Lambda_{\text{QCD}}^2)$ terms in Eqs. (6)–(7) are simple numerical factors not radically different from 1. Moreover, this generalizes to entire diagrams including propagator numerators. Thus, the ratio $|k^2|/Q^2$ is the relevant Lorentz invariant measure of the size of transverse momentum, in the sense that it should be much less than 1 for the small transverse momentum approximations to be accurate. Calculating it in terms of \hat{z} , q_T^2 and Q^2 ,

$$\left| \frac{k^2}{Q^2} \right| = 1 - \hat{z} + \hat{z} \frac{q_T^2}{Q^2}. \quad (8)$$

For current fragmentation, z is fixed at some value not too much smaller than 1. (In practice it is often assumed to

be between approximately 0.2 and 0.8.) In the integral over ζ , $z < \hat{z} < 1$ so

$$\frac{q_T^2}{Q^2} < \left| \frac{k^2}{Q^2} \right| < 1 - z \left(1 - \frac{q_T^2}{Q^2} \right), \quad (9)$$

assuming $q_T < Q$. So, for any z in the current region, $q_T^2/Q^2 \ll 1$ signals the onset of the TMD factorization region while $q_T^2/Q^2 \sim 1$ signals the onset of the large transverse momentum region where fixed order pQCD is optimal. That is, $q_T^2/Q^2 \ll 1$ implies region 1 or 2 of the introduction, while $q_T^2/Q^2 \gtrsim 1$ implies region 3. This establishes that it is the magnitude of q_T specifically, defined in Eq. (1), that is most useful for assessing the transition between different regions.

Another way to estimate the boundary between large and small transverse momentum is to recall that the region 1 and 2 methods of calculating are the result of a small q_T approximation. Thus, one may examine the effect of that approximation in specific fixed order calculations. For SIDIS at $O(\alpha_s)$ in the small $q_T^2/Q^2 \rightarrow 0$ limit, the cross section is proportional to

$$d(z; \mu) \int_x^1 \frac{d\xi}{\xi} f(\xi; \mu) P(x/\xi) + f(x; \mu) \int_z^1 \frac{d\zeta}{\zeta} d(\zeta; \mu) P(z/\zeta) + 2C_F f(x; \mu) d(z; \mu) \left(\ln \left(\frac{Q^2}{q_T^2} \right) - \frac{3}{2} \right). \quad (10)$$

where the functions P are lowest order splitting functions and sums over flavors are implied. (See, for example, Eq. (36) of [20].) The appearance of the logarithm is a consequence of approximations specific to the small q_T limit. The actual fixed order calculation of the cross section from which this is obtained is positive everywhere. Therefore, the $q_T^2/Q^2 \rightarrow 0$ approximation is surely inappropriate once q_T^2 is so large that the cross section as calculated in Eq. (10) becomes significantly negative. If the first two terms of Eq. (10) are of order unity or less, then this happens when $q_T \gtrsim Q$. One can use Eq. (10) to estimate where region 3 methods are definitely needed. Specific calculations in [16] show values of q_T above which the cross section goes negative in typical calculations. For example, Fig. 1 of [16] suggests that the change of sign occurs before $q_T \sim Q/2$ in typical SIDIS kinematics. (This further establishes q_T^2/Q^2 as the relevant transverse momentum ratio.)

Another question is whether, for a particular combination of x and z , the large q_T calculation should be expected to be well-described by the $O(\alpha_s)$ calculation or whether higher orders are needed. For the leading $O(\alpha_s)$ large transverse momentum cross section, the partonic process is $2 \rightarrow 2$ with all partons massless and on-shell (Fig. 1(b)), i.e., $k_X^{2(\alpha_s)} = 0$. For the $O(\alpha_s)$ calculation to be a good approximation, therefore, the ratio k_X^2/Q^2 (Fig. 1(a)) must be small enough that it does not affect the k^2 terms in Eqs. (6)–(7). Considering k^2/Q^2 but now in terms of k_X^2 instead of \hat{z} ,

$$\left| \frac{k^2}{Q^2} \right| = \frac{1}{1 - \hat{x} + \hat{x}q_T^2/Q^2} \left[\frac{q_T^2}{Q^2} + \hat{x} \frac{k_X^2}{Q^2} \left(1 - \frac{q_T^2}{Q^2} \right) \right] \quad (11)$$

So the k^2 terms in Eqs. (6)–(7) are nearly independent of k_X if $k_X^2/Q^2 \ll 1$. Otherwise, higher orders in α_s are necessary to generate the non-zero k_X^2 . In terms of \hat{x} , \hat{z} and Q^2 ,

$$\frac{k_X^2}{Q^2} = \frac{(1 - \hat{x})(1 - \hat{z})}{\hat{x}} - \hat{z} \frac{q_T^2}{Q^2}. \quad (12)$$

In practice, typical \hat{x} and \hat{z} are largely determined by the distributions in longitudinal momentum fraction in PDFs and FFs for a particular kinematical scenario. If it turns out that they are mostly dominated by moderate values of \hat{x} and \hat{z} , then the $k_X^2/Q^2 \ll 1$ criterion is not difficult to satisfy for large $q_T \sim Q$. Then, the leading order in α_s can reasonably be expected to dominate at large transverse momentum. If, however, the typical \hat{x} and \hat{z} are much smaller than 1, then they force a large average k_X^2 . This can create the situation that higher order corrections are larger relative to $O(\alpha_s)$ for certain regions of transverse momentum. (If there is large sensitivity to the kinematical threshold at $k_X^2 \approx 0$, then this can also induce large higher order corrections.)

Note that the shape of the transverse momentum dependence can be significantly affected by the PDFs and FFs because of the correlation between ζ and ξ :

$$\zeta = z \left(\frac{\xi - x + xq_T^2/Q^2}{\xi - x - xk_X^2/Q^2} \right). \quad (13)$$

Inclusive quantities are sensitive to the peak in the cross section at small q_T (and small k_X^2) and thus are mainly sensitive to the region where $\zeta \approx z$. Both large q_T^2 and large k_X^2 , however, push ζ to values significantly higher than

z .

III. EXISTING MEASUREMENTS AND CALCULATIONS

Given the discussion above, we should expect to find reasonable agreement between fixed order calculations and SIDIS measurements where q_T/Q ratios easily exceed 1 and typical x and z are not such that higher orders are extremely large. This at first appears promising when considering H1 [21] kinematics, where the fixed order large- q_T prediction from Fig. 4 of [22] (copied here in Fig. 3) gives a satisfactory description of π^0 production data if $O(\alpha_s^2)$ corrections are included. An obvious concern is that the order-of-magnitude higher order corrections needed might be signaling a breakdown of perturbative convergence. But as explained in [22], this behavior is most likely due simply to the particular kinematics of the H1 data. Indeed $5 \times 10^{-5} \lesssim x \lesssim 5 \times 10^{-3}$ for the data in Fig. 3. Also, the cross section is integrated over z with

$$z = \frac{P \cdot P_\pi}{P \cdot q} = \frac{2xE_p^2}{Q^2}(E_{\pi^0}/E_p)(1 - \cos(\theta)) \quad (14)$$

where E_p , E_{π^0} are the energies of the proton and final state π^0 and θ is the polar scattering angle relative to the incoming proton direction, all defined in the H1 laboratory frame. The data are constrained to $E_{\pi^0}/E_p > 0.01$ and $5^\circ < \theta < 25^\circ$. Using H1 kinematics, we find that the z values included in Fig. 3 can be as small as ~ 0.001 . See section IV of [22] for more on the role of H1 cuts in producing Fig. 3. A calculation similar to [22] was performed in [23] with similar results.

One consequence is that $q_T = P_{H,T}/z$ is very large for each $P_{H,T}$ point in Fig. 3, so even the smallest transverse momenta in the plots correspond to very large transverse momenta by the criterion of Eq. (9). So it is maybe reasonable to expect that the full range of transverse momentum observable in Fig. 3 corresponds to region 3 large transverse momentum. Also, for most of the range of the integrals over ζ and ξ in Eq. (2), \hat{x} and \hat{z} are close to zero, but with a large contribution at $\hat{x} \approx 1$. Given Eqs. (11)–(12), therefore, it is perhaps not surprising that $O(\alpha_s^2)$ calculations actually dominate since they are needed to produce the large k_X^2/Q^2 .

The question then, however, is whether fixed order SIDIS calculations continue to be in reasonable agreement with measurements at more moderate x and z and at large q_T , where the expectation is that agreement should improve, at least with the inclusion of $O(\alpha_s^2)$ corrections. Figure 4, shows that this is not the case, however. The order $O(\alpha_s)$ and $O(\alpha_s^2)$ curves are obtained with an analogous computer calculation as that used in Ref. [22] to generate Fig. 3, but modified to be consistent with the kinematics of the corresponding experimental data. (We have verified that the curves in Fig. 3 are reproduced.) The data are from recent COMPASS measurements for charged hadron production [24]. Neither leading order nor next-to-leading order calculations give reasonable agreement with the measurements, even for moderate x , z and $q_T > Q$, as both systematically undershoot the data, most significantly at the more moderate values of x close to the valence region. At smaller x the disagreement lessens, as might be expected given the trend in Fig. 3. To highlight the valence region ($x \gtrsim .1$) at the larger values of Q , we have plotted the ratio between data and theory in Fig. 5 for three particular kinematic bins from Fig. 4. Even including the $O(\alpha_s^2)$ correction, the deviation is typically well above a factor of 2, even for q_T significantly larger than Q . In this context it is also worth considering Fig. 8 of [23], which is for similar kinematics to Fig. 3 but for charged hadrons measured at ZEUS [27]. The next-to-leading order K factor is $\gtrsim 1.5$ for large transverse momentum. At least one other set of SIDIS data at somewhat different kinematics exhibits the same trend. This is the set of HERMES measurements of π^+ multiplicities [28] shown in Fig. 6. Note that the kinematics very much correspond to the valence region for the target. Figure 7 shows that the failure to match the data is even more pronounced than in the COMPASS case. Even for $Q > 3$ GeV and $q_T > Q$, the difference is nearly an order of magnitude.

IV. DISCUSSION

We have argued that there is tension between existing fixed order pQCD calculations and at least two sets of large transverse momentum measurements where those calculations should be reasonably accurate, and that this disagreement is too large to be attributable to q_T being too small. Thus, it appears to us to be a genuine mystery that needs attention, especially for TMD phenomenology. The TMD formalism relies on approximations that apply only in the $q_T/Q \rightarrow 0$ limit, so it is critical to have an alternative approach to describe the transition to very large transverse momentum. If standard fixed order collinear pQCD is not adequate for this, then something new is needed.

It is worth pointing out that one encounters similar problems in Drell-Yan scattering, where a lowest order calculation with current PDF sets is easily found to undershoot the lowest available Q data by very large factors. It is less

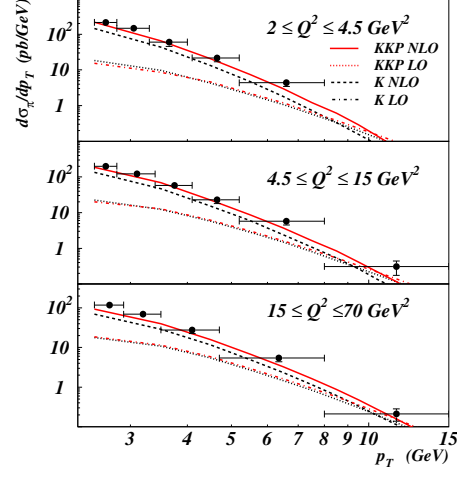


FIG. 3. Fig. 4 from [22]. The differential cross section was integrated over x , z and bins of Q with H1 cuts, calculated with both leading order and next-to-leading order, and compared with π^0 production data from [21]. Here p_T corresponds to our $P_{H,T}$ – see Eq. (1). Note the large correction from $O(\alpha_s^2)$.

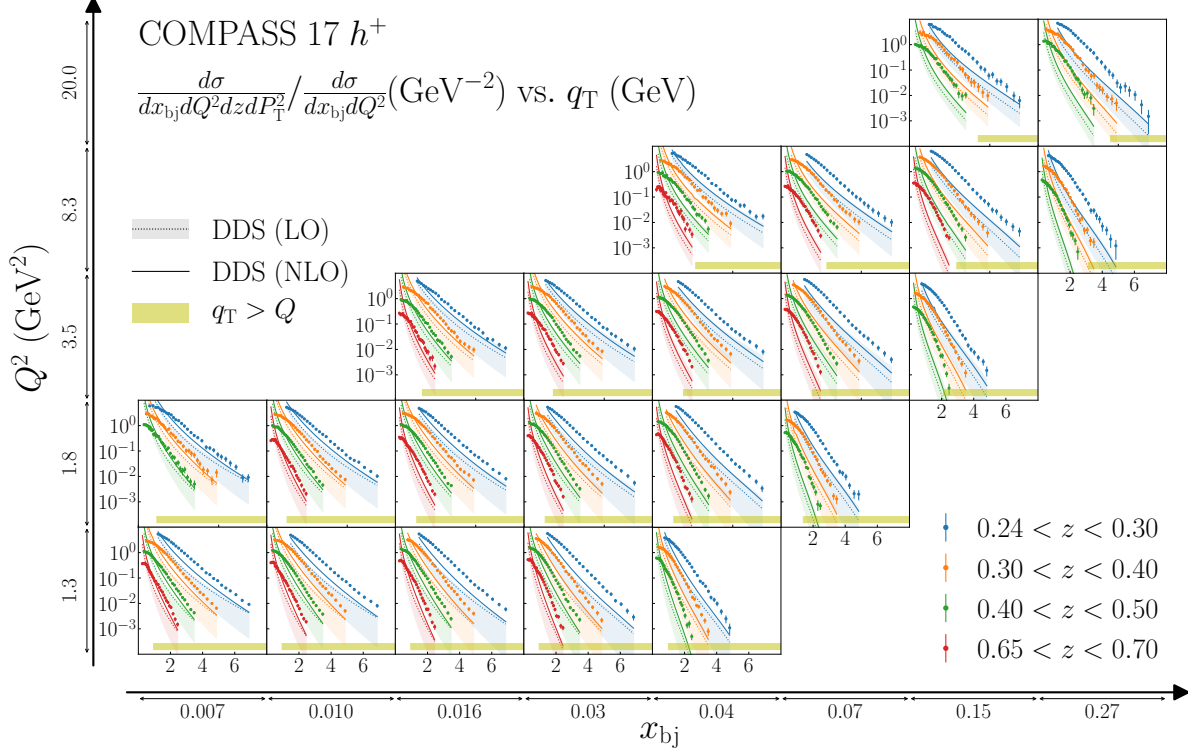


FIG. 4. Calculation of $O(\alpha_s)$ and $O(\alpha_s^2)$ transversely differential multiplicity using code from [22], shown as the curves labeled DDS. The bar at the bottom marks the region where $q_T > Q$. The PDF set used is CJKLO [25] and the FFs are from [26]. Scale dependence is estimated using $\mu = ((\zeta_Q Q)^2 + (\zeta_{q_T} q_T)^2)^{1/2}$ where the band is constructed point-by-point in q_T by taking the min and max of the cross section evaluated across the grid $\zeta_Q \times \zeta_{q_T} = [1/2, 1, 3/2, 2] \times [0, 1/2, 1, 3/2, 2]$ except $\zeta_Q = \zeta_{q_T} = 0$. The red band is generated with $\zeta_Q = 1$ and $\zeta_{q_T} = 0$. A lower bound of 1 GeV is place on μ when $Q/2$ would be less than 1 GeV.

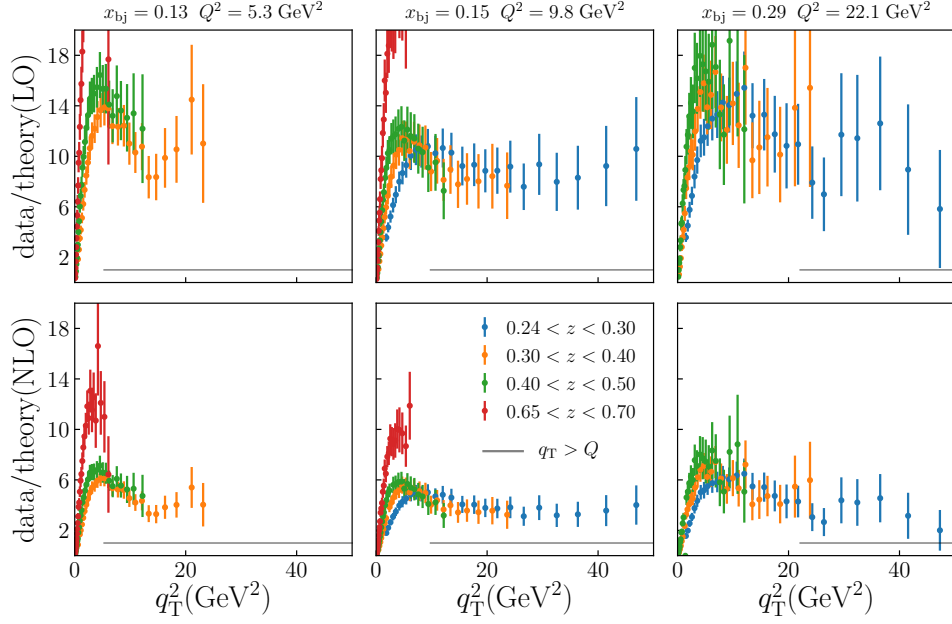


FIG. 5. Ratio of data to theory for several near-valence region panels in Fig. 4. The grey bar at the bottom is at 1 on the vertical axis and marks the region where $q_T > Q$.

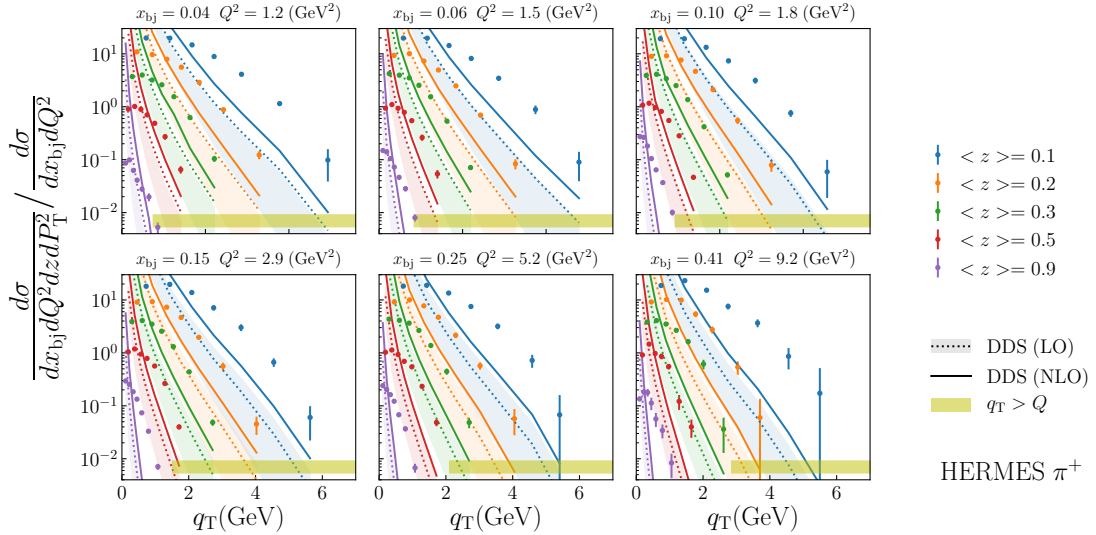


FIG. 6. Calculation analogous to Fig. 4 but for π^+ production measurements from [28].

clear how to interpret the disagreement here, however, since most of the existing data for lower Q regions are close to the threshold region and including threshold resummation introduces extra subtleties.

The observations of this article have focused on unpolarized cross sections, but the implications extend to spin and azimuthally dependent cross sections, since the key issue is the relevance of different types of transverse momentum dependence.

There are a number of possible resolutions that deserve further investigation. An interesting one is that the hadronization mechanism is different in high-transverse-momentum SIDIS from the usual picture in terms of universal FFs. Models used in Monte Carlo event generators might be a source of ideas regarding this possibility. In the context of this possibility, it is noteworthy that much of the data for SIDIS transverse momentum dependence is describable in a Gaussian model of TMDs [29, 30]. In pQCD, there are also arguments that certain higher twist correlation

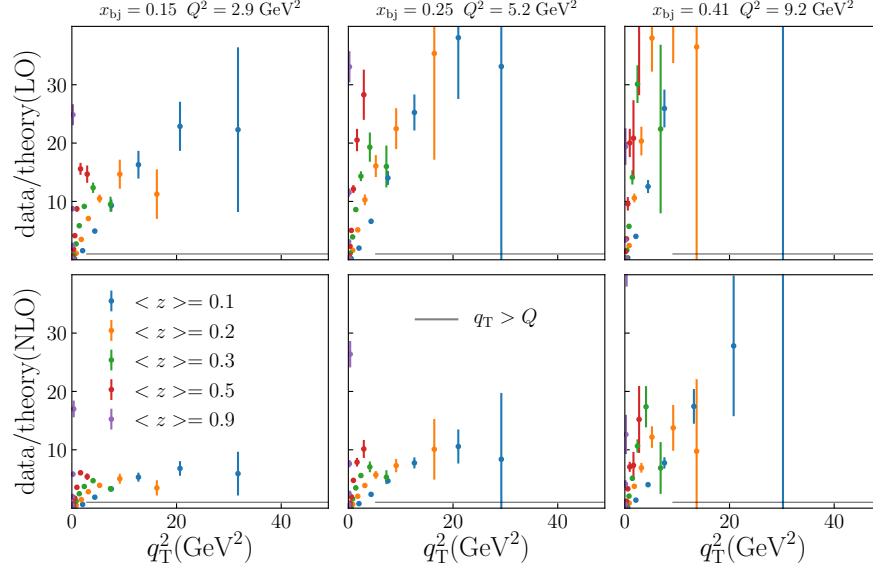


FIG. 7. Ratio calculation analogous to Fig. 5 but for π^+ production measurements from [28].

functions actually dominate over leading twist functions. In this picture, the $q\bar{q}$ pair that ultimately forms the final state is directly involved in the hard part [28, 31].

It is possible that threshold effects are important [32, 33]. If that is the case, then it has serious implications for TMD studies, because additional non-perturbative effects beyond those associated with intrinsic transverse momentum can then be important [34]. However, the largest x and z in Fig. 5 and Fig. 7, where the disagreement is the worst, corresponds to valence regions of x and z , well away from kinematics where partonic kinematics are close to kinematical thresholds for most ξ and ζ . Furthermore, this would contradict the observation in Fig. 3 that fixed order corrections alone succeed in describing data, even for very small x and z .

Another possibility is that FFs and/or PDFs are not well-enough constrained to handle the particular kinematical scenarios that arise at large q_T . To see that this is plausible, consider the large q_T observable

$$\frac{d\sigma}{dQ^2 dx dz dq_T^2} \sim \int_{\xi_{\min}}^1 d\xi f(\xi) d\left(\zeta = z \left(1 + \frac{xq_T^2}{(\xi - x)Q^2}\right)\right), \quad (15)$$

where the “ \sim ” is to indicate the combination of PDF and FF that appear in fixed order pQCD calculations at large transverse momentum and lowest order. The minimum final state momentum fraction is

$$\xi_{\min} = x \left(1 + \frac{zq_T^2}{(1 - z)Q^2}\right). \quad (16)$$

Note that small ξ ($\xi \approx x$) tends to select the large $\zeta \gg z$ region and vice versa, and the nature of the correlation between ζ and ξ changes as q_T varies. Also, very large q_T forces ξ_{\min} to be large. Therefore, while the hard scattering gives a characteristic power-law shape to the large q_T dependence, both its shape and normalization are also significantly influenced by the large ξ and ζ behavior in the collinear PDFs and FFs. Note also that gluon PDFs and FFs appear in the first non-vanishing order in Eq. (15).

Contrast that with the observable:

$$\sum_{\text{Hadron Flavors}} \int z dz dq_T^2 \frac{d\sigma}{dQ^2 dx dz dq_T^2} = \frac{d\sigma}{dQ^2 dx} \sim f(x). \quad (17)$$

that is, the total DIS cross section. Or,

$$\int dq_T^2 \frac{d\sigma}{dQ^2 dx dz dq_T^2} = \frac{d\sigma}{dQ^2 dx dz} \sim f(x) d(z), \quad (18)$$

that is, q_T -integrated SIDIS. In Eq. (17), the dominant contribution at leading order is from quark PDFs only, and is evaluated only at a single value x . Likewise, Eq. (18) is only sensitive to the FF at $\zeta = z$. Of course, Eq. (15), Eq. (17), and Eq. (18) are all basically the same process, but in going from Eq. (15) to Eq. (17) or Eq. (18) information is lost in the integrations and summations, and the sensitivity to the PDFs and FFs is consequently less detailed. Most typically, however, low- Q fits that are aimed at constraining the valence region at lower Q use observables like Eq. (17) or Eq. (18). But Eq. (15) scans through small to large values of ξ and ζ as q_T varies. The question then arises whether existing fits maintain enough information to predict Eq. (15) observables reliably. Note that it has already been suggested in the past [35] to use transversely differential Drell-Yan measurements at large q_T and including smaller Q to constrain gluon distributions. An analogous possibility applies to gluon FFs at large ζ in large transverse momentum SIDIS or back-to-back hadron pair production in e^+e^- annihilation. To test this, it would be informative to include the large transverse momentum behavior of lower- Q but highly differential cross sections in global simultaneous fits of PDFs and FFs. It is also noteworthy that in very early calculations [36] that gave rise to satisfactory fits in Drell-Yan scattering, the gluon and sea distributions used were much larger than modern ones. This suggests that contributions from gluon and sea PDFs and FFs at larger values of x may need to be reassessed in light of the mismatches above.

We leave further investigation of all these possibilities to future work. A resolution is an important part of the goal to understand SIDIS generally in terms of an underlying partonic picture.

ACKNOWLEDGMENTS

We thank J. Collins, L. Gamberg, F. Halzen, J. Owens, J.-W. Qiu, and W. Vogelsang for very useful discussions. We thank R. Sassot for explanations regarding the code in [22]. T. Rogers's work was supported by the U.S. Department of Energy, Office of Science, Office of Nuclear Physics, under Award Number DE-SC0018106. This work was also supported by the DOE Contract No. DE-AC05-06OR23177, under which Jefferson Science Associates, LLC operates Jefferson Lab. N. Sato was supported by DE-FG-04ER41309. B. Wang was supported in part by the National Science Foundation of China (11135006, 11275168, 11422544, 11375151, 11535002) and the Zhejiang University Fundamental Research Funds for the Central Universities (2017QNA3007). J. O. Gonzalez-Hernandez work was partially supported by Jefferson Science Associates, LLC under U.S. DOE Contract #DE-AC05-06OR23177 and by the U.S. DOE Grant #DE-FG02-97ER41028.

-
- [1] J. C. Collins and D. E. Soper, *Nucl. Phys.* **B194**, 445 (1982).
 - [2] J. C. Collins and D. E. Soper, *Nucl. Phys.* **B193**, 381 (1981), erratum: **B213**, 545 (1983).
 - [3] J. C. Collins, D. E. Soper, and G. Sterman, *Phys. Lett.* **B109**, 388 (1982).
 - [4] J. C. Collins, D. E. Soper, and G. Sterman, *Nucl. Phys.* **B250**, 199 (1985).
 - [5] J. C. Collins, *Foundations of Perturbative QCD* (Cambridge University Press, Cambridge, 2011).
 - [6] T. C. Rogers, *Eur. Phys. J.* **A52**, 153 (2016), arXiv:1509.04766 [hep-ph].
 - [7] M. G. Echevarría, A. Idilbi, and I. Scimemi, *JHEP* **1207**, 002 (2012), arXiv:1111.4996 [hep-ph].
 - [8] M. G. Echevarria, I. Scimemi, and A. Vladimirov, *JHEP* **09**, 004 (2016), arXiv:1604.07869 [hep-ph].
 - [9] T. Lübbert, J. Oredsson, and M. Stahlhofen, *JHEP* **03**, 168 (2016), arXiv:1602.01829 [hep-ph].
 - [10] Y. Li, D. Neill, and H. X. Zhu, (2016), arXiv:1604.00392 [hep-ph].
 - [11] Y. Li and H. X. Zhu, *Phys. Rev. Lett.* **118**, 022004 (2017), arXiv:1604.01404 [hep-ph].
 - [12] I. Scimemi and A. Vladimirov, *Eur. Phys. J.* **C78**, 89 (2018), arXiv:1706.01473 [hep-ph].
 - [13] D. Gutierrez-Reyes, I. Scimemi, W. J. Waalewijn, and L. Zoppi, (2018), arXiv:1807.07573 [hep-ph].
 - [14] A. Bacchetta, D. Boer, M. Diehl, and P. J. Mulders, *JHEP* **08**, 023 (2008), arXiv:0803.0227 [hep-ph].
 - [15] M. Anselmino, M. Boglione, A. Prokudin, and C. Turk, *Eur. Phys. J.* **A31**, 373 (2007), arXiv:hep-ph/0606286 [hep-ph].
 - [16] M. Boglione, J. O. G. Hernandez, S. Melis, and A. Prokudin, *JHEP* **02**, 095 (2015), arXiv:1412.1383 [hep-ph].
 - [17] J. Collins, L. Gamberg, A. Prokudin, T. C. Rogers, N. Sato, and B. Wang (2017) arXiv:1702.00387 [hep-ph].
 - [18] R. D. Field, *Front. Phys.* **77**, 1 (1989).
 - [19] R. K. Ellis, W. J. Stirling, and B. R. Webber, *QCD and Collider Physics* (Cambridge University Press, Cambridge, 1996).
 - [20] P. Nadolsky, D. R. Stump, and C. P. Yuan, *Phys. Rev.* **D61**, 014003 (1999), arXiv:hep-ph/9906280 [hep-ph].
 - [21] A. Aktas *et al.* (H1), *Eur. Phys. J.* **C36**, 441 (2004), arXiv:hep-ex/0404009 [hep-ex].
 - [22] A. Daleo, D. de Florian, and R. Sassot, *Phys. Rev.* **D71**, 034013 (2005), arXiv:hep-ph/0411212 [hep-ph].
 - [23] B. A. Kniehl, G. Kramer, and M. Maniatis, *Nucl. Phys.* **B711**, 345 (2005), [Erratum: Nucl. Phys. B720, 231(2005)], arXiv:hep-ph/0411300 [hep-ph].
 - [24] M. Aghasyan *et al.* (COMPASS), *Phys. Rev.* **D97**, 032006 (2018), arXiv:1709.07374 [hep-ex].

- [25] A. Accardi, L. T. Brady, W. Melnitchouk, J. F. Owens, and N. Sato, *Phys. Rev.* **D93**, 114017 (2016), [arXiv:1602.03154 \[hep-ph\]](#).
- [26] D. de Florian, R. Sassot, and M. Stratmann, *Phys. Rev.* **D76**, 074033 (2007), [arXiv:0707.1506 \[hep-ph\]](#).
- [27] M. Derrick *et al.* (ZEUS), *Z. Phys.* **C70**, 1 (1996), [arXiv:hep-ex/9511010 \[hep-ex\]](#).
- [28] Y.-Q. Ma, J.-W. Qiu, G. Sterman, and H. Zhang, in *Proceedings, 7th International Workshop on Charm Physics, CHARM 2015: Detroit, USA, May 18-22, 2015* (2015) [arXiv:1509.05907 \[hep-ph\]](#).
- [29] M. Anselmino, M. Boglione, J. Gonzalez H., S. Melis, and A. Prokudin, *JHEP* **1404**, 005 (2014), [arXiv:1312.6261 \[hep-ph\]](#).
- [30] A. Signori, A. Bacchetta, M. Radici, and G. Schnell, *JHEP* **1311**, 194 (2013), [arXiv:1309.3507 \[hep-ph\]](#).
- [31] Z.-B. Kang, Y.-Q. Ma, J.-W. Qiu, and G. Sterman, *Phys. Rev.* **D91**, 014030 (2015), [arXiv:1411.2456 \[hep-ph\]](#).
- [32] D. de Florian, M. Pfeuffer, A. Schäfer, and W. Vogelsang, *Phys. Rev.* **D88**, 014024 (2013), [arXiv:1305.6468 \[hep-ph\]](#).
- [33] D. Westmark and J. F. Owens, *Phys. Rev.* **D95**, 056024 (2017), [arXiv:1701.06716 \[hep-ph\]](#).
- [34] J. C. Collins, T. C. Rogers, and A. M. Staśto, *Phys. Rev.* **D77**, 085009 (2008), 0708.2833.
- [35] E. L. Berger, L. E. Gordon, and M. Klasen, *Phys. Rev.* **D58**, 074012 (1998), [arXiv:hep-ph/9803387 \[hep-ph\]](#).
- [36] F. Halzen and D. M. Scott, *Phys. Rev.* **D18**, 3378 (1978).