

SUBSCRIBERS GALLORE :

EXPLORING WORLDS TOP YOUTUBE CHANNELS

[Analysis with Tableau]

Project submitted to Bharathiyar university for naan mudhalvan scheme For the award of the degree of

B.sc. PHYSICS

Submitted by

III B.Sc.Physics Students

Divya.T (team leader)

Elaya bhathi.C

Chandrasekaran.A

Gowtham.M

Under the Guidance of

Dr.R sathyalakshmi, (assistant profesor)



DEPARTMENT OF PHYSICS
CHIKKAIAH NAICKER COLLEGE
(Affiliated to Bharathiyar University)
ERODE-638004

1.INTRODUCTION:

Overview:

A subscriber to a channel on the video-sharing YouTube is a user who has chosen to receive the channel's content by clicking on that channel's "Subscribe" button, and each user's subscription feed consists of videos published by channels to which the user is subscribed. The ability to subscribe to users was introduced in October 2005. YouTube began publishing a list of its most- subscribed channels in April 2006. An early archive of the list dates to May 2006.

8The following table lists the 50 most-subscribed YouTube channels, as well as the primary language and content category of each channel. The channels are ordered by number of subscribers; those whose displayed subscriber counts are identical are listed so that the channel whose current growth rate indicates that its displayed subscriber count will exceed that of the other channel is listed first. Automatically generated channels that lack their own videos (such as Music and News) and

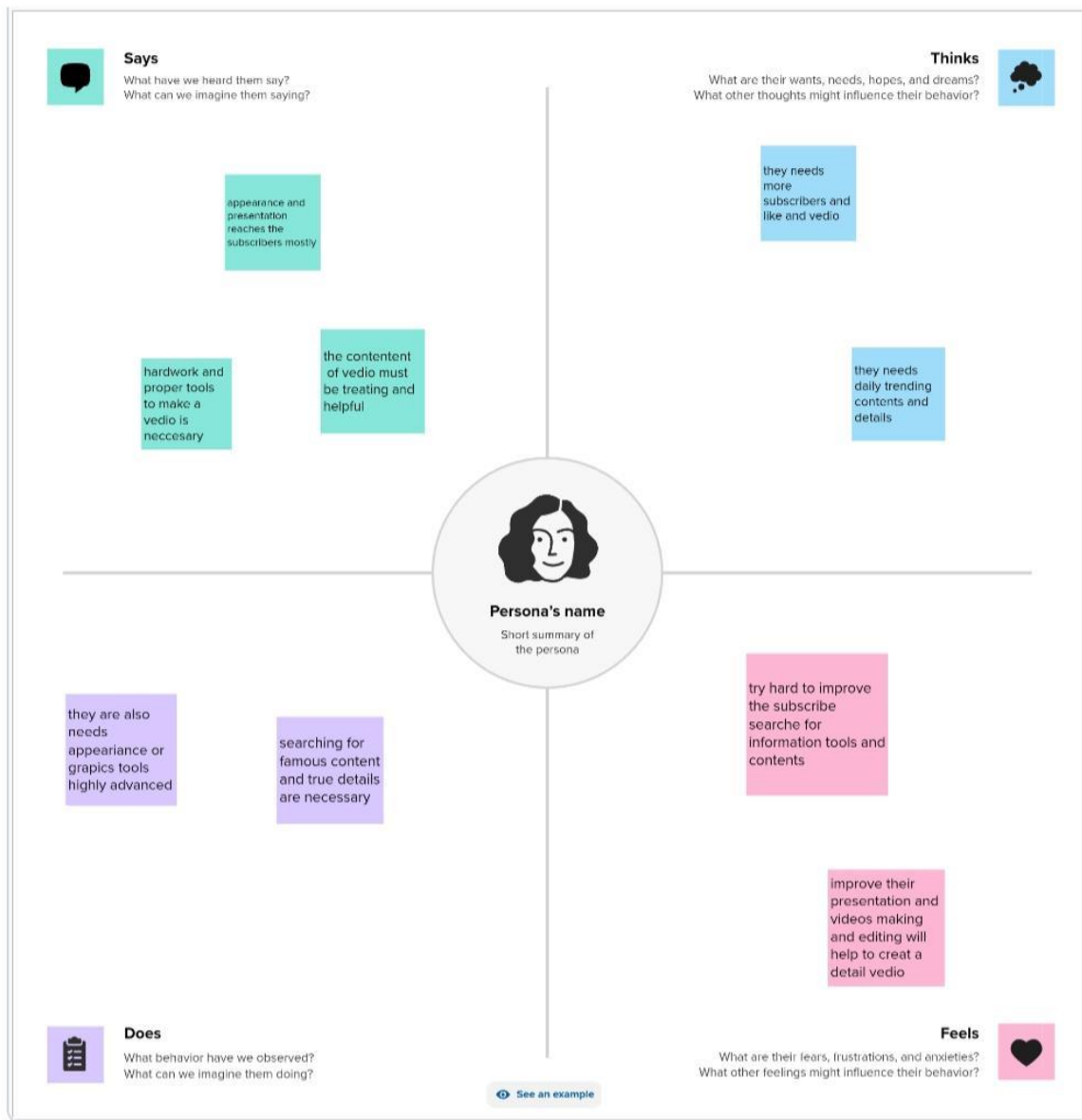
channels that have been made effectively obsolete as a result of the transferal of their content (such as Justin Bieber VEVO and Taylor Swift VEVO) are excluded. As of February 2023, 21 of the 50 channels listed primarily produce content in English while 16 primarily produce content in Hindi. All 50 of the channels have surpassed 40 million subscribers, 39 of them have surpassed 50 million subscribers, 23 of them have surpassed 60 million subscribers, 16 of them have surpassed 70 million subscribers, 12 of them have surpassed 80 million subscribers, 10 of them have surpassed 90 million and 7 of them have surpassed 100 million subscribers. Only 1 channel (T-Series) has surpassed 200 million subscribers.

PURPOSE:

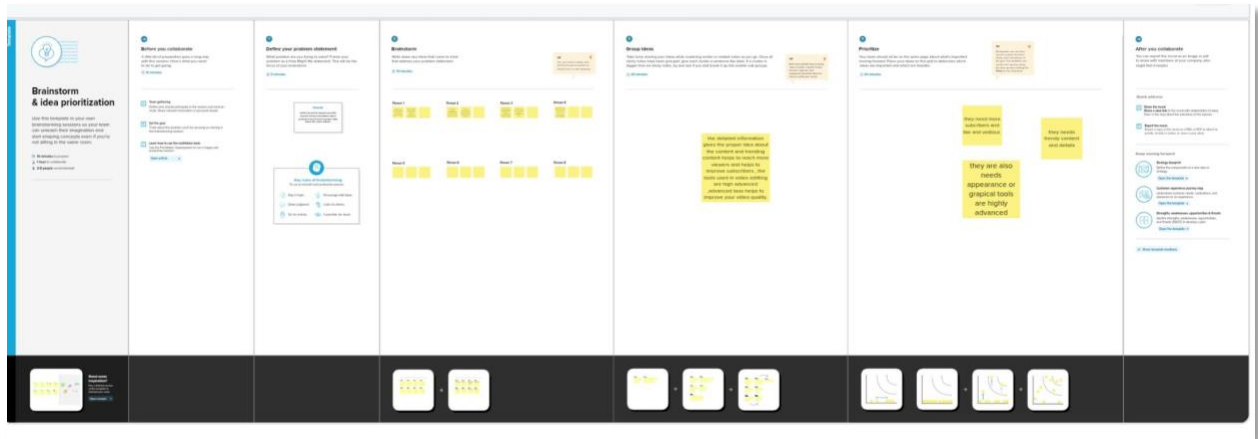
This analysis helps us to see insights and meaningful data that we might not otherwise detected from the you tube galore .

2.PROBLEM DEFINITION & DESIGN THINKING :

1.EMPATHY MAP:



IDEATHON & BRAINSTORMING MAP :



DATA SET :

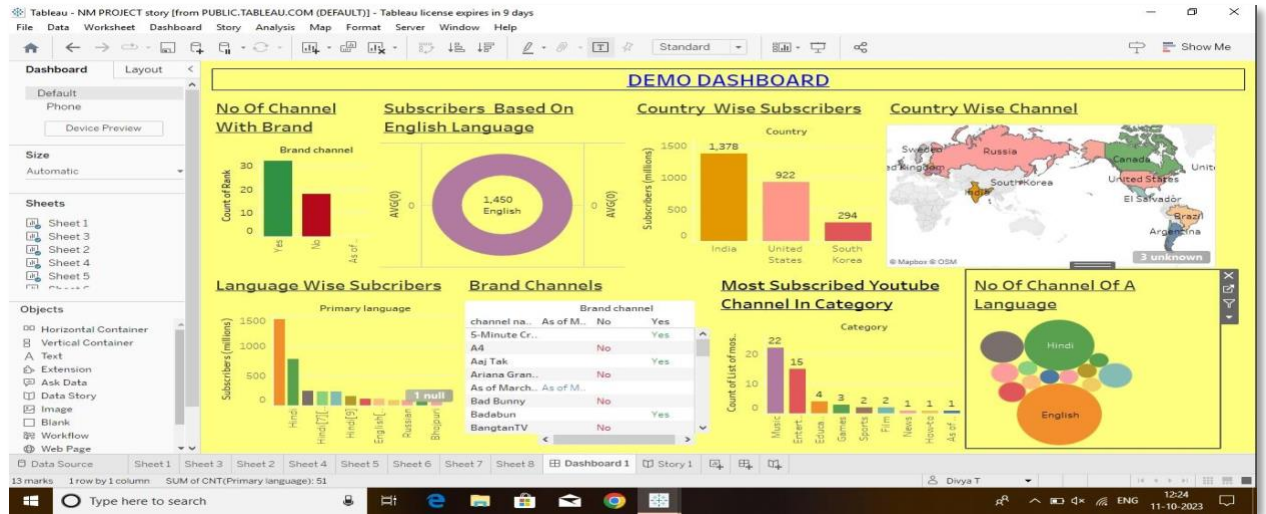
[download link](#) (click to download)

TABLEAU PUBLIC PROFILE LINK:

[click here](#)

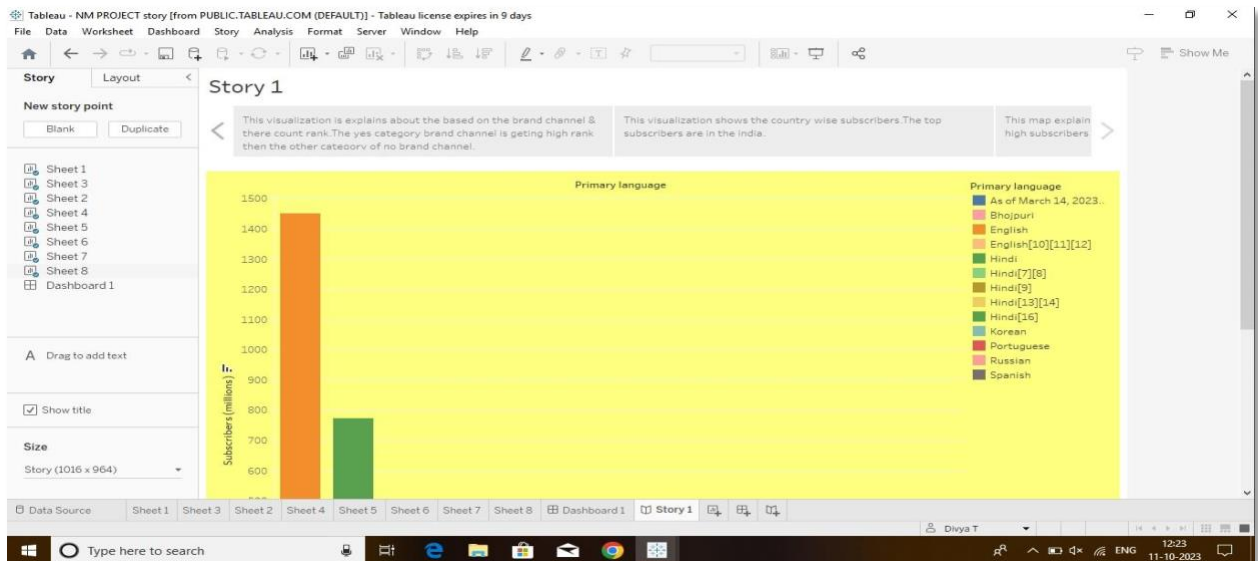
DASHBOARD :

[tableau public dashboard link\(click \)](#)



STORY:

story link 



ADVANTAGES :

The exploration of YouTube galore in tableau analysis was very clearly analysed
Country wise channels and brand channels are easily analysed by using features' of tableau
The main advantage of the title is it helps us to find the method of analysing data.

DISADVANTAGES :

Drawbacks of interactive data visualizations

Interactive data visualizations come with some drawbacks, such as requiring more time, effort, and skills to design, develop, and maintain than static charts, and potentially increasing the complexity and cost of the data analysis process.

Tableau Prep Limitations

Scalability: Tableau Prep may not be the best choice for large-scale data integration projects, as it is designed primarily for small to medium-sized data preparation tasks. **Limited output options:** Tableau Prep does not natively support exporting data directly to all data sources.

CONCLUSION :

Making a visualisation through tableau with data set is helps us to understand problem and find solutions of our query's.

Subscriber's galore : exploring worlds top you tube channels was successfully visualized and analysed