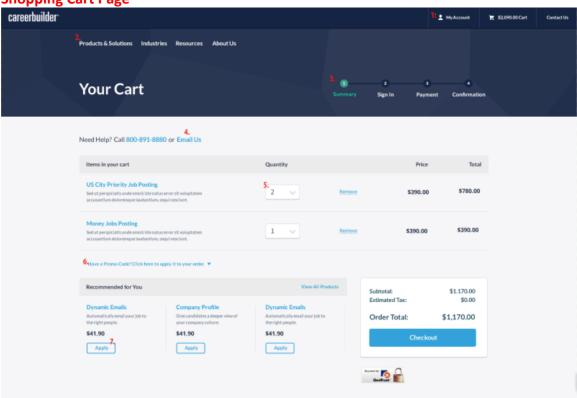
ORDER OF PRIORITY (1 being the first, prioritized page):

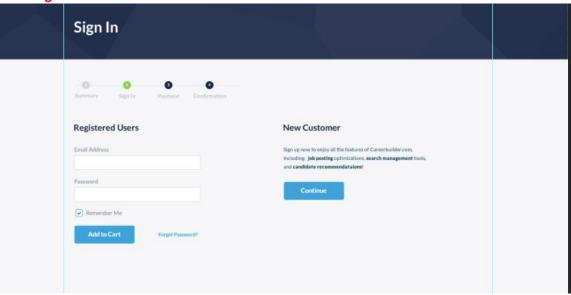
- 1. Shopping Cart
- 2. Cart Login
- 3. Process Payment
- 4. Order Confirmation
- 5. Product Page
- 6. Solutions Page
- 7. Homepage
- 8. Reading Page

Shopping Cart Page



- 1. Dropdown menu appears, CSS easing
- 2. Dropdown menu appears, no animation
- 3. Clickable states to go to a page but only up to the stage they are at for the furthest point
- 4. Email Us popup modal, CSS easing, greyed background, ability to click anywhere outside of the modal to return to current page, X closes modal
- 5. Dropdown
- 6. Text field and button will appear with slide-down affect
- 7. Apply button will add a row with the product information to the shopping cart. Slides in?**

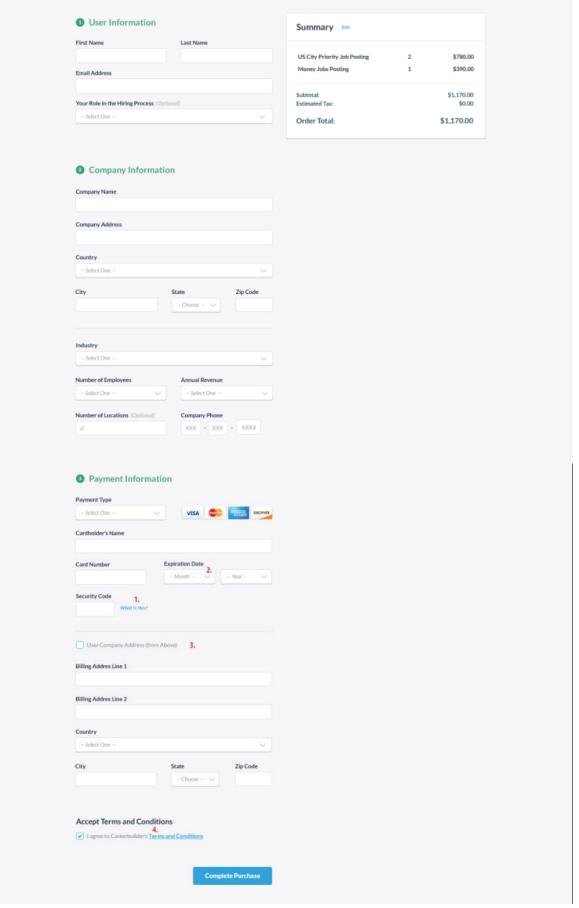
Cart Login



No specific actions on the cart login page – the navigation bar and header should be the same as other pages.

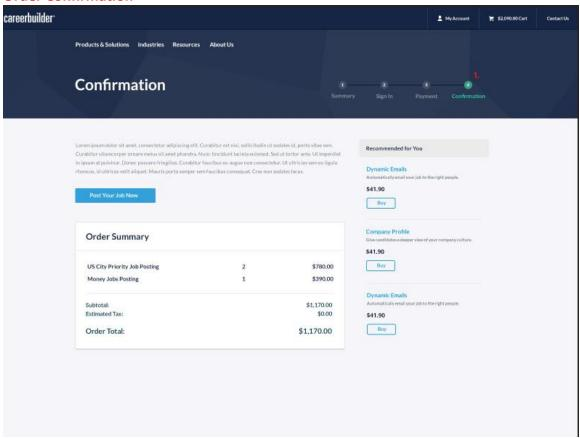
The breadcrumb will allow to go back but not to payment or confirmation page.

Payment Page



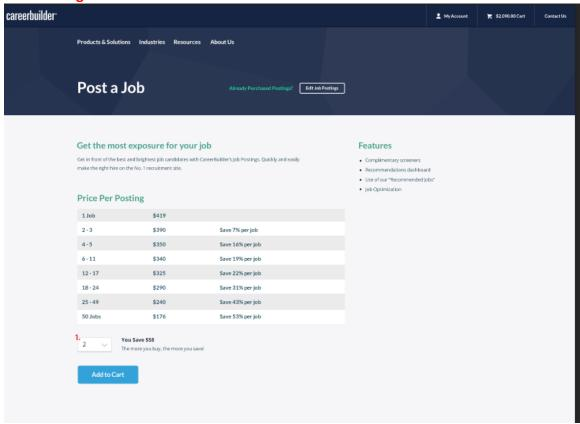
1. What's This link – small popup – connected to text and – next to text.

Order Confirmation



Breadcrumb – no actions, no links. Locked to not allow to go back to other pages when at confirmation page. We don't want it to reorder by mistake.

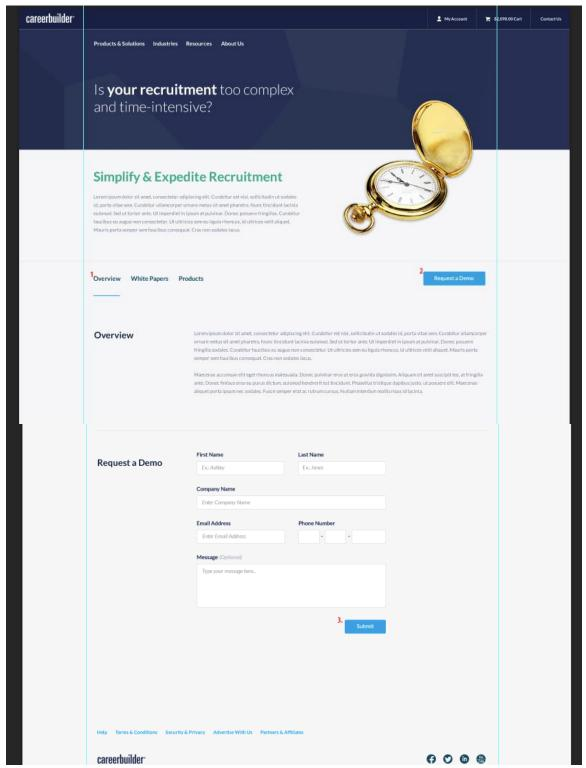
Product Page



1. Dropdown

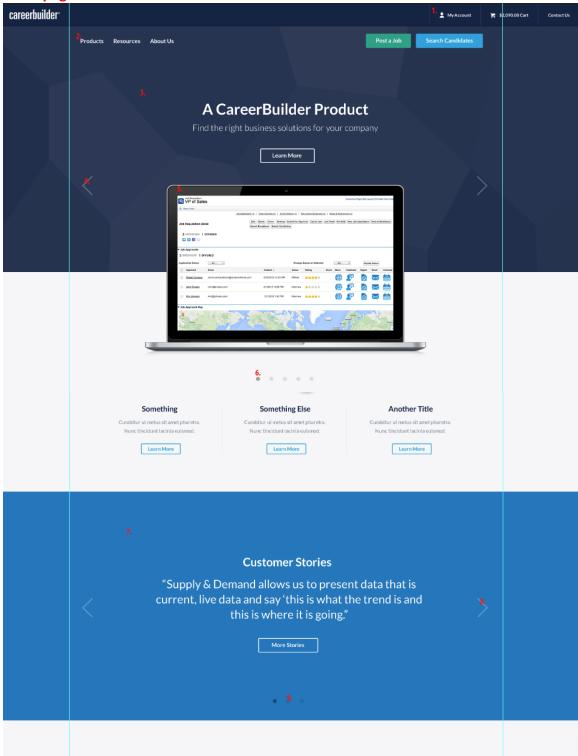
Solution Page

Example of interactions: http://gb084t.axshare.com/broadbean.html



- 1. Subnavigation bar Sliding down to anchored session
- 2. Request demo will be a button that will slide down to the form
- 3. Form will be an embedded iframe the thank you page for the form will appear on submission. Error messages will be at the top correct all fields in red

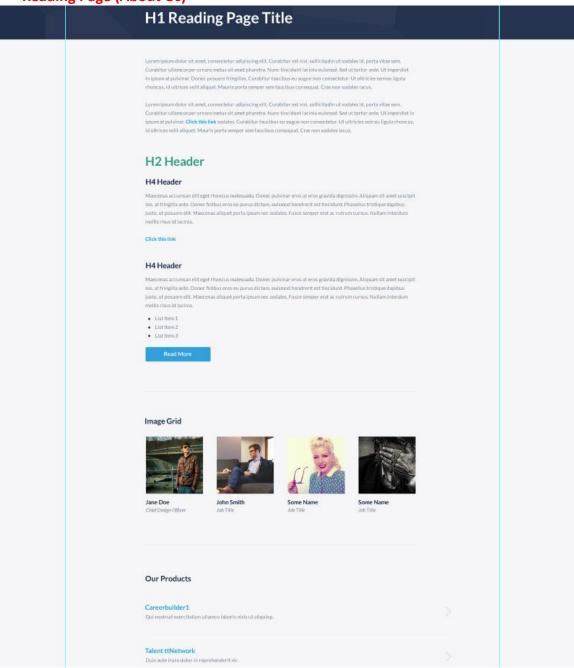
Homepage



- 1. Dropdown menu when clicked appears CSS easing. Hover over state: CSS easing
- 2. Dropdown menu when clicked appears CSS easing. Hover over state: CSS easing
- 3. Carousel copy automatically sliding, 5 seconds on each slide; button is the only area that is clickable and will redirect to a new page; at last slide will use beginning slide and with same sliding effect no changes in effect.
- 4. Carousel arrow same sliding effect for forced changed.
- 5. Laptop Carousel Image automatically sliding, 5 seconds on each slide, sliding in tandem with the Carousel Copy (3).

- 6. Clickable dots that move with the content on 3 and 5 with the same effects.
- 7. Same = (#3) automatically sliding, 5 seconds on each slide; button is the only area that is clickable and will redirect to a new page; at last slide will use beginning slide and with same sliding effect no changes in effect.
- 8. Carousel arrow same sliding effect for forced changed.
- 9. Clickable dots that move with the content on 3 and 5 with the same effects.

Reading Page (About Us)



No interactive items on this page – all are buttons/links