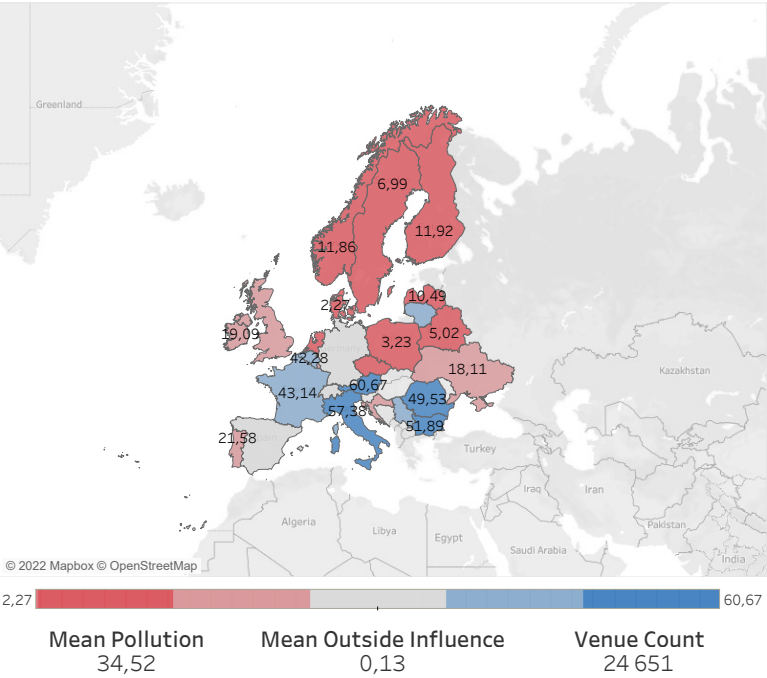


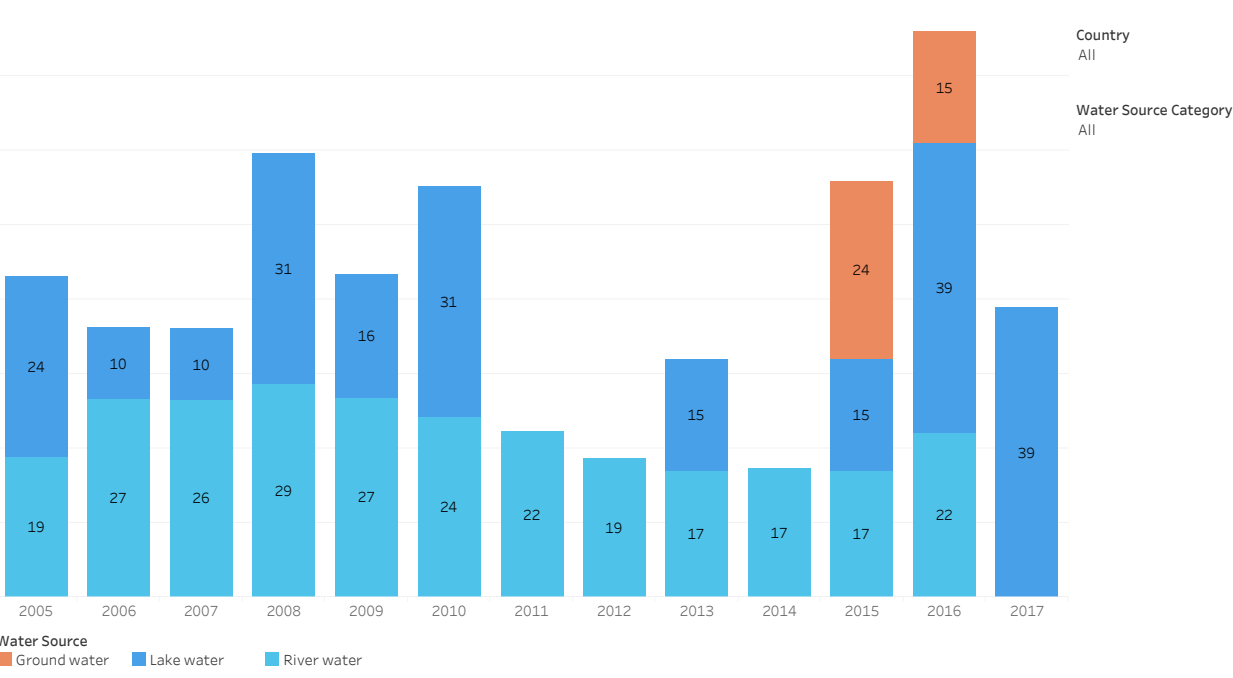
Water conditions

Mean Pollution Across Countries

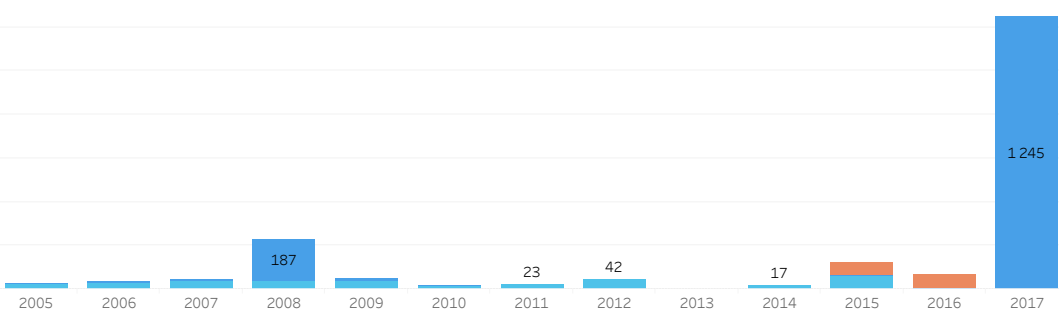


Country	parameter..	WaterBody_label	observedPropertyD..	Avg. resultMe..	resultUom
Austria	River water	ANTIESEN_OUL_1	Total phosphorus	0,232455	mg{P}/L
		BREGENZERACH	Oxygen saturation	106	%
			Total organic carbon..	1,214	mg{C}/L
			Total phosphorus	0,029	mg{P}/L
	DONAU_01, UNTERHALB DEVIN, EP GRO?		Acid neutralising ca..	3,25375	mmol/L
			Ammonium	0,03601248	mg{NH4}/L
			CODCr	7,05277	mg{O2}/L
			CODMn	2,805705	mg{O2}/L
			Nitrate	9,75232684	mg{NO3}/L
			Nitrite	0,049678063	mg{NO2}/L
			Oxygen saturation	97,0479	%
			Total phosphorus	0,050569433	mg{P}/L
	DONAU_09 KW		Oxygen saturation	107,421	%
			Total organic carbon..	2,44444	mg{C}/L
	ABWINDEN_ASTEN ..		Total phosphorus	0,0573	mg{P}/L
			Total organic carbon..	1,19625	mg{C}/L
	DRAU (VON 411,2 BI..		Total phosphorus	0,0186348	mg{P}/L
			Oxygen saturation	100,333	%
	DRAU (VON 498,5 BIS				

Protected Water Source

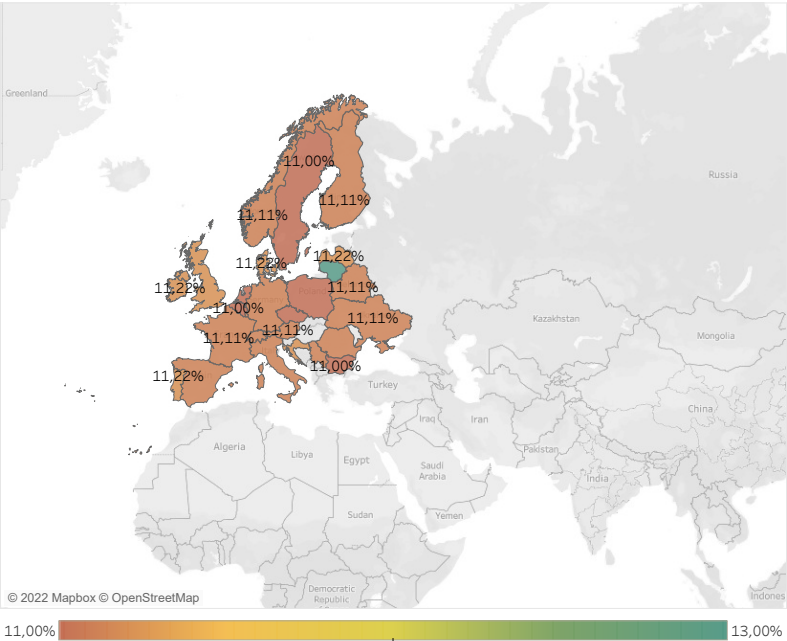


Mean Pollution



Disposal situation/ Additional information

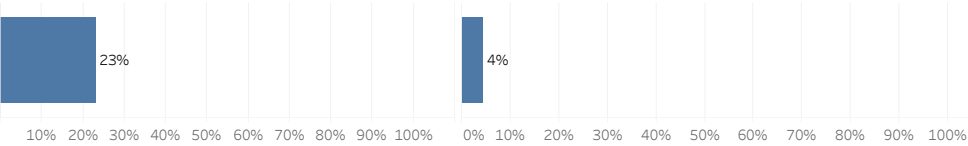
Waste map



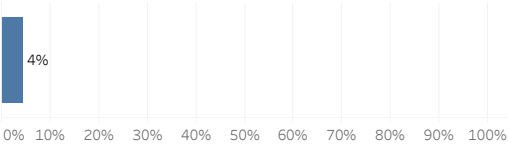
Country Table

Country	Population Density	literacy Rate	Migration
Austria	82 917	0,00	74 021
Belarus	2 102	11,08	14 471
Belgium	886 465	0,00	62 334
Bulgaria	186 950	10,93	-6 059
Croatia	12 491	11,01	-9 812
Czech Republic	593 442	11,09	21 257
Denmark	101 827	0,00	22 855
Finland	57 985	0,00	18 927
France	10 633 814	0,00	75 808

Total Recycling Percentage



Combustible Renewables



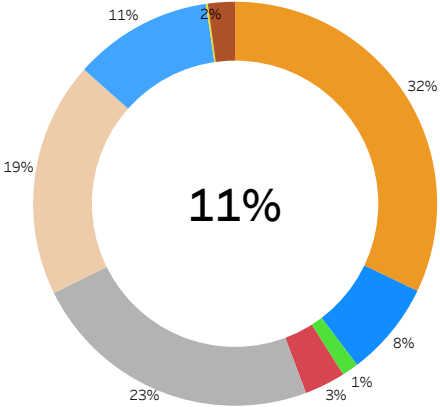
Year
Multiple values

Country
All

Water Source
All

Waste type
All

Waste Circle



Waste type

- Food Waste
- Glass Waste
- Green Waste
- Metal Waste
- Other Waste
- Paper Cardboard W..
- Plastic Waste
- Rubber Leather Wa..
- Wood Waste

Waste Bars

