

Beyond assertion: setup and teardown

UNIT TESTING FOR DATA SCIENCE IN PYTHON



Dibya Chakravorty
Test Automation Engineer

The preprocessing function

```
def preprocess(raw_data_file_path,  
               clean_data_file_path  
               ):  
  
    ...
```

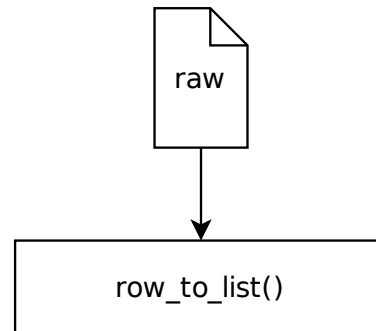


```
1,801      201,411  
1,767565,112  
2,002      333,209  
1990       782,911  
1,285      389129
```

The preprocessing function

```
def preprocess(raw_data_file_path,  
               clean_data_file_path  
               ):  
    ...
```

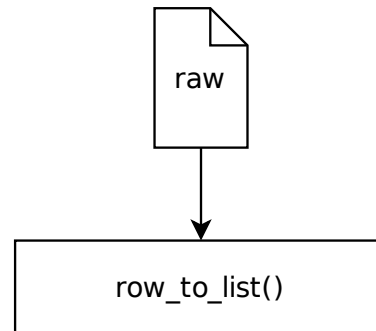
```
1,801      201,411  
1,767565,112      # dirty row, no tab  
2,002      333,209  
1990       782,911  
1,285      389129
```



The preprocessing function

```
def preprocess(raw_data_file_path,  
               clean_data_file_path  
               ):  
  
    ...
```

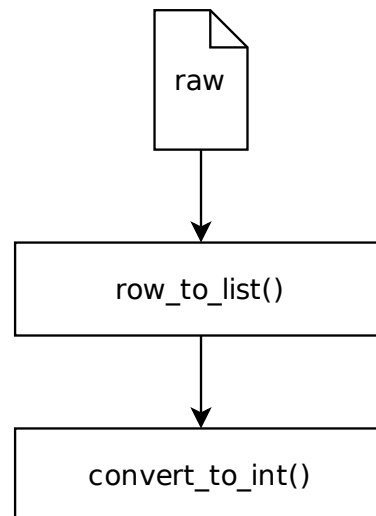
1,801	201,411
2,002	333,209
1990	782,911
1,285	389129



The preprocessing function

```
def preprocess(raw_data_file_path,  
               clean_data_file_path  
               ):  
    ...
```

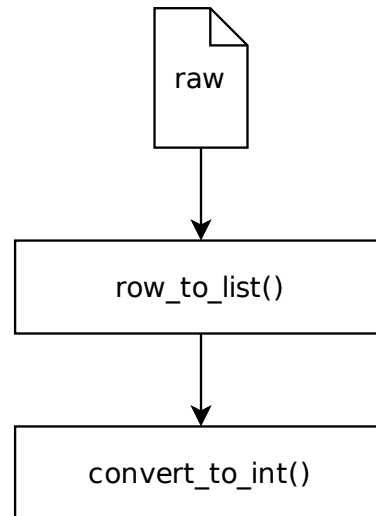
```
1,801      201,411  
2,002      333,209  
1990       782,911      # dirty row, no comma  
1,285      389129       # dirty row, no comma
```



The preprocessing function

```
def preprocess(raw_data_file_path,  
               clean_data_file_path  
               ):  
  
    ...
```

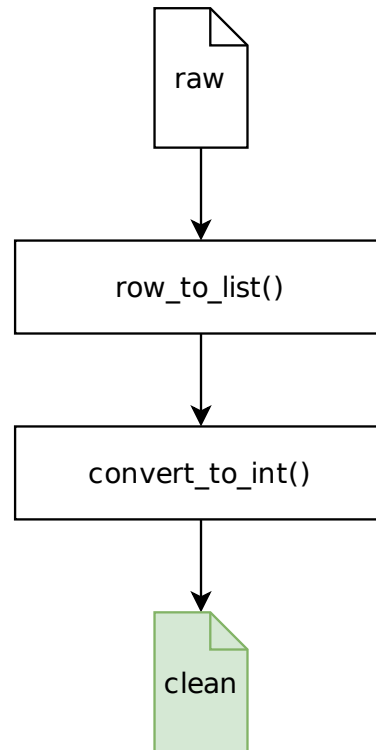
1,801	201,411
2,002	333,209



The preprocessing function

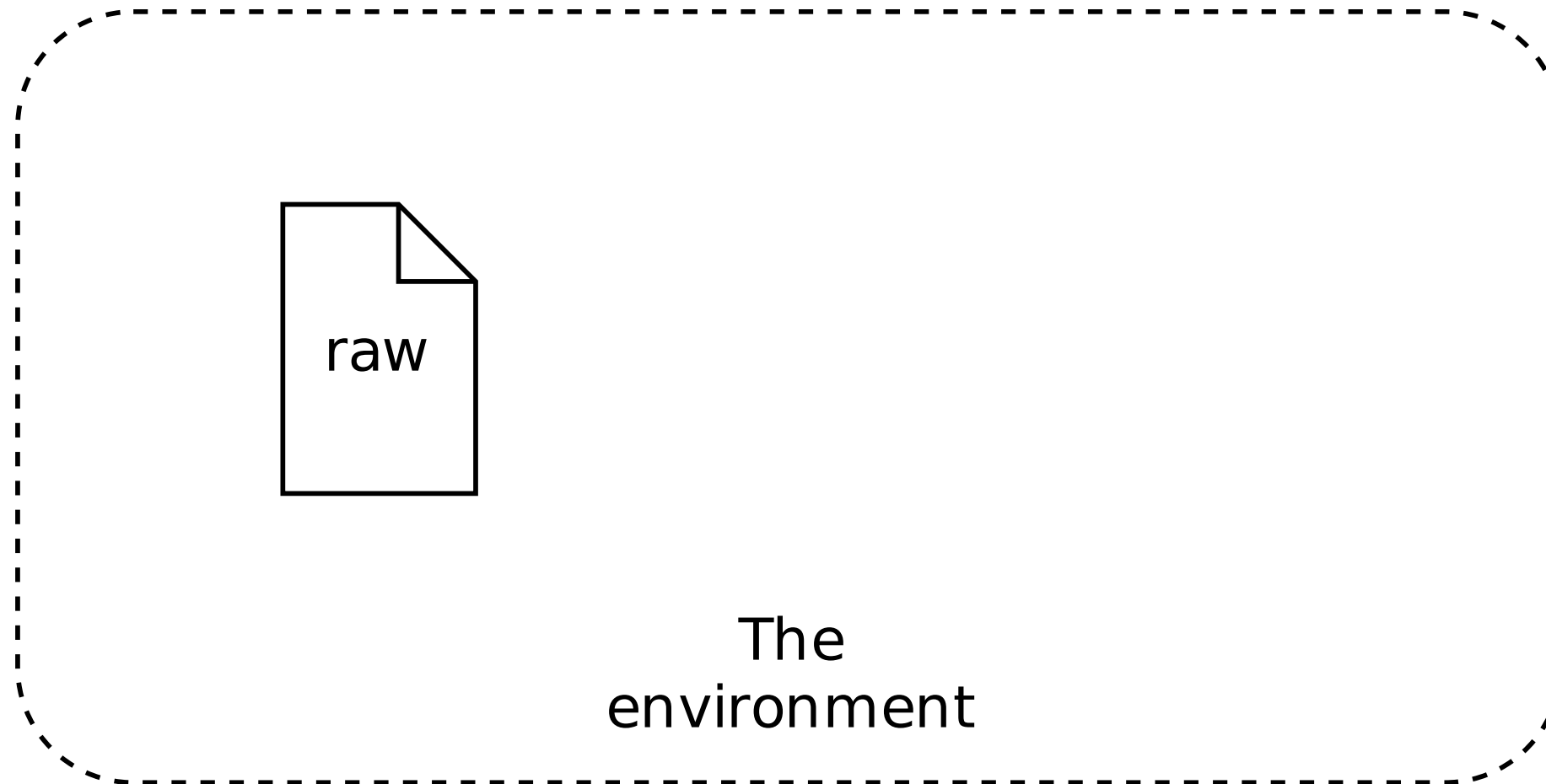
```
def preprocess(raw_data_file_path,  
               clean_data_file_path  
               ):  
  
    ...
```

1801	201411
2002	333209



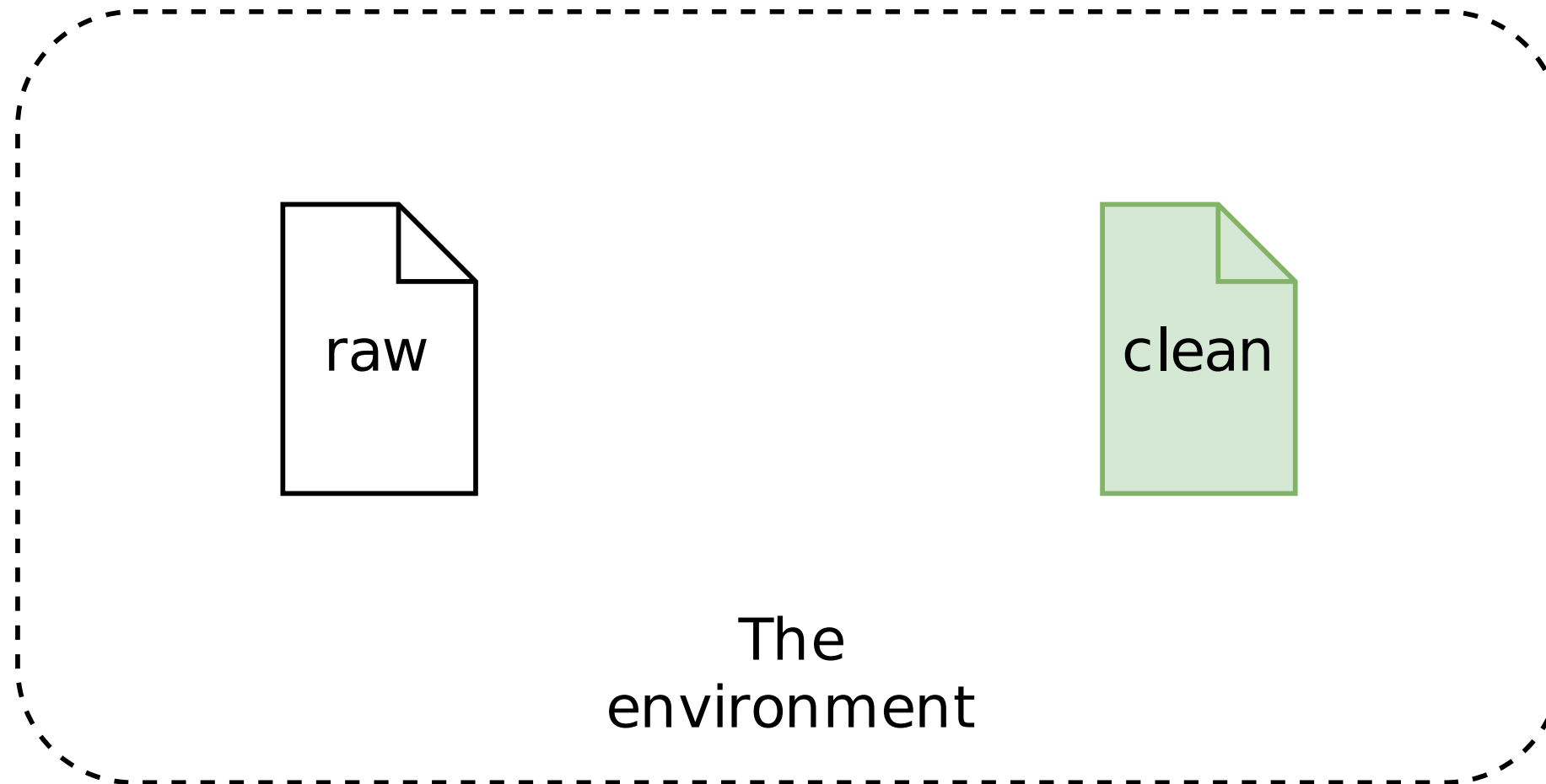
Environment preconditions

- `preprocess()` needs a raw data file in the environment to run.



Environment modification

- `preprocess()` modifies the environment by creating a clean data file.



Testing the preprocessing function

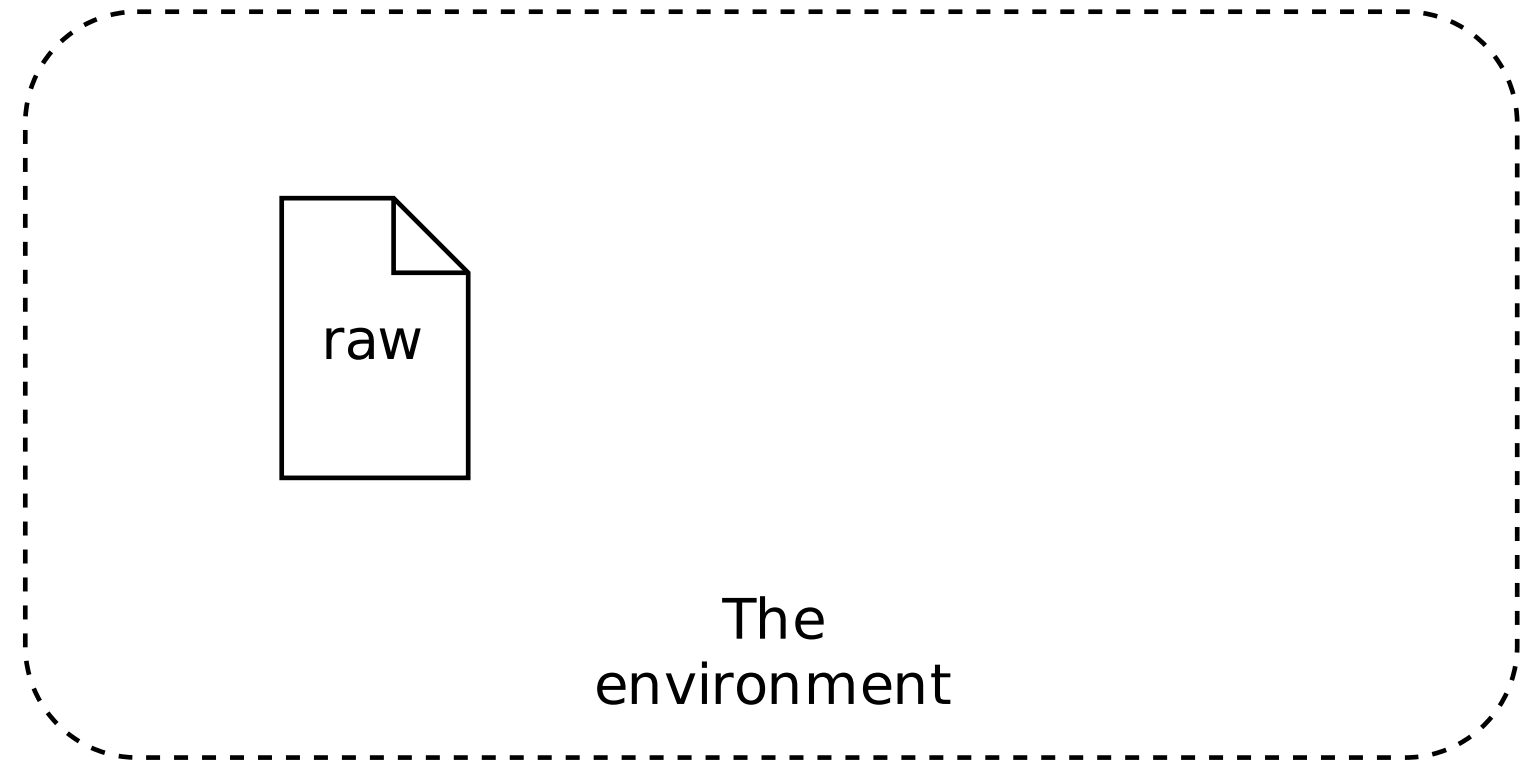
```
def test_on_raw_data():
```

The
environment

Step 1: Setup

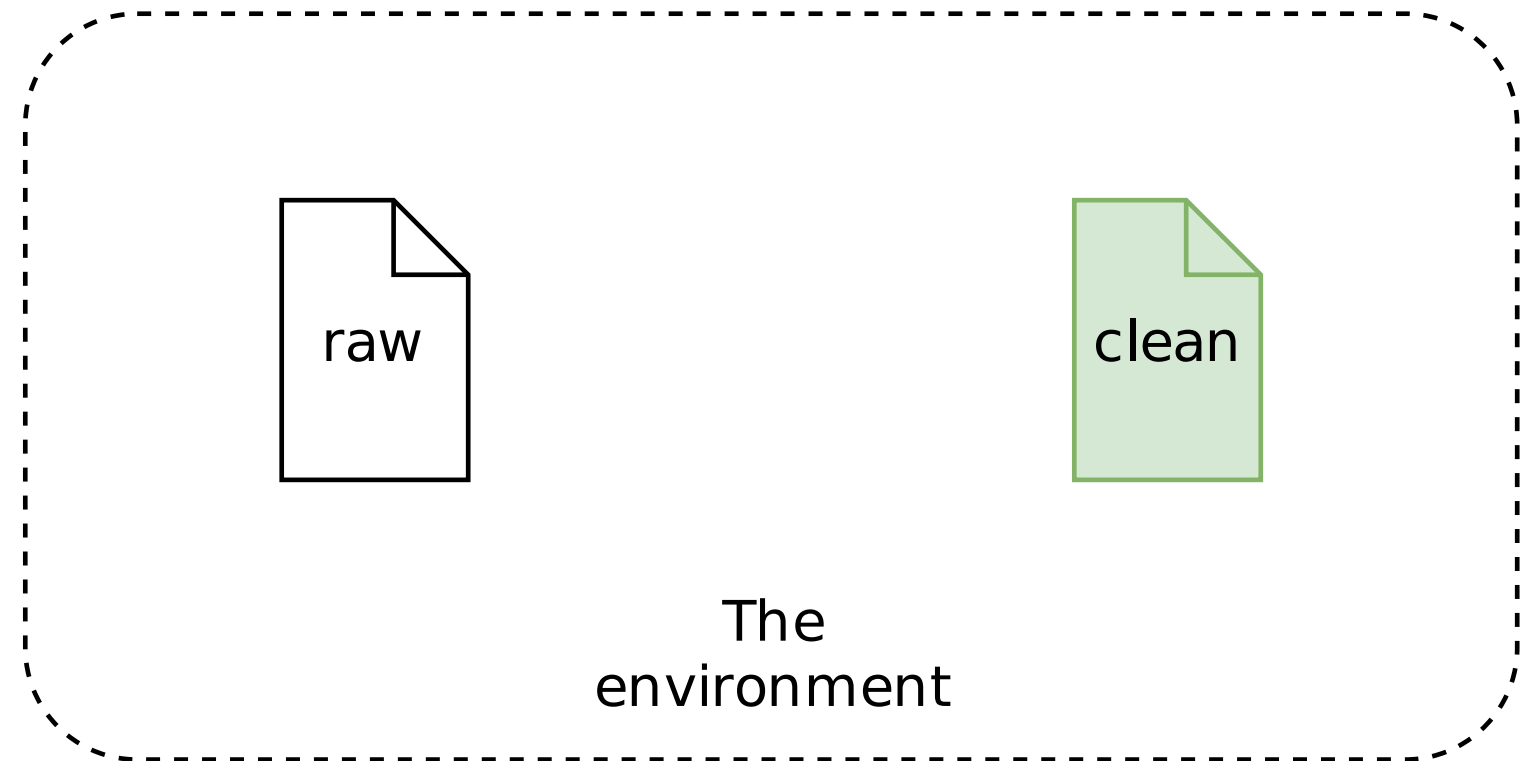
```
def test_on_raw_data():  
    # Setup: create the raw data file
```

- Setup brings the environment to a state where testing can begin.



Step 2: Assert

```
def test_on_raw_data():  
    # Setup: create the raw data file  
    preprocess(raw_data_file_path,  
               clean_data_file_path  
               )  
  
    with open(clean_data_file_path) as f:  
        lines = f.readlines()  
  
    first_line = lines[0]  
    assert first_line == "1801\t201411\n"  
    second_line = lines[1]  
    assert second_line == "2002\t333209\n"
```



Step 3: Teardown

```
def test_on_raw_data():  
    # Setup: create the raw data file  
    preprocess(raw_data_file_path,  
               clean_data_file_path  
               )  
  
    with open(clean_data_file_path) as f:  
        lines = f.readlines()  
  
    first_line = lines[0]  
    assert first_line == "1801\t201411\n"  
    second_line = lines[1]  
    assert second_line == "2002\t333209\n"  
    # Teardown: remove raw and clean data file
```



- Teardown brings environment to initial state.

The new workflow

Old workflow

- assert

New workflow

- setup → assert → teardown

Fixture

```
import pytest

@pytest.fixture
def my_fixture():
    # Do setup here
    return data
```

```
def test_something(my_fixture):
    ...
    data = my_fixture
    ...
```

Fixture

```
import pytest

@pytest.fixture
def my_fixture():
    # Do setup here

    yield data    # Use yield instead of return

    # Do teardown here
```

```
def test_something(my_fixture):
    ...
    data = my_fixture
    ...
```


Test

```
import os
import pytest

def test_on_raw_data():
```

Fixture

```
@pytest.fixture
def raw_and_clean_data_file():
    raw_data_file_path = "raw.txt"
    clean_data_file_path = "clean.txt"
    with open(raw_data_file_path, "w") as f:
        f.write("1,801\t201,411\n"
                "1,767565,112\n"
                "2,002\t333,209\n"
                "1990\t782,911\n"
                "1,285\t389129\n"
                )
    yield raw_data_file_path, clean_data_file_path
    os.remove(raw_data_file_path)
    os.remove(clean_data_file_path)
```

Test

```
import os
import pytest

def test_on_raw_data(raw_and_clean_data_file):
    raw_path, clean_path = raw_and_clean_data_file
    preprocess(raw_path, clean_path)
    with open(clean_data_file_path) as f:
        lines = f.readlines()
    first_line = lines[0]
    assert first_line == "1801\t201411\n"
    second_line = lines[1]
    assert second_line == "2002\t333209\n"
```

The built-in tmpdir fixture

- **Setup:** create a temporary directory.
- **Teardown:** delete the temporary directory along with contents.

tmpdir and fixture chaining

- setup of `tmpdir()` → Setup of `raw_and_clean_data_file()` → test → teardown of `raw_and_clean_data_file()` → teardown of `tmpdir()` .

```
@pytest.fixture
def raw_and_clean_data_file(tmpdir):
    raw_data_file_path = tmpdir.join("raw.txt")
    clean_data_file_path = tmpdir.join("clean.txt")
    with open(raw_data_file_path, "w") as f:
        f.write("1,801\t201,411\n"
                "1,767565,112\n"
                "2,002\t333,209\n"
                "1990\t782,911\n"
                "1,285\t389129\n"
                )
    yield raw_data_file_path, clean_data_file_path
# No teardown code necessary
```

Let's practice setup and teardown using fixtures!

UNIT TESTING FOR DATA SCIENCE IN PYTHON

Mocking

UNIT TESTING FOR DATA SCIENCE IN PYTHON

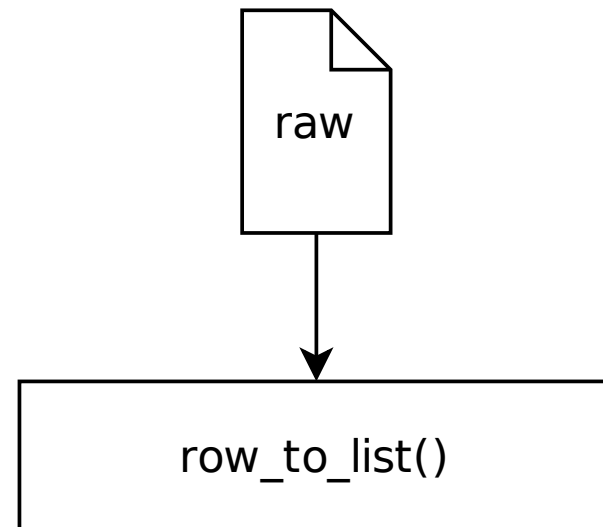


Dibya Chakravorty
Test Automation Engineer

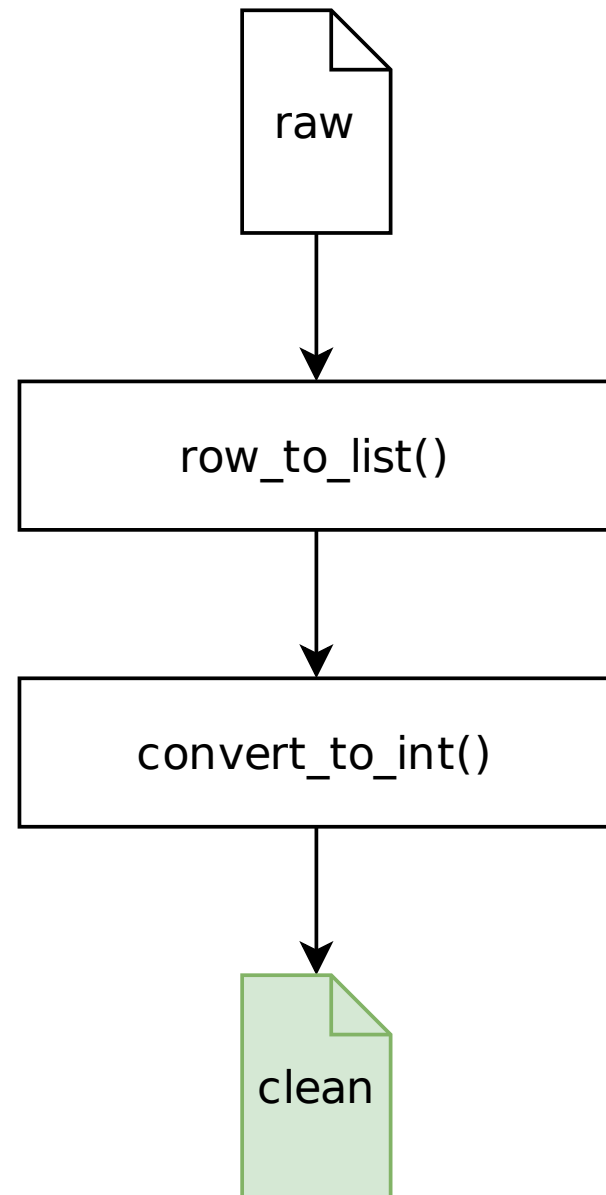
The preprocessing function



The preprocessing function



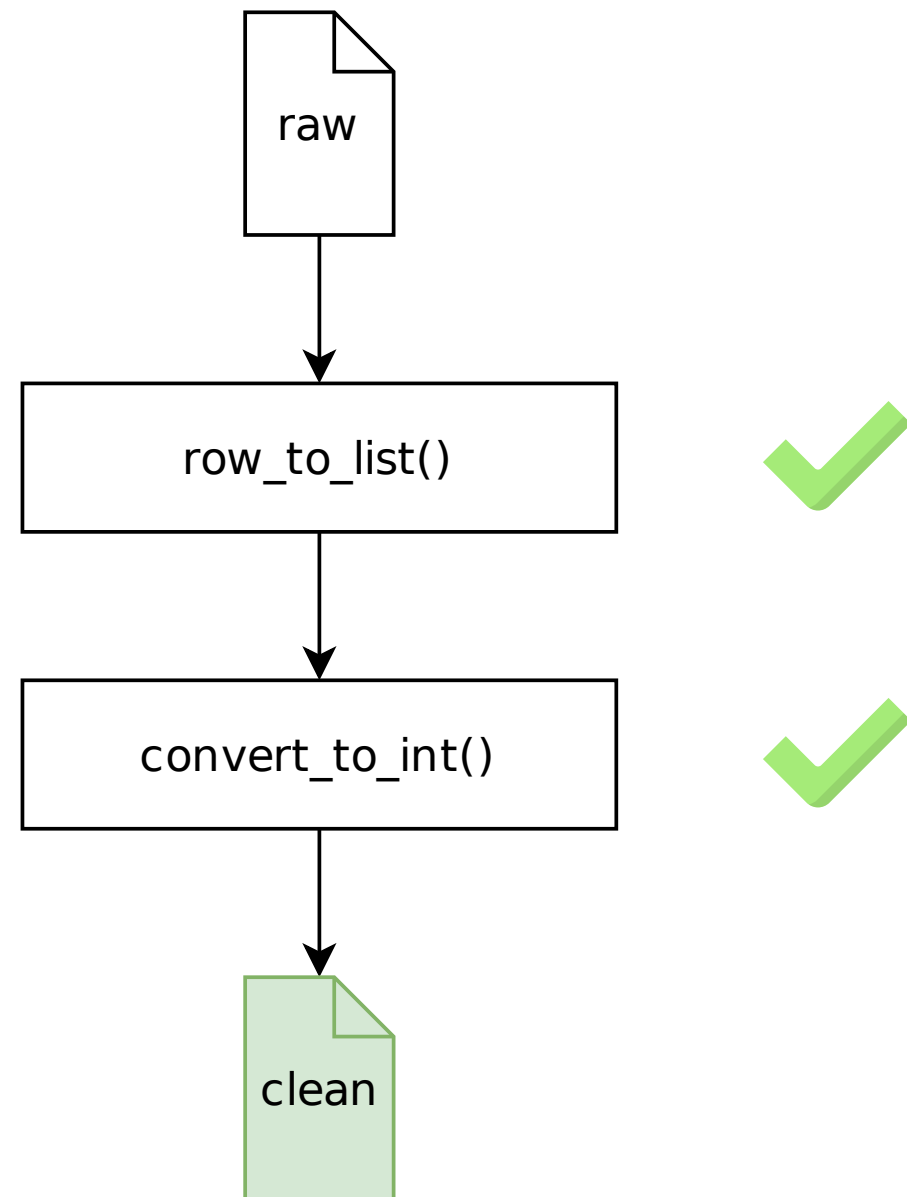
The preprocessing function



```
pytest -k "TestPreprocess"
```

```
===== test session starts =====  
...  
collected 21 items / 20 deselected / 1 selected  
  
data/test_preprocessing_helpers.py .           [100%]  
  
===== 1 passed, 20 deselected in 0.61 seconds =====
```

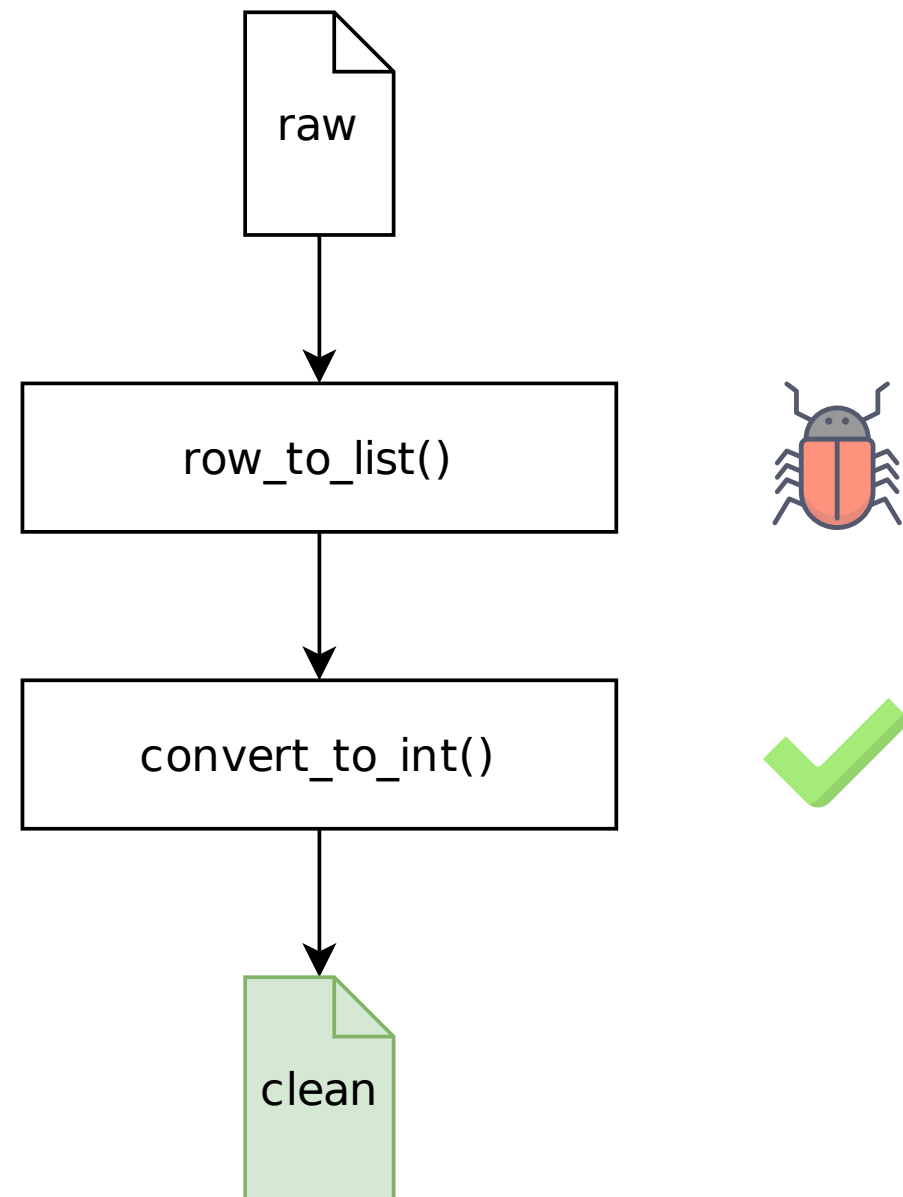
Test result depend on dependencies



```
pytest -k "TestPreprocess"
```

```
===== test session starts =====  
...  
collected 21 items / 20 deselected / 1 selected  
  
data/test_preprocessing_helpers.py .           [100%]  
  
===== 1 passed, 20 deselected in 0.61 seconds =====
```

Test result depend on dependencies



```
pytest -k "TestPreprocess"
```

```
===== test session starts =====
...
collected 21 items / 20 deselected / 1 selected

data/test_preprocessing_helpers.py F          [100%]

===== FAILURES =====
----- TestPreprocess.test_on_raw_data -----

    def test_on_raw_data(self, raw_and_clean_data_file):
        raw_path, clean_path = raw_and_clean_data_file
        preprocess(raw_path, clean_path)
        with open(clean_path, "r") as f:
            lines = f.readlines()
>         first_line = lines[0]
E         IndexError: list index out of range

data/test_preprocessing_helpers.py:121: IndexError
1 failed, 20 deselected in 0.60 seconds
```

Test result depends on dependencies

Test result should indicate bugs in

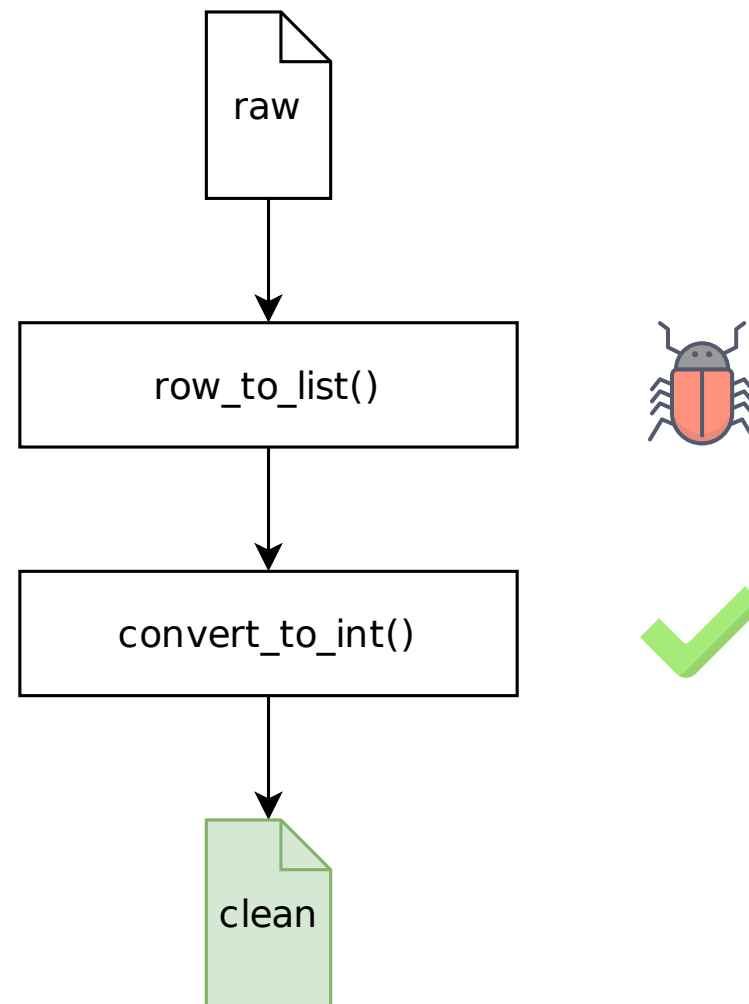
- function under test i.e. `preprocess()` .
- not dependencies e.g. `row_to_list()` or `convert_to_int()` .

Mocking: testing functions independently of dependencies

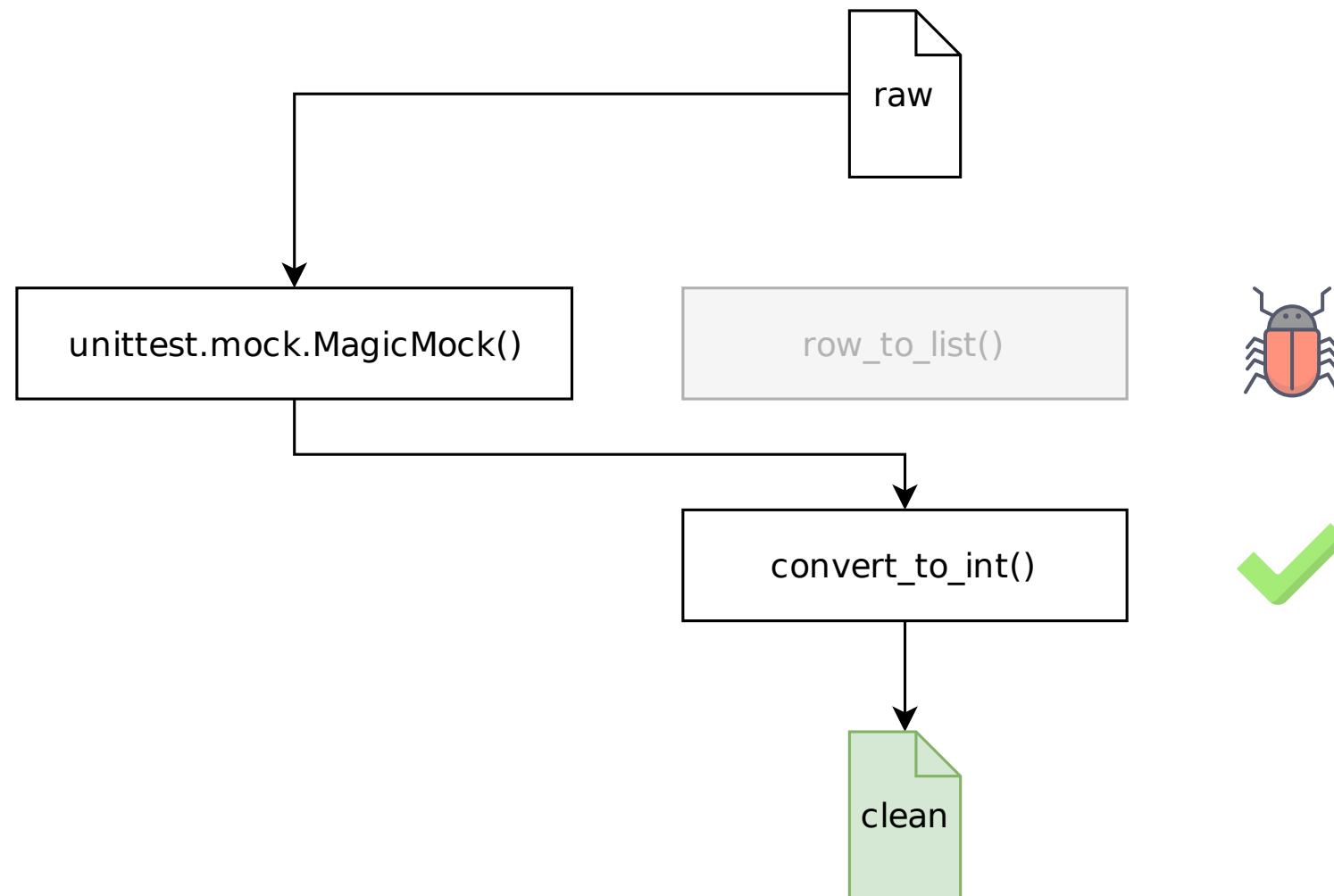
Packages for mocking in `pytest`

- `pytest-mock` : Install using `pip install pytest-mock` .
- `unittest.mock` : Python standard library package.

MagicMock() and mocker.patch()



MagicMock() and mocker.patch()



```
def test_on_raw_data(raw_and_clean_data_file,
                     mocker,
                     ):
    raw_path, clean_path = raw_and_clean_data_file
    row_to_list_mock = mocker.patch(...)
```

MagicMock() and mocker.patch()

- Theoretical structure of `mocker.patch()`

```
mocker.patch("<dependency name with module name>")
```

```
def test_on_raw_data(raw_and_clean_data_file,
                     mocker,
                     ):
    raw_path, clean_path = raw_and_clean_data_file
    row_to_list_mock = mocker.patch(...)
```


MagicMock() and mocker.patch()

- Theoretical structure of `mocker.patch()`

```
mocker.patch("data.preprocessing_helpers.row_to_list")
```

```
unittest.mock.MagicMock()
```

```
def test_on_raw_data(raw_and_clean_data_file,
                     mocker,
                     ):
    raw_path, clean_path = raw_and_clean_data_file
    row_to_list_mock = mocker.patch(
        "data.preprocessing_helpers.row_to_list"
    )
```

Making the MagicMock() bug-free

- Raw data

```
1,801      201,411
1,767565,112
2,002      333,209
1990       782,911
1,285      389129
```

```
def row_to_list_bug_free(row):
    return_values = {
        "1,801\t201,411\n": ["1,801", "201,411"],
        "1,767565,112\n": None,
        "2,002\t333,209\n": ["2,002", "333,209"],
        "1990\t782,911\n": ["1990", "782,911"],
        "1,285\t389129\n": ["1,285", "389129"],
    }
    return return_values[row]
```

```
def test_on_raw_data(raw_and_clean_data_file,
                     mocker,
                     ):
    raw_path, clean_path = raw_and_clean_data_file
    row_to_list_mock = mocker.patch(
        "data.preprocessing_helpers.row_to_list"
    )
    row_to_list_mock.side_effect = row_to_list_bug_free
```

Side effect

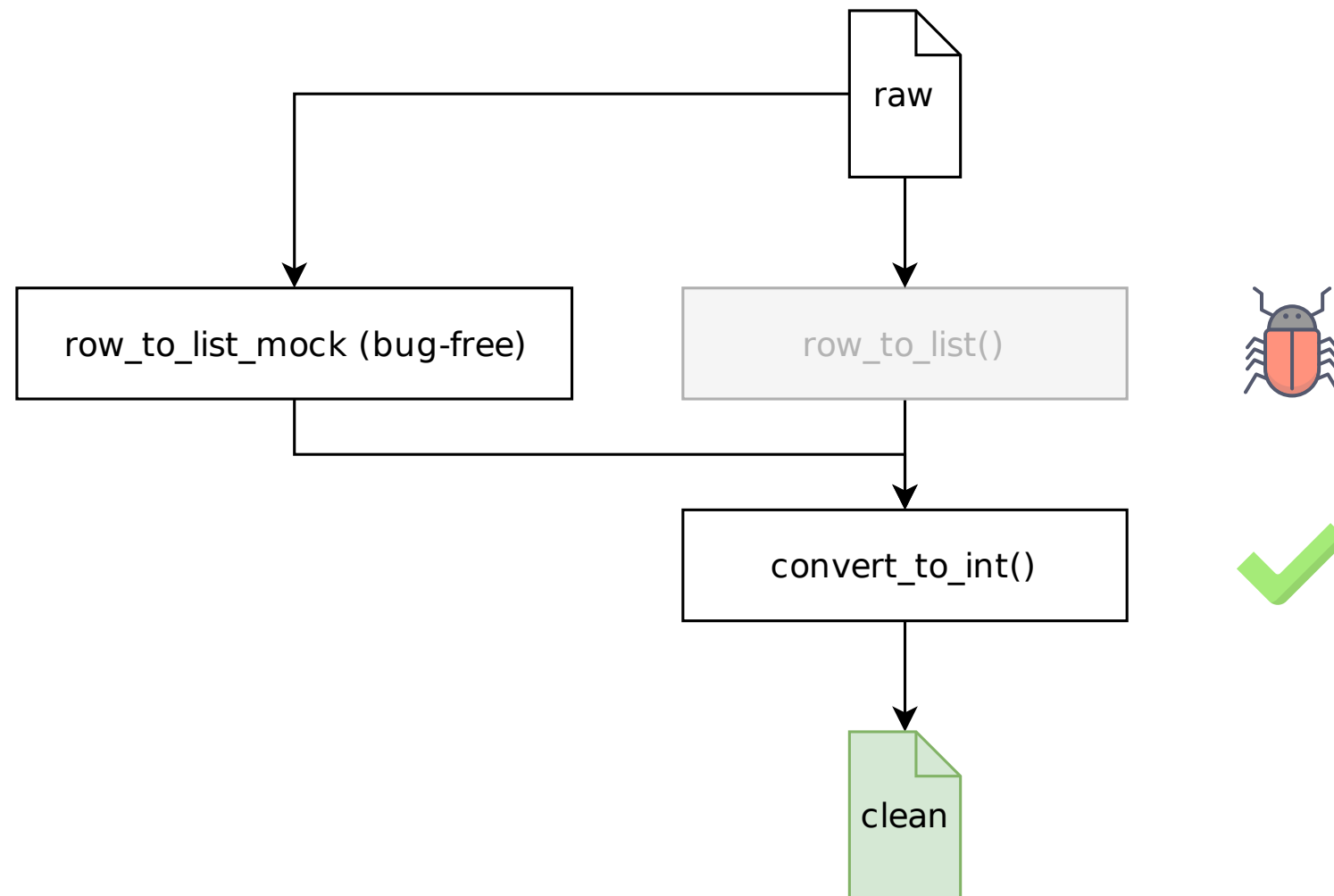
- Raw data

```
1,801    201,411
1,767565,112
2,002    333,209
1990     782,911
1,285    389129
```

```
def row_to_list_bug_free():
    return_values = {
        "1,801\t201,411\n": ["1,801", "201,411"],
        "1,767565,112\n": None,
        "2,002\t333,209\n": ["2,002", "333,209"],
        "1990\t782,911\n": ["1990", "782,911"],
        "1,285\t389129\n": ["1,285", "389129"],
    }
    return return_values[row]
```

```
def test_on_raw_data(raw_and_clean_data_file,
                     mocker,
                     ):
    raw_path, clean_path = raw_and_clean_data_file
    row_to_list_mock = mocker.patch(
        "data.preprocessing_helpers.row_to_list",
        side_effect = row_to_list_bug_free
    )
```

Bug free replacement of dependency



```
def test_on_raw_data(raw_and_clean_data_file,
                     mocker,
                     ):
    raw_path, clean_path = raw_and_clean_data_file
    row_to_list_mock = mocker.patch(
        "data.preprocessing_helpers.row_to_list",
        side_effect = row_to_list_bug_free
    )
    preprocess(raw_path, clean_path)
```

Checking the arguments

- `call_args_list` attribute returns a list of arguments that the mock was called with

```
row_to_list_mock.call_args_list
```

```
[call("1,801\t201,411\n"),  
 call("1,767565,112\n"),  
 call("2,002\t333,209\n"),  
 call("1990\t782,911\n"),  
 call("1,285\t389129\n")  
]
```

```
def test_on_raw_data(raw_and_clean_data_file,  
                     mocker,  
                     ):  
    raw_path, clean_path = raw_and_clean_data_file  
    row_to_list_mock = mocker.patch(  
        "data.preprocessing_helpers.row_to_list",  
        side_effect = row_to_list_bug_free  
    )  
    preprocess(raw_path, clean_path)
```

Checking the arguments

- `call_args_list` attribute returns a list of arguments that the mock was called with

```
row_to_list_mock.call_args_list
```

```
[call("1,801\t201,411\n"),  
 call("1,767565,112\n"),  
 call("2,002\t333,209\n"),  
 call("1990\t782,911\n"),  
 call("1,285\t389129\n")  
]
```

```
from unittest.mock import call  
  
def test_on_raw_data(raw_and_clean_data_file,  
                    mocker,  
                    ):  
    raw_path, clean_path = raw_and_clean_data_file  
    row_to_list_mock = mocker.patch(  
        "data.preprocessing_helpers.row_to_list",  
        side_effect = row_to_list_bug_free  
    )  
    preprocess(raw_path, clean_path)  
    assert row_to_list_mock.call_args_list == [  
        call("1,801\t201,411\n"),  
        call("1,767565,112\n"),  
        call("2,002\t333,209\n"), call("1990\t782,911\n"),  
        call("1,285\t389129\n")  
    ]
```

Dependency buggy, function bug-free, test still passes!

```
pytest -k "TestRowToList"
```

```
===== test session starts =====
collected 21 items / 14 deselected / 7 selected

data/test_preprocessing_helpers.py .....FF [100%]

===== FAILURES =====
----- TestRowToList.test_on_normal_argument_1 -----

...
----- TestRowToList.test_on_normal_argument_2 -----

...
===== 2 failed, 5 passed, 14 deselected in 0.70 seconds =====
```

Dependency buggy, function bug-free, test still passes!

```
pytest -k "TestPreprocess"
```

```
===== test session starts =====  
collected 21 items / 20 deselected / 1 selected  
  
data/test_preprocessing_helpers.py . [100%]  
  
===== 1 passed, 20 deselected in 0.63 seconds =====
```


Let's practice mocking!

UNIT TESTING FOR DATA SCIENCE IN PYTHON

Testing models

UNIT TESTING FOR DATA SCIENCE IN PYTHON



Dibya Chakravorty
Test Automation Engineer

Functions we have tested so far

- `preprocess()`
- `get_data_as_numpy_array()`
- `split_into_training_and_testing_sets()`

Raw data to clean data

```
from data.preprocessing_helpers import preprocess
from features.as_numpy import get_data_as_numpy_array
from models.train import (
    split_into_training_and_testing_sets
)

preprocess("data/raw/housing_data.txt",
           "data/clean/clean_housing_data.txt")
```

```
data
|-- raw
|    |-- housing_data.txt
|-- clean
|
src
tests
```

data/raw/housing_data.txt

```
2,081    314,942
1,059    186,606
      293,410    <-- row with missing area
1,148    206,186
...
```

Raw data to clean data

```
from data.preprocessing_helpers import preprocess
from features.as_numpy import get_data_as_numpy_array
from models.train import (
    split_into_training_and_testing_sets
)

preprocess("data/raw/housing_data.txt",
           "data/clean/clean_housing_data.txt")
```

```
data
|-- raw
|    |-- housing_data.txt
|-- clean
|    |-- clean_housing_data.txt
src
tests
```

data/clean/clean_housing_data.txt

```
2081    314942
1059    186606
1148    206186
...
```

Clean data to NumPy array

```
from data.preprocessing_helpers import preprocess
from features.as_numpy import get_data_as_numpy_array
from models.train import (
    split_into_training_and_testing_sets
)

preprocess("data/raw/housing_data.txt",
           "data/clean/clean_housing_data.txt"
)

data = get_data_as_numpy_array(
    "data/clean/clean_housing_data.txt", 2
)
```

```
get_data_as_numpy_array(
    "data/clean/clean_housing_data.txt", 2
)
```

```
array([[ 2081., 314942.],
       [ 1059., 186606.],
       [ 1148., 206186.]
       ...
       ]
)
```

Splitting into training and testing sets

```
from data.preprocessing_helpers import preprocess
from features.as_numpy import get_data_as_numpy_array
from models.train import (
    split_into_training_and_testing_sets
)

preprocess("data/raw/housing_data.txt",
           "data/clean/clean_housing_data.txt"
)

data = get_data_as_numpy_array(
    "data/clean/clean_housing_data.txt", 2
)

training_set, testing_set = (
    split_into_training_and_testing_sets(data)
)
```

```
split_into_training_and_testing_sets(data)
```

```
(array([[1148, 206186],      # Training set (3/4)
        [2081, 314942],
        ...
        ]
),
array([[1059, 186606]      # Testing set (1/4)
        ...
        ]
)
)
```

Functions are well tested - thanks to you!



The linear regression model

```
def train_model(training_set):
```

The linear regression model

```
from scipy.stats import linregress

def train_model(training_set):
    slope, intercept, _, _, _ = linregress(training_set[:, 0], training_set[:, 1])
    return slope, intercept
```

Return values difficult to compute manually



Return values difficult to compute manually

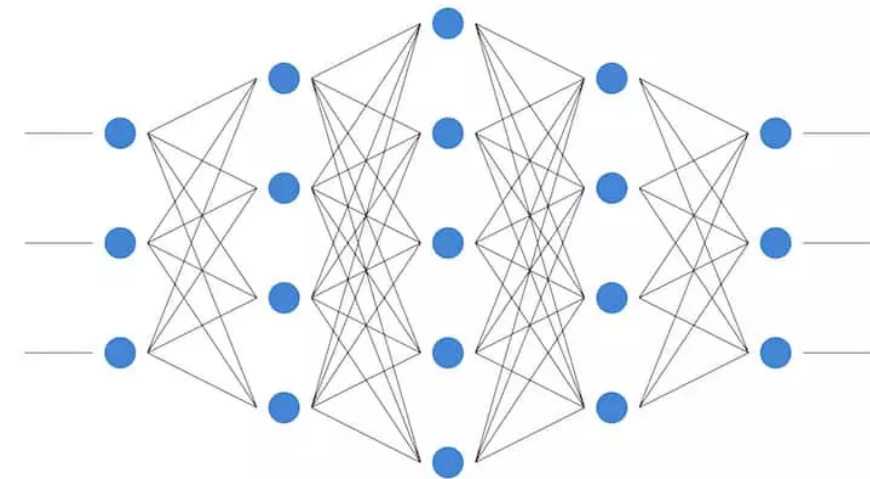
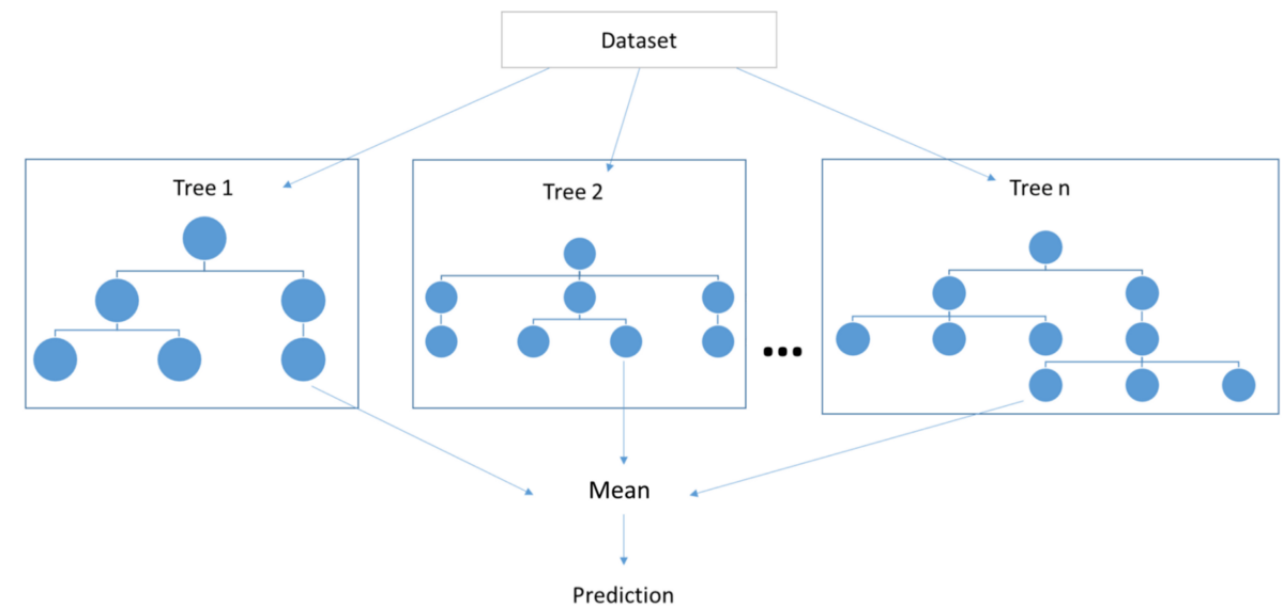
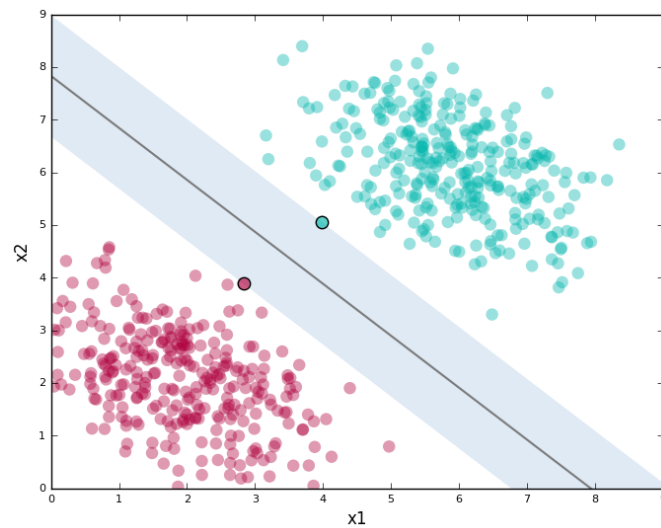


Return values difficult to compute manually

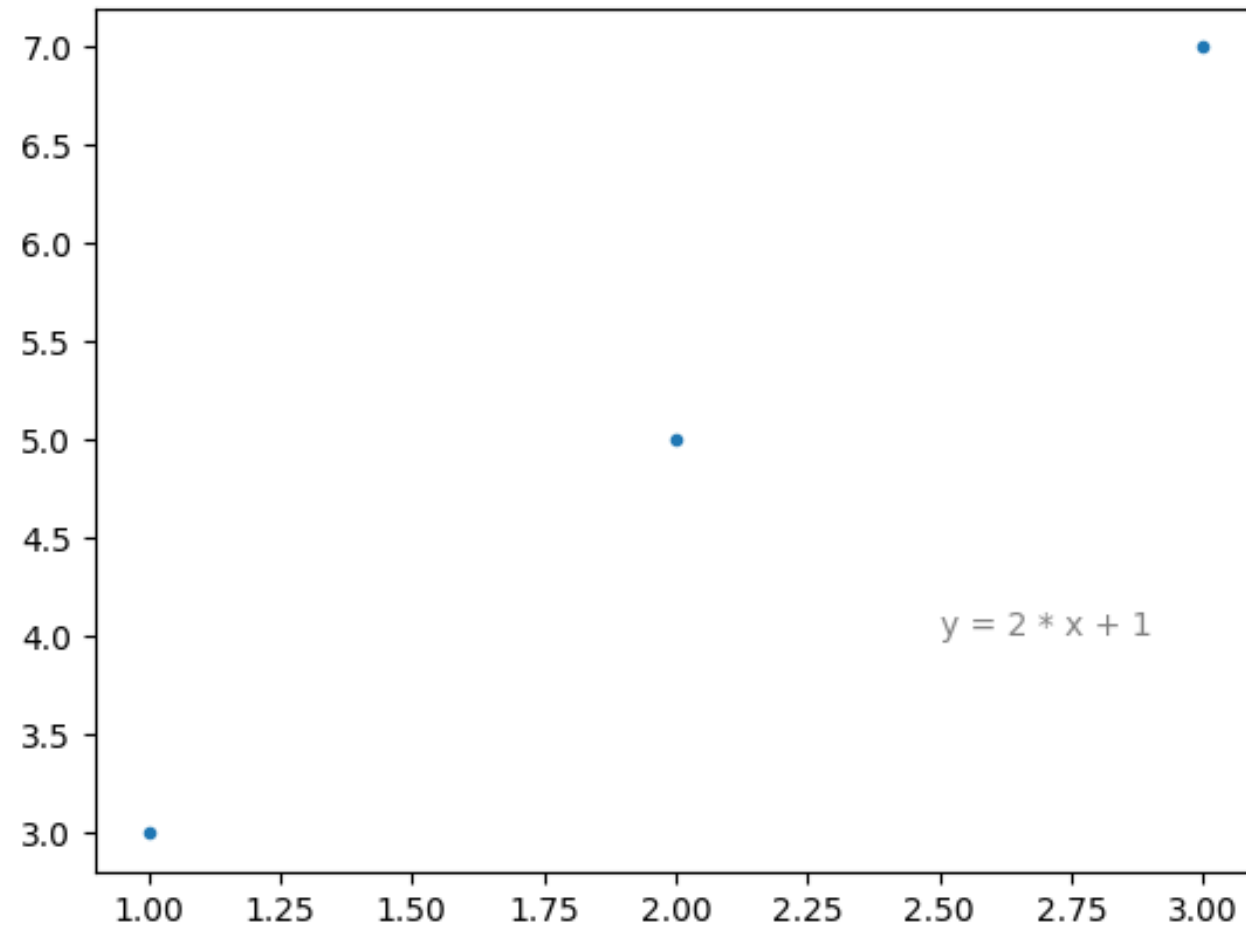


- Cannot test `train_model()` without knowing expected return values.

True for all data science models



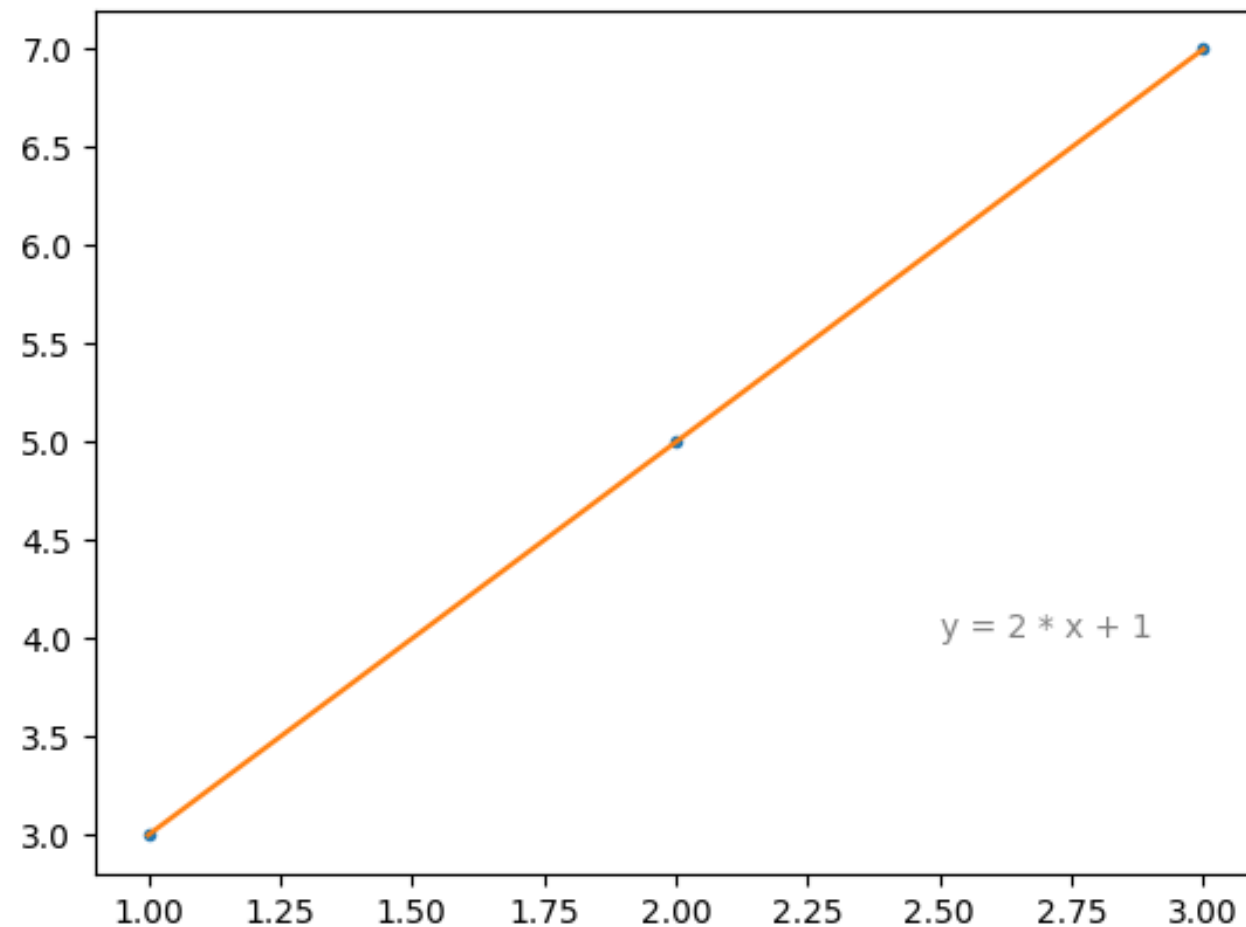
Trick 1: Use dataset where return value is known



```
import pytest
import numpy as np
from models.train import train_model

def test_on_linear_data():
    test_argument = np.array([[1.0, 3.0],
                              [2.0, 5.0],
                              [3.0, 7.0]
                              ]
                              )
```

Trick 1: Use dataset where return value is known



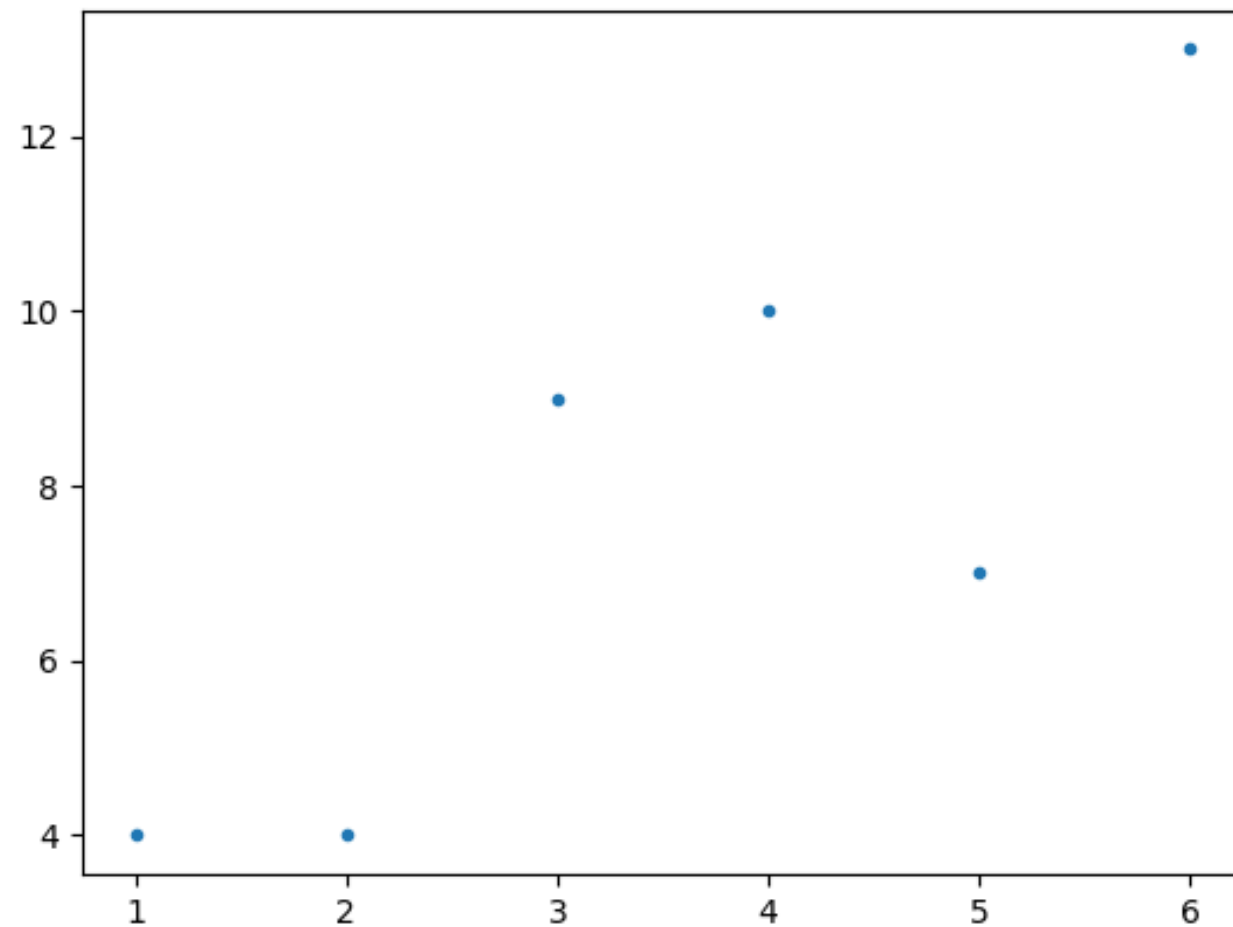
```
import pytest
import numpy as np
from models.train import train_model

def test_on_linear_data():
    test_argument = np.array([[1.0, 3.0],
                              [2.0, 5.0],
                              [3.0, 7.0]
                              ])

    expected_slope = 2.0
    expected_intercept = 1.0

    slope, intercept = train_model(test_argument)
    assert slope == pytest.approx(expected_slope)
    assert intercept == pytest.approx(
        expected_intercept
    )
```

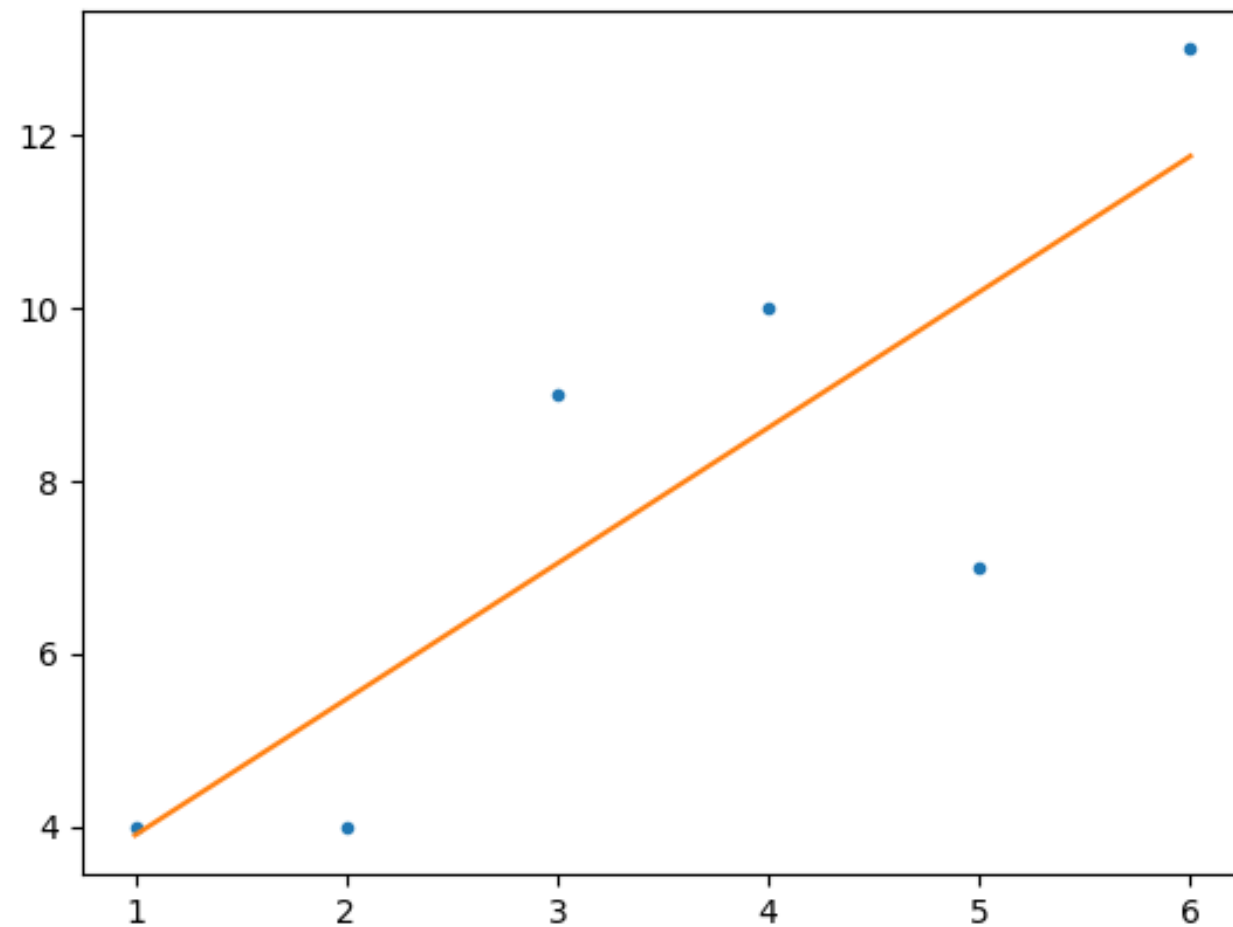

Trick 2: Use inequalities



```
import numpy as np
from models.train import train_model

def test_on_positively_correlated_data():
    test_argument = np.array([[1.0, 4.0], [2.0, 4.0],
                               [3.0, 9.0], [4.0, 10.0],
                               [5.0, 7.0], [6.0, 13.0],
                               ])
    )
```

Trick 2: Use inequalities



```
import numpy as np
from models.train import train_model

def test_on_positively_correlated_data():
    test_argument = np.array([[1.0, 4.0], [2.0, 4.0],
                              [3.0, 9.0], [4.0, 10.0],
                              [5.0, 7.0], [6.0, 13.0],
                              ])

    slope, intercept = train_model(test_argument)
    assert slope > 0
```

Recommendations

- Do not leave models untested just because they are complex.
- Perform as many sanity checks as possible.

Using the model

```
from data.preprocessing_helpers import preprocess
from features.as_numpy import get_data_as_numpy_array
from models.train import (
    split_into_training_and_testing_sets, train_model
)

preprocess("data/raw/housing_data.txt",
           "data/clean/clean_housing_data.txt"
)

data = get_data_as_numpy_array(
    "data/clean/clean_housing_data.txt", 2
)

training_set, testing_set = (
    split_into_training_and_testing_sets(data)
)

slope, intercept = train_model(training_set)
```

```
train_model(training_set)
```

```
151.78430060614986 17140.77537937442
```

Testing model performance

```
def model_test(testing_set, slope, intercept):  
    """Return  $r^2$  of fit"""
```

- Returns a quantity r^2 .
- Indicates how well the model performs on unseen data.
- Usually, $0 \leq r^2 \leq 1$.
- $r^2 = 1$ indicates perfect fit.
- $r^2 = 0$ indicates no fit.
- Complicated to compute r^2 manually.

Let's practice writing sanity tests!

UNIT TESTING FOR DATA SCIENCE IN PYTHON

Testing plots

UNIT TESTING FOR DATA SCIENCE IN PYTHON



Dibya Chakravorty
Test Automation Engineer

Pizza without cheese!



This lesson: testing matplotlib visualizations



The plotting function

```
data/  
src/  
|-- data/  
|-- features/  
|-- models/  
|-- visualization  
|   |-- __init__.py  
tests/
```

The plotting function

- `plots.py`

```
def get_plot_for_best_fit_line(slope,
                               intercept,
                               x_array,
                               y_array,
                               title
                               ):

    """
    slope: slope of best fit line
    intercept: intercept of best fit line
    """
```

```
data/
src/
|-- data/
|-- features/
|-- models/
|-- visualization
|   |-- __init__.py
|   |-- plots.py
tests/
```

The plotting function

- `plots.py`

```
def get_plot_for_best_fit_line(slope,
                              intercept,
                              x_array,
                              y_array,
                              title
                              ):

    """
    slope: slope of best fit line
    intercept: intercept of best fit line
    x_array: array containing housing areas
    y_array: array containing housing prices
    """
```

```
data/
src/
|-- data/
|-- features/
|-- models/
|-- visualization
|   |-- __init__.py
|   |-- plots.py
tests/
```

The plotting function

- `plots.py`

```
def get_plot_for_best_fit_line(slope,
                              intercept,
                              x_array,
                              y_array,
                              title
                              ):

    """
    slope: slope of best fit line
    intercept: intercept of best fit line
    x_array: array containing housing areas
    y_array: array containing housing prices
    title: title of the plot
    """
```

```
data/
src/
|-- data/
|-- features/
|-- models/
|-- visualization
|   |-- __init__.py
|   |-- plots.py
tests/
```

The plotting function

- `plots.py`

```
def get_plot_for_best_fit_line(slope,
                              intercept,
                              x_array,
                              y_array,
                              title
                              ):

    """

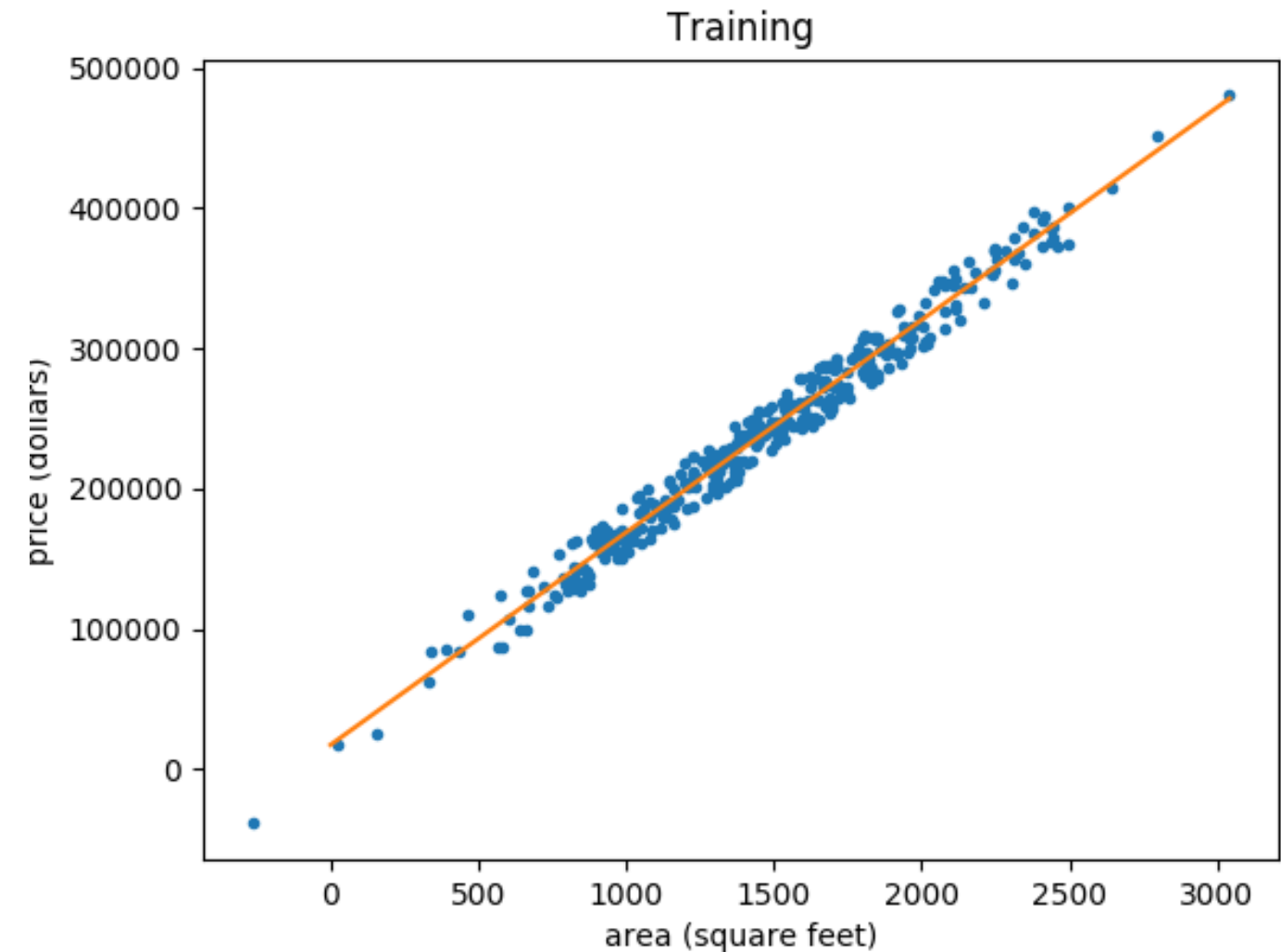
    slope: slope of best fit line
    intercept: intercept of best fit line
    x_array: array containing housing areas
    y_array: array containing housing prices
    title: title of the plot

    Returns: matplotlib.figure.Figure()
    """
```

```
data/
src/
|-- data/
|-- features/
|-- models/
|-- visualization
|   |-- __init__.py
|   |-- plots.py
tests/
```

Training plot

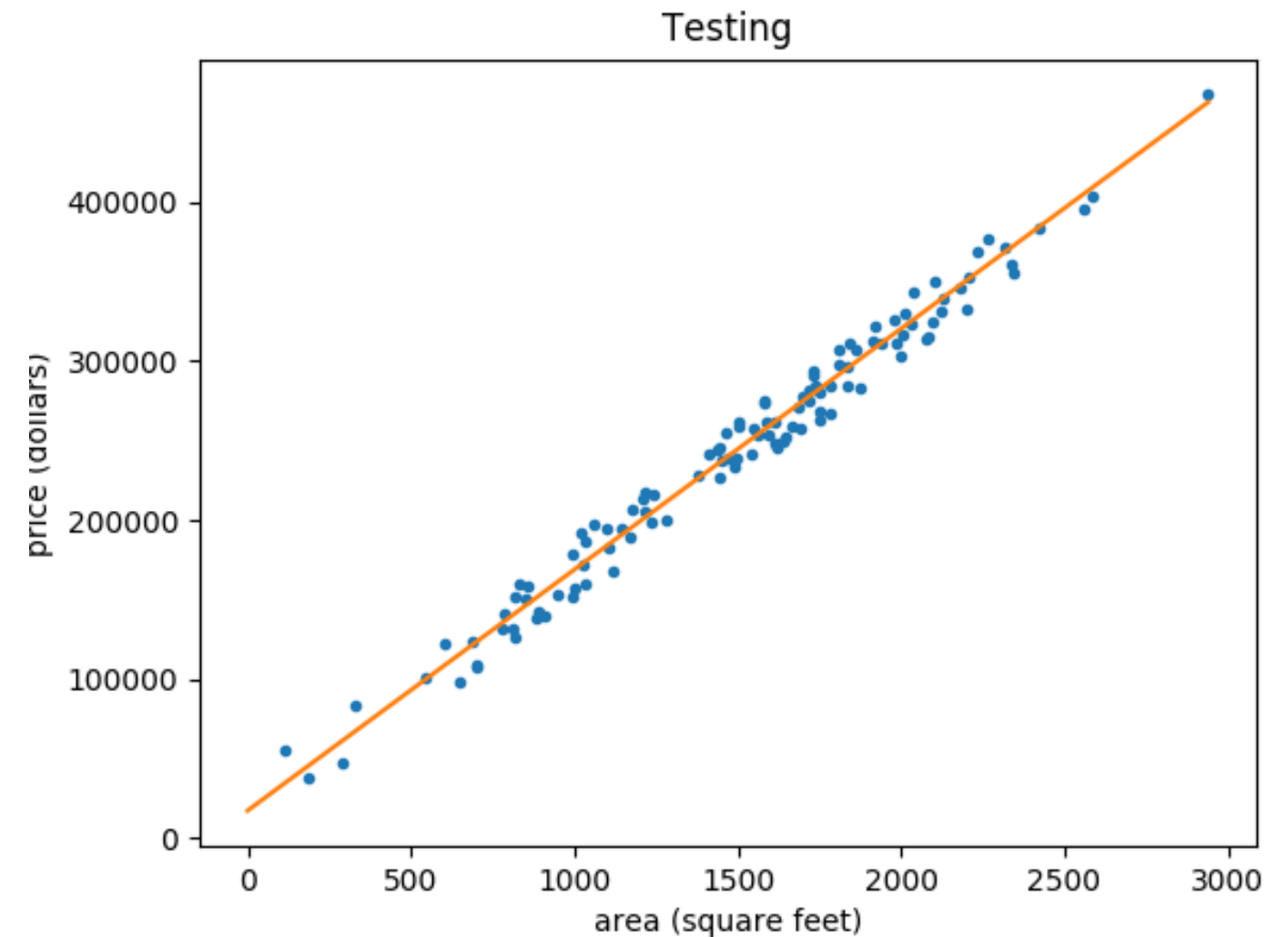
```
...  
from visualization import get_plot_for_best_fit_  
  
preprocess(...)  
data = get_data_as_numpy_array(...)  
training_set, testing_set = (  
    split_into_training_and_testing_sets(data)  
)  
slope, intercept = train_model(training_set)  
get_plot_for_best_fit_line(slope, intercept,  
    training_set[:, 0], training_set[:, 1],  
    "Training"  
)
```



Testing plot

```
...
from visualization import get_plot_for_best_fit_line

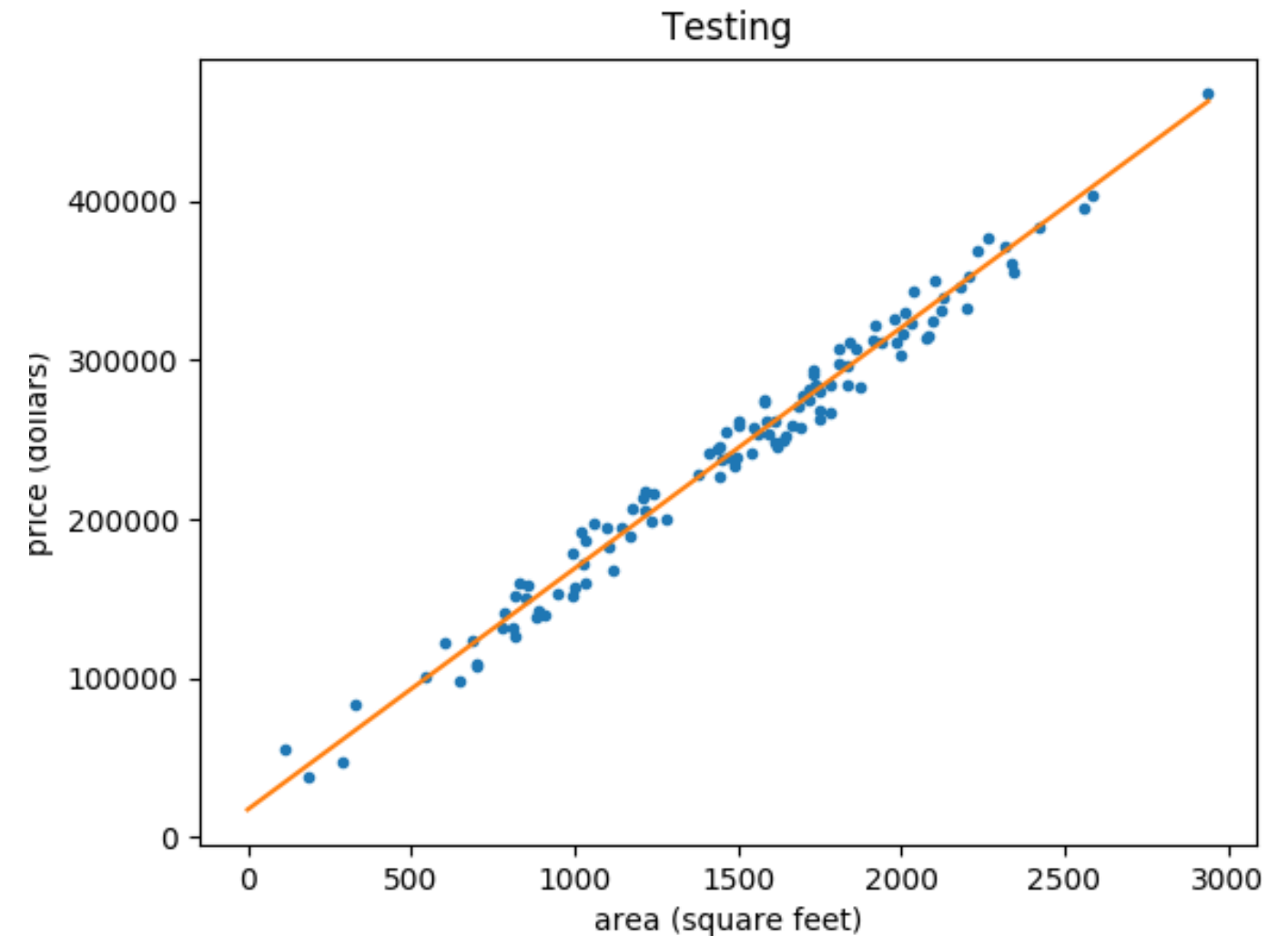
preprocess(...)
data = get_data_as_numpy_array(...)
training_set, testing_set = (
    split_into_training_and_testing_sets(data)
)
slope, intercept = train_model(training_set)
get_plot_for_best_fit_line(slope, intercept,
    training_set[:, 0], training_set[:, 1],
    "Training"
)
get_plot_for_best_fit_line(slope, intercept,
    testing_set[:, 0], testing_set[:, 1], "Testing"
)
```




Don't test properties individually

```
matplotlib.figure.Figure()
```

- Axes
 - configuration
 - style
- Data
 - style
- Annotations
 - style
- ...



Testing strategy for plots



Testing strategy for plots

One-time baseline
generation

Testing

One-time baseline generation

One-time baseline
generation

Decide on test
arguments

Testing

One-time baseline generation

One-time baseline
generation

Decide on test
arguments



Call plotting
function on test
arguments

Testing

One-time baseline generation

One-time baseline
generation

Decide on test
arguments

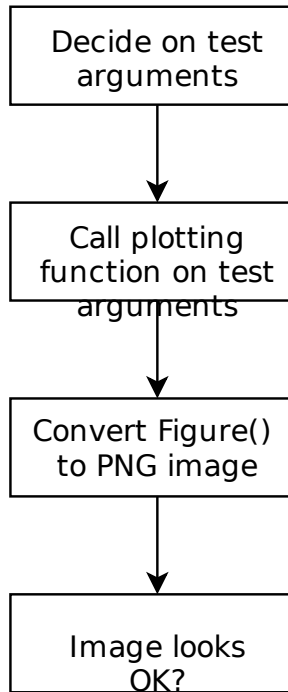
Call plotting
function on test
arguments

Convert Figure()
to PNG image

Testing

One-time baseline generation

One-time baseline
generation



Testing

One-time baseline generation

One-time baseline
generation

Decide on test
arguments

Call plotting
function on test
arguments

Convert Figure()
to PNG image

Image looks
OK?

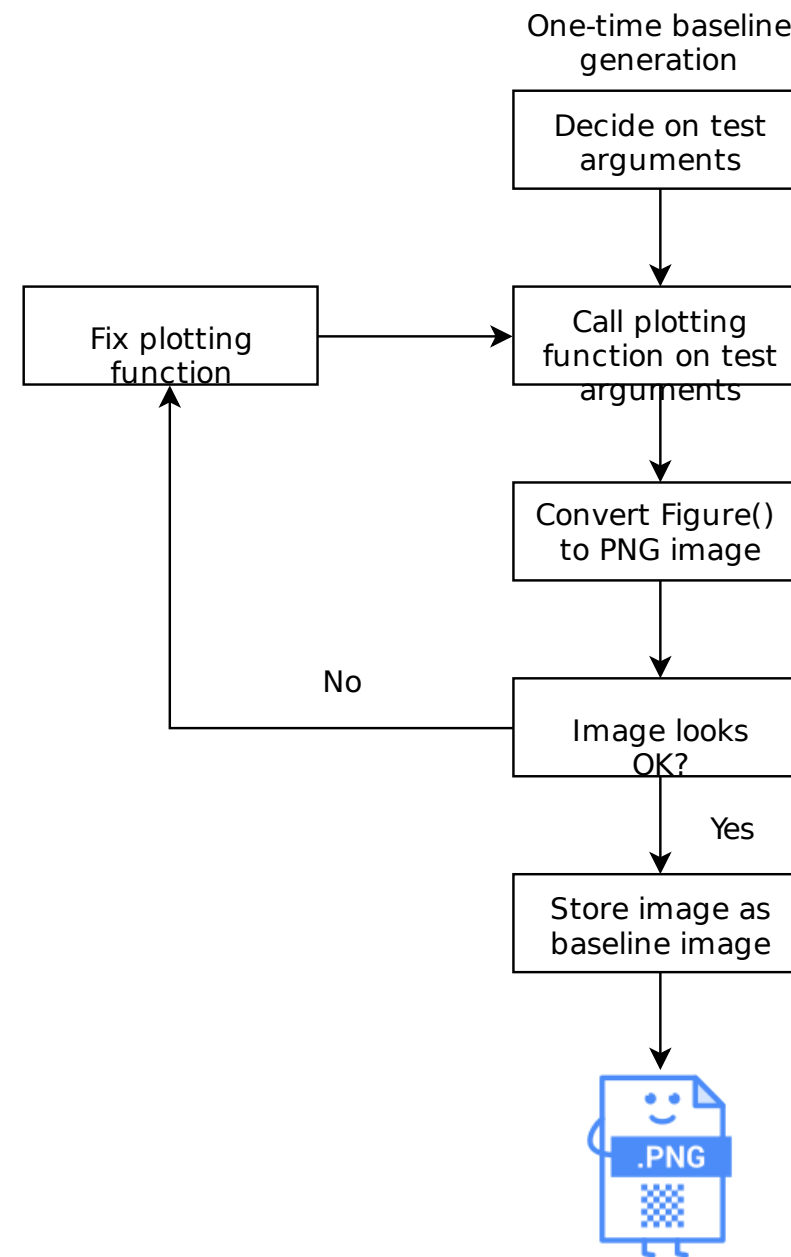
Yes

Store image as
baseline image



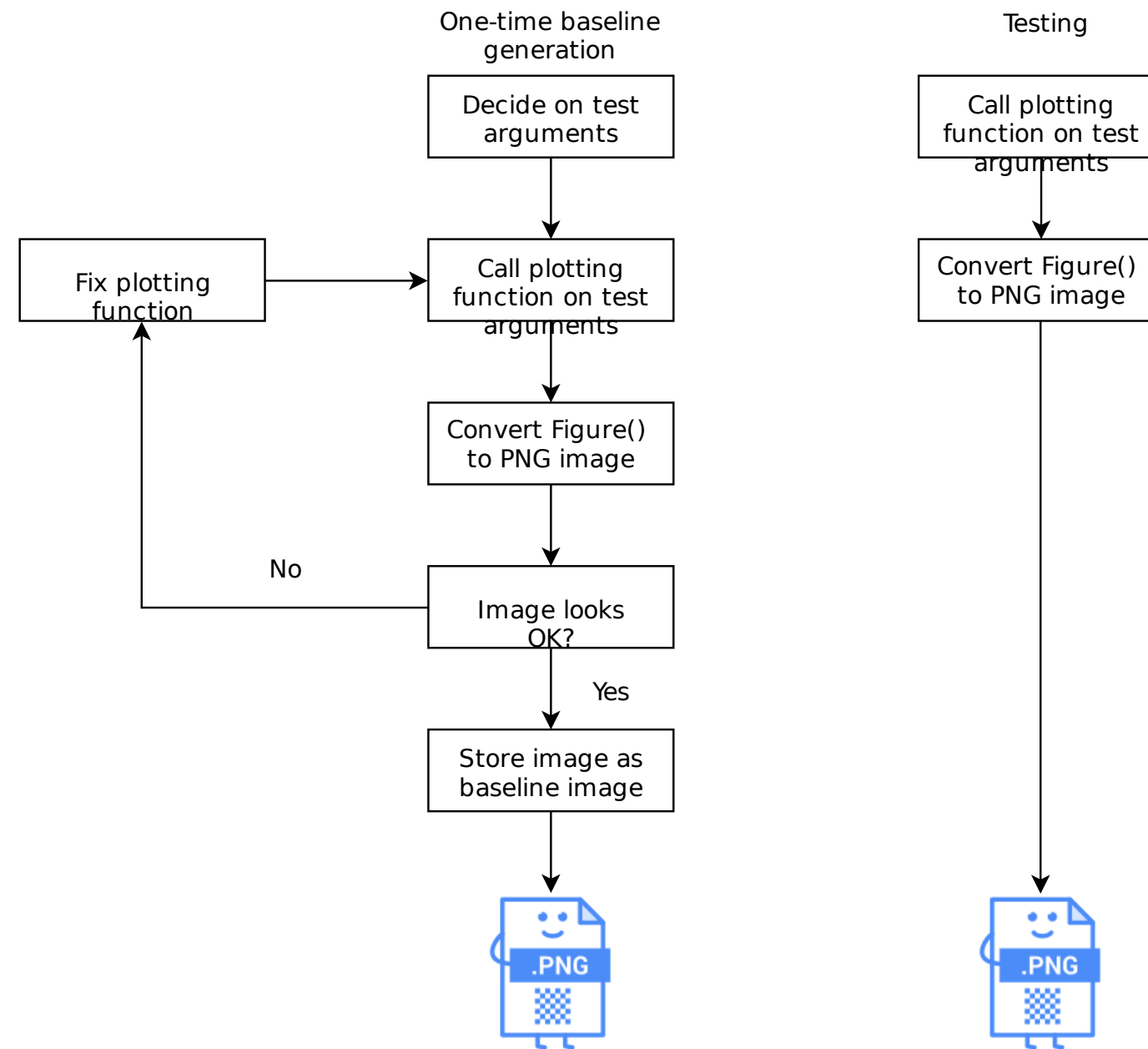
Testing

One-time baseline generation

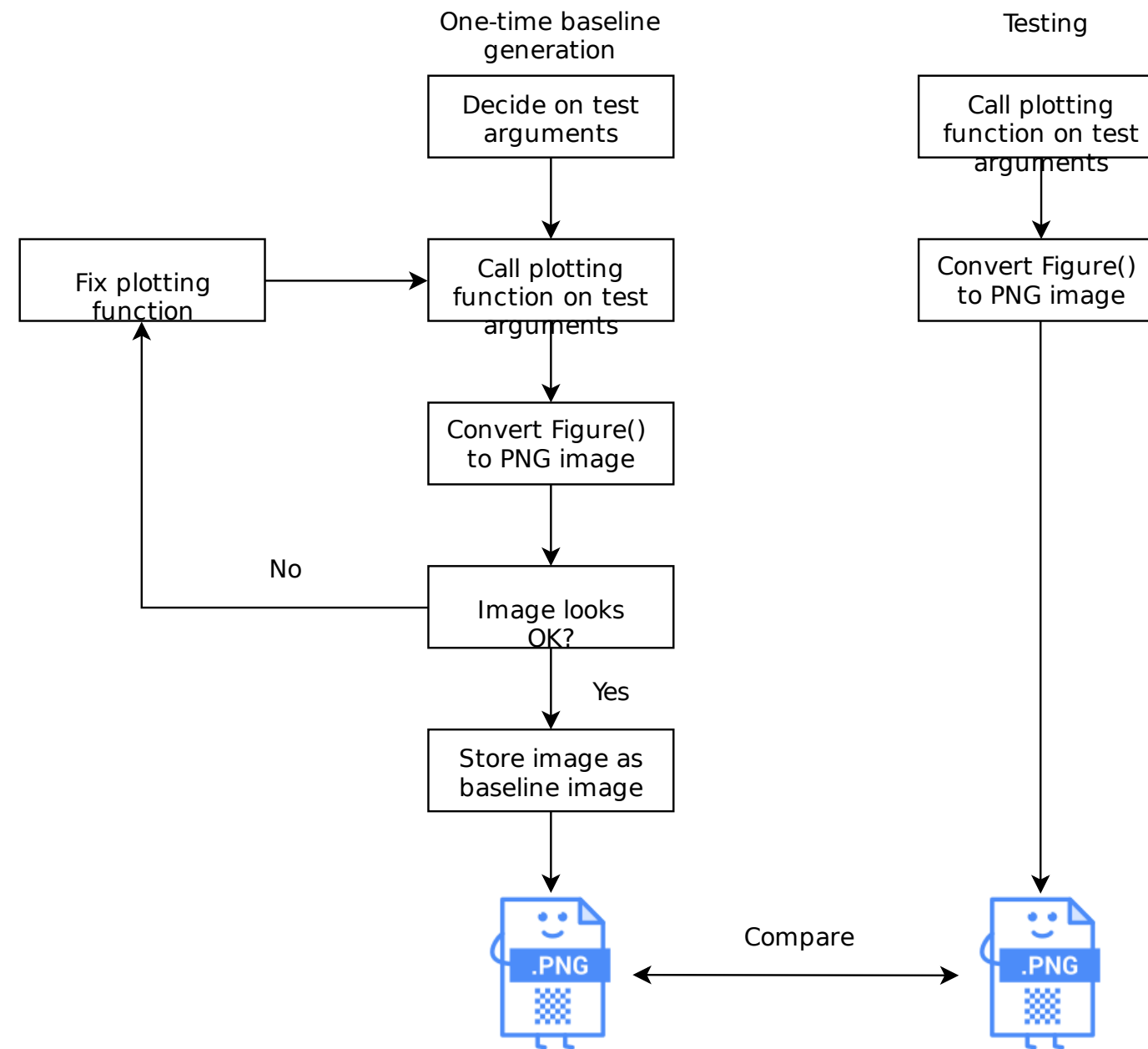


Testing

Testing



Testing



pytest-mpl

- Knows how to ignore OS related differences.
- Makes it easy to generate baseline images.

```
pip install pytest-mpl
```

An example test

```
import pytest
import numpy as np
from visualization import get_plot_for_best_fit_line

def test_plot_for_linear_data():
    slope = 2.0
    intercept = 1.0
    x_array = np.array([1.0, 2.0, 3.0])    # Linear data set
    y_array = np.array([3.0, 5.0, 7.0])
    title = "Test plot for linear data"
    return get_plot_for_best_fit_line(slope, intercept, x_array, y_array, title)
```

An example test

```
import pytest
import numpy as np
from visualization import get_plot_for_best_fit_line

@pytest.mark.mpl_image_compare      # Under the hood baseline generation and comparison
def test_plot_for_linear_data():
    slope = 2.0
    intercept = 1.0
    x_array = np.array([1.0, 2.0, 3.0])      # Linear data set
    y_array = np.array([3.0, 5.0, 7.0])
    title = "Test plot for linear data"
    return get_plot_for_best_fit_line(slope, intercept, x_array, y_array, title)
```

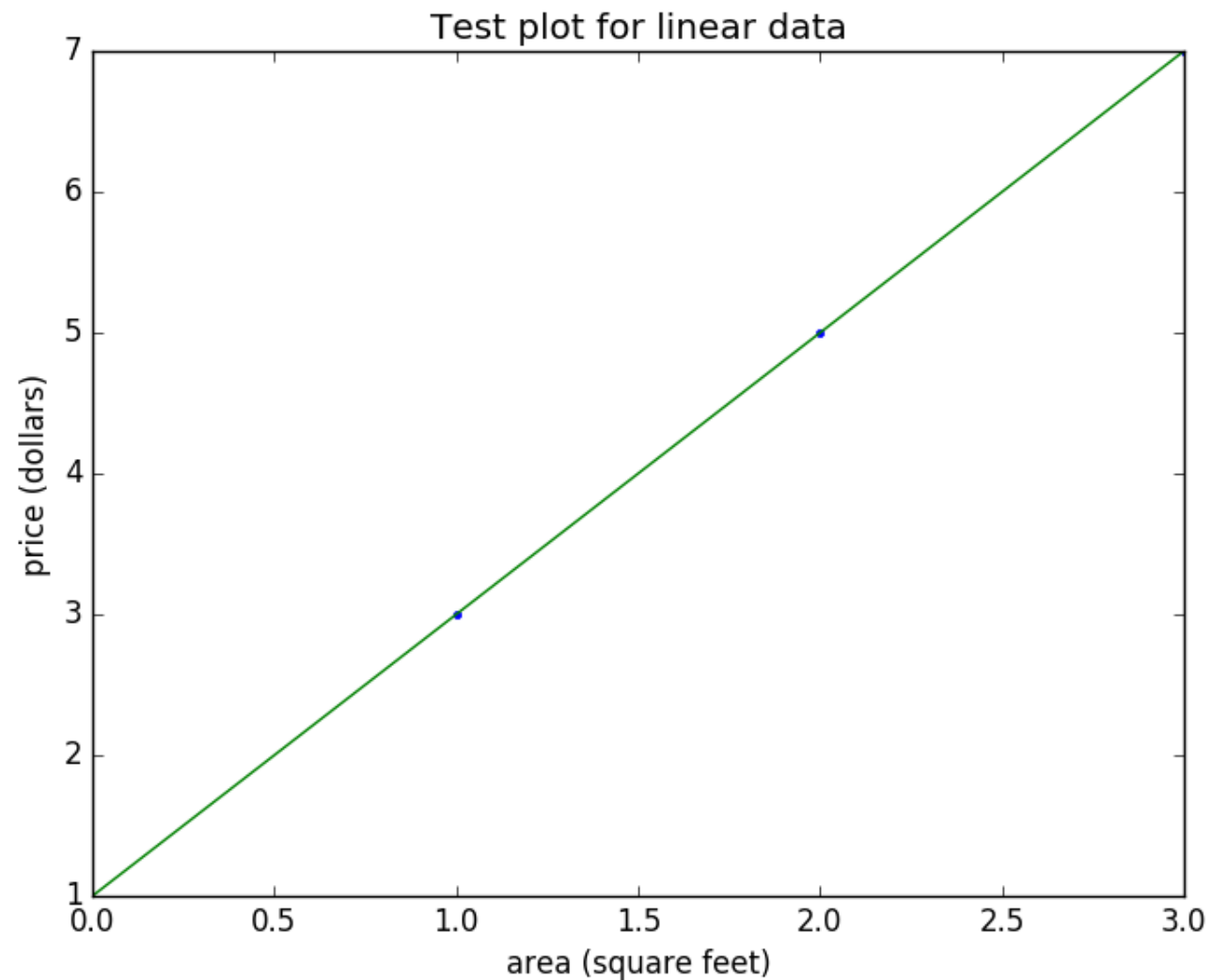
Generating the baseline image

Generate baseline image

```
!pytest -k "test_plot_for_linear_data"  
        --mpl-generate-path  
        visualization/baseline
```

```
data/  
src/  
tests/  
|-- data/  
|-- features/  
|-- models/  
|-- visualization  
    |-- __init__.py  
    |-- test_plots.py    # Test module  
    |-- baseline        # Contains baselines
```

Verify the baseline image



```
data/  
src/  
tests/  
|-- data/  
|-- features/  
|-- models/  
|-- visualization  
    |-- __init__.py  
    |-- test_plots.py      # Test module  
    |-- baseline          # Contains baselines  
        |-- test_plot_for_linear_data.png
```


Run the test

```
!pytest -k "test_plot_for_linear_data" --mpl
```

```
===== test session starts =====  
...  
collected 24 items / 23 deselected / 1 selected  
  
visualization/test_plots.py .           [100%]  
  
===== 1 passed, 23 deselected in 0.68 seconds =====
```

Reading failure reports

```
!pytest -k "test_plot_for_linear_data" --mpl
```

```
===== FAILURES =====
_____ TestGetPlotForBestFitLine.test_plot_for_linear_data _____
Error: Image files did not match.
  RMS Value: 11.191347848524174
  Expected:
    /tmp/tmp1cbtsb10/baseline-test_plot_for_linear_data.png
  Actual:
    /tmp/tmp1cbtsb10/test_plot_for_linear_data.png
  Difference:
    /tmp/tmp1cbtsb10/test_plot_for_linear_data-failed-diff.png
  Tolerance:
    2
===== 1 failed, 36 deselected in 1.13 seconds =====
```

Yummy!



Let's test plots!

UNIT TESTING FOR DATA SCIENCE IN PYTHON

Congratulations

UNIT TESTING FOR DATA SCIENCE IN PYTHON



Dibya Chakravorty
Test Automation Engineer



You've written so many tests

1

You've written so many tests

5

You've written so many tests

10

You've written so many tests


25

You learned a lot

- Testing saves time and effort.
- `pytest`
 - Testing return values and exceptions.
 - Running tests and reading the test result report.
- Best practices
 - Well tested function using normal, special and bad arguments.
 - TDD, where tests get written before implementation.
 - Test organization and management.
- Advanced skills
 - Setup and teardown with fixtures, mocking.
 - Sanity tests for data science models.
 - Plot testing.

Code for this course

<https://github.com/gutfeeling/univariate-linear-regression>



Icon sources

Icons made by the following authors from flaticon.com.

- Freepik
- Smashicons
- Vectors Market
- Kiranshastry
- Dimitry Miroljubov
- Creaticca Creative Agency
- Gregor Cresnar

Image sources

1. <https://chibird.com/post/20998191414/i-make-a-lot-of-procrastination-drawings-theyre>
2. <http://www.dekoleidenschaft.de/ratgeber/10-tipps-fuer-mehr-ordnung-im-kleiderschrank/>
3. <http://me-monaco.me/paper-storage-box-with-lid/>
4. <https://towardsdatascience.com/random-forests-and-decision-trees-from-scratch-in-python-3e4fa5ae4249>
5. <https://towardsdatascience.com/demystifying-support-vector-machines-8453b39f7368>
6. <https://www.bbc.co.uk/bbcthree/article/b290ff0e-1d75-43b1-8ff1-a9ac80d4d842>

**I wish you all the
best!**

UNIT TESTING FOR DATA SCIENCE IN PYTHON