

Angry Bear

Variant: [No Variations]

24/05/2020
V1I1

RELEASED 24-MAY-2020

Page	Index	Page	Index	Page	Index	Page	Index
1	COVER PAGE	11	21	31
2	BLOCK DIAGRAM	12	22	32
3	MAIN SCHEMATIC	13	23	33
4	REVISION HISTORY	14	24	34
5	15	25	35
6	16	26	36
7	17	27	37
8	18	28	38
9	19	29	39
10	20	30	40

DESIGN CONSIDERATIONS

DESIGN NOTE:
Example text for informational
design notes.

DESIGN NOTE:
Example text for cautionary
design notes.

DESIGN NOTE:
Example text for debug notes.

DESIGN NOTE:
Example text for critical
design notes.

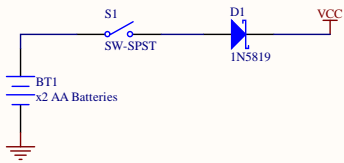
LAYOUT NOTE:
Example text for critical
layout guidelines.



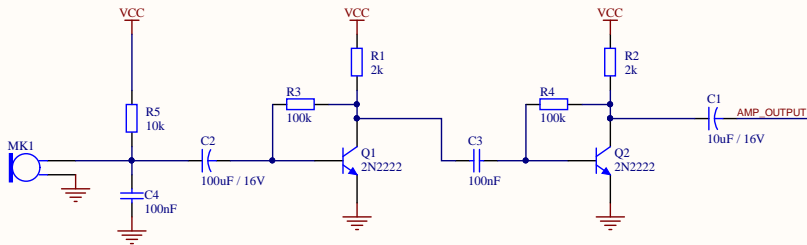
Company			
Title:	Angry Bear		Variant: [No Variations]
Page Contents:		[01] - COVER PAGE.SchDoc	
Size:	DWG NO		Revision: VIII
Date:	24/05/2020		Designed by Mark McKee
Sheet		1	of 5

Angry Bear

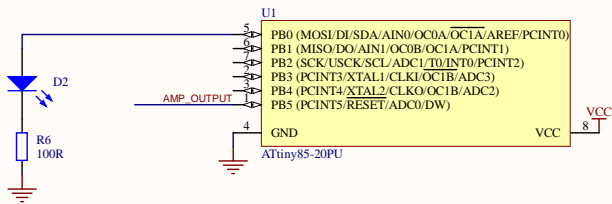
POWER



AMPLIFIER



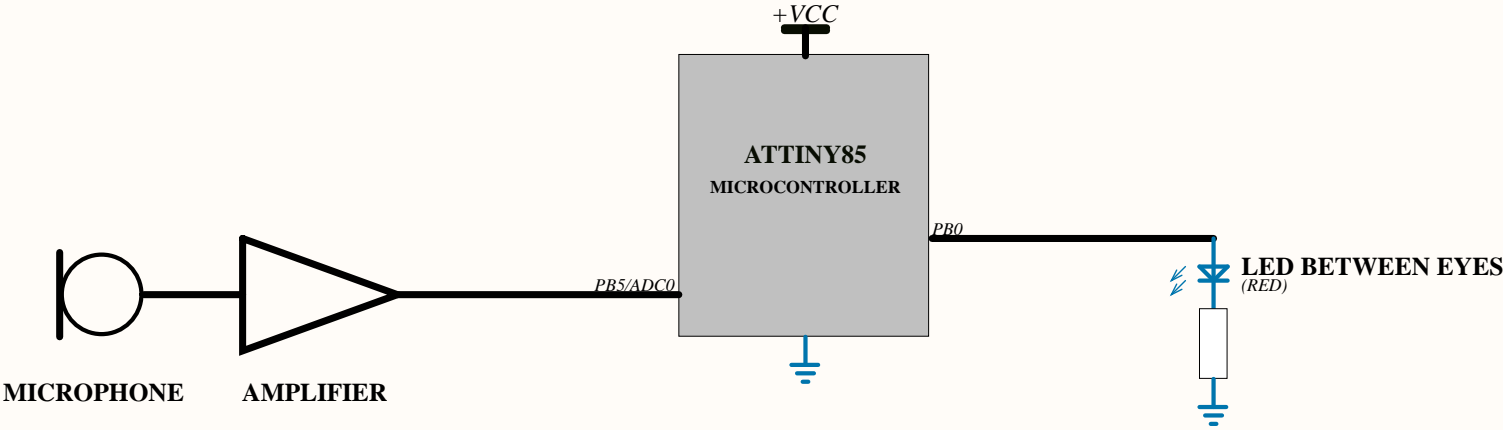
MICROCONTROLLER



Company			
Title: Angry Bear		Variant: [No Variations]	
Page Contents: [03] - MAIN SCHEMATIC.SchDoc			
Size:	DWG NO		Revision: VIII
Date: 24/05/2020	Designed by Mark McKee		Sheet 2 Checked by

Angry Bear

(Block Diagram)



Company			
Title:	Angry Bear		Variant: [No Variations]
Page Contents:	[02] - BLOCK DIAGRAM.SchDoc		
Size:	DWG NO		Revision: VIII
Date: 24/05/2020	Designed by Mark McKee	Sheet 2	Checked by

	1	2	3	4	5	6	7	8
A	REVISION HISTORY							
B								
C								
D								
	1	2	3	4	5	6	7	8

Company			
Title: Angry Bear		Variant: [No Variations]	
Page Contents: [04] - REVISION HISTORY.SchDoc		Checked by	
Size:	DWG NO		Revision: VIII
Date:	24/05/2020		Sheet 4 of 5